

Moving Picture, Audio and Data Coding by Artificial Intelligence www.mpai.community

MPAI Technical Specification

Multimodal Conversation MPAI-MMC

V2

WARNING

Use of the technologies described in this Technical Specification may infringe patents, copyrights or intellectual property rights of MPAI Members or non-members.

MPAI and its Members accept no responsibility whatsoever for damages or liability, direct or consequential, which may result from the use of this Technical Specification.

Readers are invited to review Annex 3 - Notices and Disclaimers.

© Copyright MPAI 2021-2023. All rights reserved.

Technical Specification Multimodal Conversation (MPAI-MMC) V2

1	Introd	uction (Informative)	5	
2				
3	1			
4		ences		
•		Iormative References		
		nformative References		
5		ases		
J		General		
		Conversation with Personal Status (CPS)		
	5.2.1	Scope of Conversation with Personal Status		
	5.2.2	Reference Architecture of Conversation with Personal Status		
	5.2.3	I/O Data of Conversation with Personal Status		
	5.2.4	Functions of AI Modules of Conversation with Personal Status		
	5.2.5	I/O Data of AI Modules of Conversation with Personal Status		
	5.2.6	JSON Metadata of Conversation with Personal Status		
		Conversation About a Scene (CAS)		
	5.3.1	Scope of Conversation About a Scene (CAS)		
	5.3.1	Reference Architecture of Conversation About a Scene		
	5.3.2	I/O Data of Conversation About a Scene		
	5.3.3 5.3.4	Functions of AI Modules of Conversation About a Scene		
	5.3.5	I/O Data of AI Modules of Conversation About a Scene		
	5.3.6	JSON Metadata of Conversation About a Scene		
		Virtual Secretary for Videoconference (VSV)		
	5.4.1	Scope of Virtual Secretary for Videoconference		
	5.4.2	Reference Architecture of Virtual Secretary for Videoconference		
	5.4.3	I/O Data of Virtual Secretary for Videoconference		
	5.4.4	Functions of AI Modules of Virtual Secretary for Videoconference		
	5.4.5	I/O Data of AI Modules of Virtual Secretary for Videoconference		
	5.4.6	JSON Metadata of Virtual Secretary for Videoconference		
	5.5 H	Iuman-Connected Autonomous Vehicle (CAV) Interaction (HCI)		
	5.5.1	Scope of Human-CAV Interaction Subsystem		
	5.5.2	Reference Architecture of Human-CAV Interaction Subsystem		
	5.5.3	I/O Data of Human-CAV Interaction		
	5.5.4	Functions of AI Modules of Human-CAV Interaction	. 22	
	5.5.5	I/O Data of AI Modules of Human-CAV Interaction	. 23	
	5.5.6	JSON Metadata of Human-CAV Interaction	. 24	
	5.6 C	Conversation with Emotion (CWE)		
	5.6.1	Scope of Conversation with Emotion		
	5.6.2	Reference Architecture of Conversation with Emotion	. 24	
	5.6.3	I/O Data of Conversation with Emotion	. 25	
	5.6.4	Functions of AI Modules of Conversation with Emotion	. 25	
	5.6.5	I/O Data of AI Modules of Conversation with Emotion	. 25	
	5.6.6	JSON Metadata of Conversation with Emotion	. 26	
	5.7 N	Iultimodal Question Answering (MQA)	. 26	
	5.7.1	Scope of Multimodal Question Answering		
	5.7.2	Reference Architecture of Multimodal Question Answering		

	5.7.3	I/O Data of Multimodal Question Answering	. 27
	5.7.4	Functions of AI Modules of Multimodal Question Answering	
	5.7.5	I/O Data of AI Modules of Multimodal Question Answering	
	5.7.6	JSON Metadata of Multimodal Question Answering	
	5.8 U	nidirectional Speech Translation (UST)	
	5.8.1	Scope of Unidirectional Speech Translation	
	5.8.2	Reference Architecture of Unidirectional Speech Translation	
	5.8.3	I/O Data of Unidirectional Speech Translation	
	5.8.4	Functions of AI Modules of Unidirectional Speech Translation	
	5.8.5	I/O Data of AI Modules of Unidirectional Speech Translation	. 30
	5.8.6	JSON Metadata of Unidirectional Speech Translation	
	5.9 B	idirectional Speech Translation (BST)	
	5.9.1	Scope of Bidirectional Speech Translation	
	5.9.2	Reference Architecture of Bidirectional Speech Translation	
	5.9.3	I/O Data of Bidirectional Speech Translation	. 31
	5.9.4	Functions of AI Modules of Bidirectional Speech Translation	. 31
	5.9.5	I/O Data of AI Modules of Bidirectional Speech Translation	
	5.9.6	JSON Metadata of Bidirectional Speech Translation	
	5.10 O	ne-to-Many Speech Translation (MST)	. 32
	5.10.1	Scope of One-to-Many Speech Translation	. 32
		Reference Architecture of One-to-Many Speech Translation	
		I/O Data of One-to-Many Speech Translation	
	5.10.4	Functions of AI Modules of One-to-Many Speech Translation	. 33
	5.10.5	I/O Data of AI Modules of One-to-Many Speech Translation	. 33
	5.10.6	JSON Metadata of One-to-Many Speech Translation	. 34
6	-	osite AI Modules	
	6.1 P	ersonal Status Extraction (PSE)	
	6.1.1	Scope of Personal Status Extraction	. 34
		Reference Architecture of Personal Status Extraction	
	6.1.3	I/O Data of Personal Status Extraction	
	6.1.4	Functions of AI Modules of Personal Status Extraction	
	6.1.5	I/O Data of AI Modules of Personal Status Extraction	
	6.1.6	JSON Metadata of Personal Status Extraction	
		ersonal Status Display (PSD)	
	6.2.1	Scope of Personal Status Display	
		Reference Architecture of Personal Status Display	
		I/O Data of Personal Status Display	
		isual Spatial Object Identification (VOI)	
	6.3.1	Scope of Visual Spatial Object Identification	
		Reference Architecture of Visual Spatial Object Identification	
7	6.3.3	Input/output data of Visual Spatial Object Identification	
7		formats	
		fedia	
	7.1.1	Audio File	
	7.1.2	Text	
	7.1.3	Video	
	7.1.4	Video File	
		Audio Scope Descriptors	
	7.2.1	Audio Scene Descriptors	
	7.2.2	Face Descriptors	.40

	7.2.3	Gesture Descriptors	41
	7.2.4	Speech Descriptors	.41
	7.2.5	Speech Features	.41
	7.2.6	Text Descriptors	.43
	7.2.7	Visual Scene Descriptors	.43
7.3	8 P	ersonal Status	
	7.3.1	Factors and Modalities	
	7.3.2	Personal Status Data	
	7.3.3	Cognitive State	
	7.3.4	Emotion	
	7.3.5	Social Attitude	
		Iiscellanea	
	7.4.1	Instance Identifier	
	7.4.2	Intention	
	7.4.3	Language Preference	
	7.4.4	Meaning	
	7.4.5	Spatial Attitude	
	7.4.5	Query Format of Video of Faces KB	
		MPAI Basics (Informative)	
		al	
		nance of the MPAI Ecosystem	
		mework	
4 4.1		-Visual Scene Description	
		isual Scene Descriptors	
		-Based Videoconference	
		cted Autonomous Vehicle	
		APAI-wide terms and definitions	
		Notices and Disclaimers Concerning MPAI Standards (Informative)	
		Patent declarations (Informative)	
		Personal Status (Informative)	
		Communication Among AIM Implementors (Informative)	
		AIW Metadata	
			. 77
1.1		IW Metadata	
1.2		IM Metadata	
		netadata for MMC-CAS	
2.1		IW Metadata	
2.2		IM Metadata	
		ata for MMC-VSV	
3.1		IW Metadata	
3.2		IM Metadata	
		netadata for MMC-HCI	
4.1		IW Metadata	
4.2		IM Metadata	
		ata for MMC-CWE	
5.1		IW metadata	
5.2		IM Metadata	
		ata for MMC-MQA1	
6.1		IW Metadata1	
6.2	2 A	IM Metadata 1	113

7	Met	tadata for MMC-UST	
	7.1	AIW Metadata	
	7.2	AIM Metadata	116
8	Met	tadata for MMC-BST	116
	8.1	AIW Metadata	116
	8.2	AIM Metadata	
9	Met	tadata for MMC-MST	
	9.1	AIW Metadata	
	9.2	AIM Metadata	
10		tadata for MMC-PSE	
		Composite AIM Metadata	
	10.2	AIM Metadata	

1 Introduction (Informative)

From the moment a human built the first machine, there was a need to "communicate" with it. As more complex machines were built, the need for more sophisticated communication methods arose. Today, as personal devices become more pervasive, and the use of information and other online services become ubiquitous, human-machine communication often becomes more direct and even "personal". In the past, humans communicated with more primitive machines by touch, later by characters and then with speech and even visual means.

The ability of Artificial Intelligence to learn from interactions with humans gives machines the ability to improve their "conversational" capabilities by better understanding the meaning of what a human types or says and by providing more pertinent responses. If properly trained, machines can also learn to understand additional or hidden meanings of a sentence by analysing a human's text, speech, or gestures. Machines can also be made to develop and rely on "internal statuses" comparable to those driving the attitudes of conversing humans. Thus, they can provide responses – in text, speech, and gestures – that are more human-like and richer in content.

Technical Specification: Multimodal Conversation (MPAI-MMC) V2 has been developed by MPAI – Moving Picture, Audio, and Data Coding by Artificial Intelligence, the international, unaffiliated, non-profit organisation developing standards for Artificial Intelligence (AI)-based data coding with clear Intellectual Property Rights licensing frameworks in compliance with the rigorous MPAI Process [16] in pursuit of the following policies:

- 1. Be friendly to the AI context but, to the extent possible, agnostic to the technology AI or Data Processing used in an implementation.
- 2. Be attractive to different industries, end users, and regulators.
- 3. Address three levels of standardisation any of which an implementer can freely decide to adopt:
 - a. Data types, i.e., the data exchanged by systems.
 - b. Components (called AI Modules AIM).
 - c. Connections of components (called AI Workflows AIW).
- 4. Specify the data exchanged by components with a semantic that is clear to the extent possible.

Technical Specification: AI Framework (MPAI-AIF) V2 [2] enables dynamic configuration, initialisation, and control of AIWs in a standard environment called AI Framework (AIF). Figure 1 depicts the AI Framework.

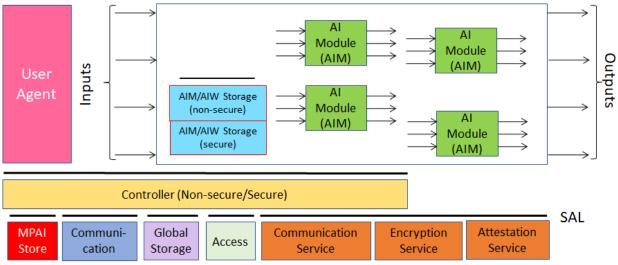


Figure 1 - The AI Framework (MPAI-AIF) V2 Reference Model

AIWs and AIMs have standard interfaces. AIMs can execute data processing or Artificial Intelligence algorithms and can be implemented in hardware, software, or hybrid hardware/software. AI Module can be Composite if they include connected AI Modules.

The MPAI-AIF-specified AIF environment enables the secure execution of AIWs constituted by AIMs. Thus, users can have machines implementing AIMs whose internal operation they understand to some degree, rather than machines that are just "black boxes" resulting from unknown training with unknown data. AIM developers can provide components with standard interfaces that can have improved performance compared to other implementations.

An AIW and its AIMs may have 3 interoperability levels any of which implementers can freely adopt:

Level 1 – Implementer-specific and satisfying the MPAI-AIF Standard.

Level 2 – Specified by an MPAI Application Standard.

Level 3 – Specified by an MPAI Application Standard and certified by a Performance Assessor.

As manager of the MPAI Ecosystem specified by Governance of MPAI Ecosystem (MPAI-GME) [1], MPAI ensures that a user can:

- 1. Operate a reference implementation of the Technical Specification, by providing a Reference Software Specification with annexed software.
- 2. Test the conformance of an implementation with the Technical Specification, by providing Conformance Testing Specification.
- 3. Assess the performance of an implementation of a Technical Specification, by providing the Performance Assessment Specification.
- 4. Get conforming implementations possibly with a performance assessment report from a trusted source through the MPAI Store.

The MPAI-MMC V2 Technical Specification will be accompanied by the Reference Software, Conformance Testing, and Performance Assessment Specifications. Conformance Testing specifies methods enabling users to ascertain whether a data type generated by an AIM, an AIM, or an AIW conform with this Technical Specification.

The MPAI-MMC V2 Technical Specification provides the technologies supporting the implementation of a subset or the totality of the possibilities envisaged by this Introduction:

- 1. It is organised in Use Cases collected in Chapter 5, such as Conversation with Personal Status, Multimodal Question Answering, and Unidirectional Speech Translation, corresponding to AI Workflows.
- 2. Each Use Case provides:
 - a. The functions.
 - b. The Input/Output Data of the AIW implementing it.
 - c. The Reference Model specifying the AIM topology.
 - d. The AIMs specified in terms of functions performed and Input/Output Data.
- 3. A single chapter (Chapter 7) collects all data formats referenced in the specification.
- 4. Annexes provide the JSON metadata of the AIWs, Composite AIM, and AIMs.

In this Introduction and in the following Chapters, Terms beginning with a capital letter are defined in *Table 1* if they are specific to this Technical Specification and in *Table 46* if they are common to all MPAI Technical Specifications. The chapters and the Annexes are Normative unless they are labelled as Informative.

Chapters, Sections, and Annexes are Normative unless they are explicitly identified as Informative.

2 Scope of Standard

Multimodal Conversation (MPAI-MMC) specifies:

- 1. Data Formats for analysis of text, speech, and other non-verbal components as used in humanmachine and machine-machine conversation applications.
- 2. Use Cases implemented in the AI Framework using Data Formats from MPAI-MMC and other MPAI standards and providing recognised applications in the Multimodal Conversation domain.

This Technical Specification includes the following Use Cases:

- 1. "*Conversation with Personal Status*" (CPS), enabling conversation and question answering with a machine able to extract the inner state of the entity it is conversing with and showing itself as a speaking digital human able to express a Personal Status. By adding or removing minor components to this general Use Case, five Use Cases are spawned:
- 2. "*Conversation About a Scene*" (CAS) where a human converses with a machine pointing at the objects scattered in a room and displaying Personal Status in their speech, face, and gestures while the machine responds displaying its Personal Status in speech, face, and gesture.
- 3. *"Virtual Secretary for Videoconference"* (VSV) where an avatar not representing a human in a virtual avatar-based video conference extracts Personal Status from Text, Speech, Face, and Gestures, displays a summary of what other avatars say, and receives and act on comments.
- 4. *"Human-Connected Autonomous Vehicle Interaction"* (HCI) where humans converse with a machine displaying Personal Status after having been properly identified by the machine with their speech and face in outdoor and indoor conditions while the machine responds displaying its Personal Status in speech, face, and gesture.
- 5. "*Conversation with Emotion*" (CWE), supporting audio-visual conversation with a machine impersonated by a synthetic voice and an animated face.
- 6. "Multimodal Question Answering" (MQA), supporting request for information about a displayed object.
- 7. Three Uses Cases supporting text and speech translation applications. In each Use Case, users can specify whether speech or text is used as input and, if it is speech, whether their speech features are preserved in the interpreted speech:
- 7.1. "Unidirectional Speech Translation" (UST).

- 7.2. "Bidirectional Speech Translation" (BST).
- 7.3. "One-to-Many Speech Translation" (MST).
- 8. The "*Personal Status Extraction*" Composite AIMs that estimates the Personal Status conveyed by Text, Speech, Face, and Gesture of a real or digital human.

Note that:

- 1. Each Use Case normatively defines:
- 1.1. The <u>Functions</u> of the AIW implementing it and of the AIMs.
- 1.2. The <u>Connections</u> between and among the AIMs
- 1.3. The <u>Semantics</u> and the <u>Formats</u> of the input and output data of the AIW and the AIMs.
- 2. Each Composite AIM normatively defines:
- 2.1. The <u>Functions</u> of the Composite AIM implementing it and of the AIMs.
- 2.2. The <u>Connections</u> between and among the AIMs
- 2.3. The <u>Semantics</u> and the <u>Formats</u> of the input and output data of the AIW and the AIMs.

The word normatively implies that an Implementation claiming Conformance to:

- 1. An AIW, shall:
 - a. Perform the AIW function specified in the appropriate Section of Chapter 5.
 - b. All AIMs, their topology and connections should conform with the AIW Architecture specified in the appropriate Section of Chapter 5.
 - c. The AIW and AIM input and output data should have the formats specified in the appropriate Sections of Chapter 7.
- 2. An AIM, shall:
 - a. Perform the functions specified by the appropriate Section of Chapter 5 or 6.
 - b. Receive and produce the data specified in the appropriate Section of Chapter 7.
- 3. A data *Format*, the data shall have the format specified in Chapter 7.

Users of this Technical Specification should note that:

- 1. This Technical Specification defines Interoperability Levels but does not mandate any.
- 2. Implementers decide the Interoperability Level their Implementation satisfies.
- 3. Implementers can use the Reference Software of this Technical Specification to develop their Implementations.
- 4. The Conformance Testing specification can be used to test the conformity of an Implementation to this Standard.
- 5. Performance Assessors can assess the level of Performance of an Implementation based on the Performance Assessment specification of this Standard.
- 6. Implementers and Users should consider Annex 2 Notices and Disclaimers.

The current Version of MPAI-MMC has been developed by the MPAI Multimodal Conversation Development Committee (MM-DC). MPAI expects to produce future MPAI-MMC Versions extending the scope of the Use Cases and/or add new Use Cases within the Multimodal Conversation scope.

3 Terms and Definitions

The terms used in this standard whose first letter is capital have the meaning defined in *Table 1*.

Table 1 – Table of terms and definitions

Term Definition

Audio	Digital representation of an analogue audio signal sampled at a frequency be-		
	tween 8-192 kHz with a number of bits/sample between 8 and 32, and non-		
	linear and linear quantisation.		
Audio Object	Coded representation of Audio information with its metadata. An Audio Ob-		
	ject can be a combination of Audio Objects.		
Audio Scene	The Audio Objects of an Environment with Object location metadata.		
Audio-Visual	Coded representation of Audio-Visual information with its metadata. An Au-		
Object	dio-Visual Object can be a combination of Audio-Visual Objects.		
Audio-Visual	(AV Scene) The Audio-Visual Objects of an Environment with Object loca-		
Scene	tion metadata.		
Avatar	An animated 3D object representing a real or fictitious person in a Virtual Space.		
Avatar Model	An inanimate avatar exposing interfaces to enable animation for animation.		
Cognitive State	The coded representation of the internal state reflecting the way a human or avatar understands the Environment, such as "Confused", "Dubious", "Convinced".		
Colour (of	The timber of an identifiable voice independent of a current Personal Status		
speech)	and language.		
Connected Au-	A vehicle able to autonomously reach an assigned geographical position by:		
tonomous Ve-	1. Understanding human utterances.		
hicle	2. Planning a route.		
	3. Sensing and interpreting the Environment.		
	4. Exchanging information with other CAV.		
	5. Acting on the CAV's motion actuation subsystem.		
Data	Information in digital form.		
- Format	The standard digital representation of Data.		
- Type	An instance of Data with a specific Data Format.		
Descriptor	Coded representation of text, audio, speech, or visual feature.		
Digital Repre-	Data corresponding to and representing a physical entity.		
sentation			
Emotion	The coded representation of the internal state resulting from the interaction of		
	a human or avatar with the Environment or subsets of it, such as "Angry", "Sad", "Determined".		
Environment	A Virtual Space containing a Scene.		
Environment	The static audio and visual components of the Environment, e.g., walls, table,		
Model	and chairs.		
Face	The portion of a 2D or 3D digital representation corresponding to the face of		
	a human.		
Factor	One of Emotion, Cognitive State and Attitude.		
Grade	The intensity of a Factor.		
Identifier	The label uniquely associated with a human or an avatar or an object.		
-	The laber unquery associated with a numan of an avatar of an object.		
Instance	An element of a set of entities – Physical Objects, users etc. – belonging to		
Instance	An element of a set of entities – Physical Objects, users etc. – belonging to some levels in a hierarchical classification (taxonomy).		
Intention	An element of a set of entities – Physical Objects, users etc. – belonging to some levels in a hierarchical classification (taxonomy). The result of analysis of the goal of an input question.		
	An element of a set of entities – Physical Objects, users etc. – belonging to some levels in a hierarchical classification (taxonomy). The result of analysis of the goal of an input question. The manner of showing the Personal Status, or a subset of it, in any one of		
Intention Manifestation	An element of a set of entities – Physical Objects, users etc. – belonging to some levels in a hierarchical classification (taxonomy). The result of analysis of the goal of an input question. The manner of showing the Personal Status, or a subset of it, in any one of Speech, Face, and Physical Gesture.		
Intention	An element of a set of entities – Physical Objects, users etc. – belonging to some levels in a hierarchical classification (taxonomy). The result of analysis of the goal of an input question. The manner of showing the Personal Status, or a subset of it, in any one of		

Object De-	An individual attribute of the coded representation of an object in a Scene,	
scriptor	including its Spatial Attitude.	
Orientation	The set of the 3 roll, pitch, yaw angles indicating the rotation around the prin-	
Offentation	cipal axis (x) of an Object, its y axis having an angle of 90° counterclockwise	
	(right-to-left) with the x axis and its z axis pointing up toward the viewer.	
Personal Status The ensemble of information internal to a person, including Emot		
Tersonar Status	tive State, and Attitude.	
Physical Ges-	A movement of the body or part of it, such as the head, arm, hand, and finger,	
ture	often a complement to a vocal utterance.	
Pitch	The fundamental frequency of Speech. Pitch is the attribute that makes it	
	possible to judge sounds as "higher" and "lower."	
Point of View	The Spatial Attitude of a human or avatar looking at an Environment.	
Position	The 3 coordinates (x,y,z) of a representative point of an object in the Real and Virtual Space.	
Refined Text	The Text resulting from the analysis of the Text produced by Speech Recog-	
	nition made by Language Understanding.	
Scene	A structured composition of Objects.	
Scene Presen-	The format used by an audio-visual renderer to render the Audio-Visual Scene	
tation	internal to the machine from a selected Point of View.	
Social Attitude	The coded representation of the internal state related to the way a human or	
avatar intends to position vis-à-vis the Environment or subsets		
	spectful", "Confrontational", "Soothing".	
Spatial Atti-	Position and Orientation and their velocities and accelerations of a Human and	
tude	Physical Object in a Real or Virtual Environment.	
Spatial Attrib-	Position and Orientation and their velocities and accelerations of a Human and	
ute	Physical Object in a Real or Virtual Environment.	
Speech	Digital representation of analogue speech sampled at a frequency between 8	
	kHz and 96 kHz with a number of bits/sample of 8, 16 and 24, and non-linear	
	and linear quantisation.	
Speech Fea-	Aspects of a speech segment that enable its description and reproduction, e.g.,	
tures	degree of vocal tension, Pitch, etc., and that can be automatically recognised	
	and extracted for speech synthesis or other related purposes.	
Speech Rate	The number of Speech Units per second.	
Speech Unit	Phoneme, syllable, or word as a segment of Speech.	
Summary	An abridged outline of the content of the utterance(s) of one or more Users	
	possibly including their Personal Statuses.	
Text	A sequence of characters drawn from a finite alphabet.	
Visual Object		
-	Coded representation of Visual information with its metadata. A Video Object	
Vocal Gesture	Coded representation of Visual information with its metadata. A Video Object	

4 References

4.1 Normative References

This standard normatively references the following documents, both from MPAI and other standards organisations. MPAI standards are publicly available at https://mpai.community/standards/resources/.

- 1. Technical Specification; MPAI Ecosystem Governance (MPAI-GME) V1.1; https://mpai.community/standards/mpai-gme/.
- 2. Technical Specification; AI Framework (MPAI-AIF) V2; https://mpai.community/stand-ards/mpai-aif/.
- 3. Technical Specification: Portable Avatar Format (MPAI-) V1; https://mpai.community/standards/mpai-paf/.
- 4. Technical Specification: Context-based Audio Enhancement (MPAI-CAE) V2; https://mpai.community/standards/mpai-cae/.
- 5. Technical Specification: Connected Autonomous Vehicle (MPAI-CAV) Architecture V1; https://mpai.community/standards/mpai-cav/.
- 6. Technical Specification: Visual Object and Scene Description (MPAI-OSD) V1; https://mpai.community/standards/mpai-osd/.
- 7. Khronos; Graphics Language Transmission Format (glTF); October 2021; https://registry.khronos.org/glTF/specs/2.0/glTF-2.0.html
- 8. ISO 639; Codes for the Representation of Names of Languages Part 1: Alpha-2 Code.
- 9. ISO/IEC 10646; Information technology Universal Coded Character Set.
- 10. ITU-R; Long-form file format for the international exchange of audio programme materials with metadata; BS.2088-1 (10/2019) https://www.loc.gov/preservation/digital/for-mats/fdd/fdd000001.shtml.
- 11. ISO/IEC 14496-10; Information technology Coding of audio-visual objects Part 10: Advanced Video Coding.
- 12. ISO/IEC 14496-12; Information technology Coding of audio-visual objects Part 12: ISO base media file format.
- 13. ISO/IEC 23008-2; Information technology High efficiency coding and media delivery in heterogeneous environments Part 2: High Efficiency Video Coding.
- 14. ISO/IEC 23094-1; Information technology General video coding Part 1: Essential Video Coding.
- 15. MPAI; The MPAI Statutes; https://mpai.community/statutes/.
- 16. MPAI; The MPAI Patent Policy; https://mpai.community/about/the-mpai-patent-policy/.
- MPAI; Framework Licence of the Multimodal Conversation Technical Specification (MPAI-MMC) V1; https://mpai.community/standards/mpai-mmc/framework-licence/mpai-mmc-v1framework-licence/.
- MPAI; Framework Licence of the Multimodal Conversation Technical Specification (MPAI-MMC) V2; https://mpai.community/standards/mpai-mmc/call-for-technologies/mpai-mmcv2-call-for-technologies/.

4.2 Informative References

The references provided here are for information purpose.

- 19. Ekman, Paul (1999), "Basic Emotions", in Dalgleish, T; Power, M (eds.), Handbook of Cognition and Emotion (PDF), Sussex, UK: John Wiley & Sons.
- 20. Emotion Markup Language (EmotionML) 1.0; https://www.w3.org/TR/2010/WD-emotionml-20100729/diffmarked.html.
- 21. Hobbs J.R., Gordon A.S. (2011) The Deep Lexical Semantics of Emotions. In: Ahmad K. (eds) Affective Computing and Sentiment Analysis. Text, Speech, and Language Technology, vol 45. Springer, Dordrecht, https://people.ict.usc.edu/~gordon/publications/EMOT08.PDF and https://www.researchgate.net/publication/227251103_The_Deep_Lexical_Semantics_of_Em otions.

5 Use Cases

5.1 General

Interoperable implementations of the MPAI-MMC V2 Use Cases require standardisation of a set of Data Types specified by MPAI-MMC V2 and by other MPAI Technical Specifications. Chapter 7 specifies the Formats of all the Data Types in Table 2.

Section	Data Type	Technical Specification
7.1	Media	_
7.1.1	Audio File	MPAI-MMC
7.1.2	Text	MPAI-MMC
7.1.3	Video	MPAI-MMC
7.1.4	Video File	MPAI-MMC
7.2	Descriptors	
7.2.1	Audio Scene Descriptors	MPAI-CAE
7.2.2	Face Descriptors	MPAI-PAF
7.2.3	Gesture Descriptors	MPAI-PAF
7.2.4	Speech Descriptors	MPAI-MMC
7.2.5	Speech Features	MPAI-MMC
7.2.6	Text Descriptors	MPAI-MMC
7.2.7	Visual Scene Descriptors	MPAI-MMC
7.3	Personal Status	
7.3.1	Factors and Modalities	MPAI-MMC
7.3.2	Personal Status Data	MPAI-MMC
7.3.3	Cognitive State	MPAI-MMC
7.3.4	Emotion	MPAI-MMC
7.3.5	Social Attitude	MPAI-MMC
7.4	Miscellanea	
7.4.1	Instance Identifier	MPAI-MMC
7.4.2	Intention	MPAI-MMC
7.4.3	Language Identifier	MPAI-MMC
7.4.4	Meaning	MPAI-MMC
7.4.5	Spatial Attitude	MPAI-MMC
7.4.6	Query Format of Video of Faces KB	MPAI-MMC

Table 2 - Data Types of Multimodal Conversation (MPAI-MMC) V2

5.2 Conversation with Personal Status (CPS)

5.2.1 Scope of Conversation with Personal Status

When humans have a conversation with other humans, they use speech and, in constrained cases, text. Their interlocutors perceive speech and/or text supplemented by visual information related to the speaker's face and gesture of a conversing human. Text, speech, face, and gesture may convey information about the internal state of the speaker that MPAI calls Personal Status. Therefore, handling of Personal Status information in a human-machine conversation and, in the future, even machine-machine conversation, is a key feature of a machine trying to understand what the speakers' utterances mean because Personal Status recognition can improve understanding of the speaker's utterance and help a machine produce better replies.

Conversation with Personal Status (MMC-CPS) is a general Use Case of an entity – a real or digital human – conversing and question answering with a machine. The machine captures and understands Speech, extracts Personal Status from the Text, Speech, Face, and Gesture Factors, fuses the Factors into an estimated Personal Status of the entity to achieve a better understanding of the context in which the entity utters Speech.

5.2.2 Reference Architecture of Conversation with Personal Status

Figure 2 gives the Conversation with Personal Status Reference Model including the input/output data, the AIMs, and the data exchanged between and among the AIMs.

The operation of the Conversation with Personal Status Use Case develops as follows:

- 1. Input Selection is used to inform the machine whether the human employs Text or Speech in conversation with the machine.
- 2. Visual Scene Description extracts the Scene Geometry, the Physical Objects and the Face and Body Descriptors of humans in the Scene.
- 3. Audio Scene Description extracts the Scene Geometry, and the Speech Objects in the Scene.
- 4. Physical Object Identification assigns an Identifier to each Physical Object indicated by a human.
- 5. Audio-Visual Alignment uses the Audio Scene Description and Visual Scene Description to assign unique Identifiers to Audio, Visual, and Audio-Visual Objects.
- 6. Speech Recognition recognises Speech utterances.
- 7. Language Understanding refines Text and extracts Meaning.
- 8. Personal Status Extraction extracts a human's Personal Status.
- 9. Dialogue Processing produces the machine's response and its Personal Status.
- 10. Personal Status Display produces a speaking Avatar expressing Personal Status.

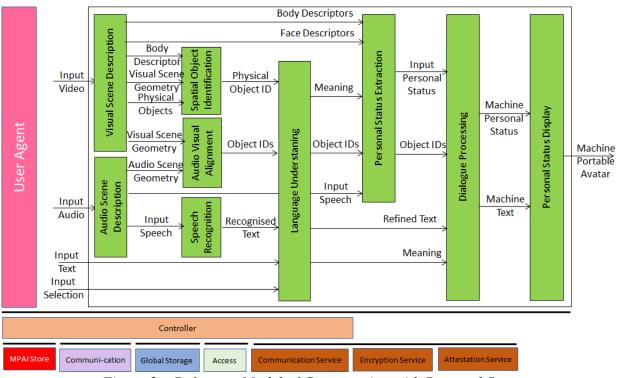


Figure 2 – Reference Model of Conversation with Personal Status

5.2.3 I/O Data of Conversation with Personal Status

Table 3 gives the input and output data of the Conversation with Personal Status Use Case:

Input	Comments
Input Text	Text typed by the human as additional information stream or as a replace- ment of the Speech.
Input Speech	Speech of the human having a conversation with the machine.
Input Video	Video of the Face of the human having a conversation with the machine.
Input Selection	Data determining the use of Speech vs Text.
Output	Comments
Machine Portable	Text of the Speech produced by the machine.
Avatar	

Table 3 – I/O Data of Conversation with Personal Status

5.2.4 Functions of AI Modules of Conversation with Personal Status

Table 4 provides the functions of the Conversation with Personal Status Use Case.

AIM	Function	
Visual Scene Description	Receives Input Video.	
	2. Provides Visual Objects and Visual Scene Geometry.	
Audio Scene Description	1. Receives Input Audio.	
	2. Provides Speech Objects and Audio Scene Geometry.	
Spatial Object Identifica-	1. Receives Visual Scene Geometry, Body Descriptors, and	
tion	Physical Objects.	
	2. Provides Physical Object Instance IDs.	
Speech Recognition	1. Receives Input Speech.	
	2. Extracts Recognised Text.	
Language Understanding	. Receives Recognised Text.	
	2. Refines Text and extracts Meaning.	
Personal Status Extraction	. Receives Meaning, Refined Text, Body Descriptors, and Face	
	Descriptors.	
	2. Extracts Personal Status.	
Dialogue Processing	1. Receives Refined Text and Personal Status.	
	2. Produces machine's Text and Personal Status.	
Personal Status Displays	. Receives Machine Text and Personal Status.	
	2. Synthesises Machine Portable Avatar.	

5.2.5 I/O Data of AI Modules of Conversation with Personal Status

Table 5 provides the I/O Data of the AI Modules of the Conversation with Personal Status Use Case.

AIM	Receives	Produces
Visual Scene Description	Input Video	1. Face Descriptors
		2. Body Descriptors
		3. Visual Scene Geometry
		4. Physical Objects

Table 5 - I/O Data of AI Modules of Conversation with Personal Status

Audio Scene Description	Input Audio	1. Speech
	1	2. Audio Scene Geometry
Spatial Object Identification	1. Body Descriptors	Physical Object ID
	2. Visual Scene Geometry	
	3. Physical Objects	
Speech Recognition	Input Speech	Recognised Text
Language Understanding	1. Physical Object ID	1. Meaning
	2. Input Text	2. Refined Text
	3. Recognised Text	
	4. Input Selection	
Personal Status Extraction	1. Body Descriptors	Input Personal Status
	2. Face Descriptors	
	3. Meaning	
	4. Speech	
Dialogue Processing	1. Input Text	1. Machine Personal Status
	2. Refined Text	2. Machine Text
	3. Input Personal Status	
	4. Input Selection	
Personal Status Displays	1. Machine Text	Machine Portable Avatar
	2. Machine Personal Status	

5.2.6 JSON Metadata of Conversation with Personal Status

Specified in Annex 7 - AIW Metadata Chapter 0.

5.3 Conversation About a Scene (CAS)

5.3.1 Scope of Conversation About a Scene

This Use Case addresses the case of a human holding a conversation with a mMchine:

- 1. The Machine sees and hears an Environment containing a speaking human and some scattered objects.
- 2. The Machine recognises the human's Speech and obtains the human's Personal Status by capturing Speech, Face, and Gesture.
- 3. The human converses with the Machine indicating the object in the Environment s/he wishes to talk to or ask questions about it using Speech, Face, and Gesture.
- 4. The Machine understands which object the human is referring to and generates an avatar that:
- 4.1. Utters Speech conveying a synthetic Personal Status that is relevant to the human's Personal Status as shown by his/her Speech, Face, and Gesture, and
- 4.2. Displays a face conveying a Personal Status that is relevant to the human's Personal Status and to the response the Machine intends to make.
- 5. The Machine displays the Scene Presentation corresponding to how it perceives the Environment from a human-selected Point of View. The objects in the scene are labelled with the Machine's understanding of their semantics so that the human can understand how the Machine sees the Environment.

5.3.2 Reference Architecture of Conversation About a Scene

Figure 3 gives the Conversation About a Scene Reference Model including the input/output data, the AIMs, and the data exchanged between and among the AIMs.

The Machine operates according to the following workflow:

- 1. Visual Scene Description produces Body Descriptors, Visual Scene Geometry and Physical Objects from Input Video.
- 2. Speech Recognition produces Recognised Text from Input Speech.
- 3. Spatial Object Identification produces Physical Object Instance ID from Physical Objects, Body Descriptors, and Visual Scene Geometry.
- 4. Language Understanding produces Meaning and Refined Text from Recognised Text and Physical Object ID.
- 5. Personal Status Extraction produces Input Personal Status from Meaning, Input Speech, Face Descriptors, and Body Descriptors.
- 6. Dialogue Processing produces Machine Text and Machine Personal Status from Input Personal Status, Meaning, and Refined Text.
- 7. Personal Status Display produces Machine Portable Avatar from Machine Text, and Machine Personal Status.
- 8. Scene Presentation uses the Visual Scene Descriptors to produce the Rendered Scene as seen from the user-selected Point of View. The rendering is constantly updated as the machine improves its understanding of the scene and its objects.

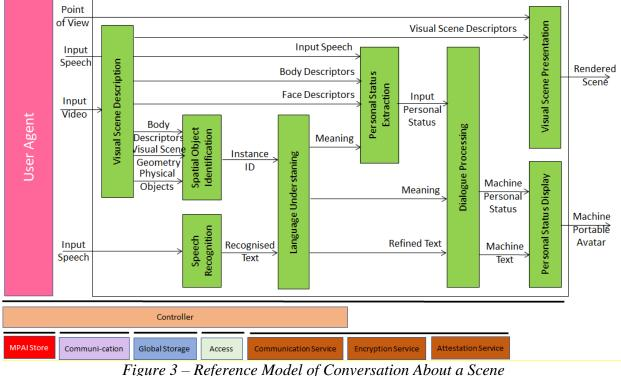


Figure 5 – Reference Model of Conversation About a S

5.3.3 I/O Data of Conversation About a Scene

Table 6 gives the input/output data of Conversation About a Scene.

Input data	From	Comment
Input Video	Camera	Points to human and scene.
Input Speech	Microphone	Speech of human.
Point of View	Human	The point of view of the scene displayed by
		Scene Presentation.
Output data	То	Comments
Rendered Scene	Human	Rendering of the scene containing labelled

Table 6 – I/O data of Conversation About a Scene

		objects as perceived by Machine and seen from the Point of View.
Machine Portable Avatar	Human	Machine's avatar.

5.3.4 Functions of AI Modules of Conversation About a Scene

Table 19 provides the functions of the Conversation About a Scene Use Case.

AIM	Functions	
Visual Scene Description	Provides Visual Objects and their Spatial Attitudes.	
Spatial Object Identification	Provides the Physical Object Instance ID using Visual Scene	
	Geometry and Physical Objects.	
Speech Recognition	Recognises Speech.	
Language Understanding	Refines Text and extracts Meaning.	
Personal Status Extraction	Extracts Personal Status from Meaning, Speech, Body, and	
	Face.	
Dialogue Processing	1. Processes Refined Text and Personal Status.	
	2. Produces Machine's Text and Personal Status.	
Scene Presentation	Renders the Visual Scene as perceived by the Machine from	
	the Point of View selected by human.	
Personal Status Display	Provides Machine Portable Avatar from Machine Text and	
	Machine Personal Status.	

5.3.5 I/O Data of AI Modules of Conversation About a Scene

Table 8 gives the list of AIMs with their I/O Data.

AIM	Receives	Produces
Visual Scene Description	Input Video	 Visual Scene Descriptors Body Descriptors Face Descriptors Visual Scene Geometry Physical Objects
Spatial Object Identification	 Body Object Physical Objects Visual Scene Geometry 	Physical Object Instance ID
Speech Recognition	Input Speech	Recognised Text
Language Understanding	 Recognised Text Physical Object ID 	 Meaning Refined Text
Personal Status Extraction	 Body Object Face Object Input Speech Meaning 	Personal Status
Dialogue Processing	 Personal Status Meaning Refined Text 	Machine Personal Status

Table 8 – AI Modules of Conversation About a Scene

Scene Presentation	 Visual Scene Descriptors Point of View 	Rendered Scene
Personal Status Display	 Machine Text Machine Personal Status 	Machine Portable Avatar

5.3.6 JSON Metadata of Conversation About a Scene

Specified in Annex 7 - AIW Metadata Chapter 2.

5.4 Virtual Secretary for Videoconference (VSV)

5.4.1 Scope of Virtual Secretary for Videoconference

In Avatar Based Videoconference [3], i.e., a videoconference where avatars participate realistically impersonating the human participants, the Virtual Secretary is tasked with:

- 1. Listening to the Speech of each avatar.
- 2. Monitoring their Personal Status.
- 3. Drafting a Summary using the avatars' Personal Status and Text obtained from Speech Recognition or directly via Text input in the meeting's common language handled in two different ways:
 - 3.1. Transferred to an external application so that participants can edit the Summary.
 - 3.2. Displayed to avatars:
 - 3.2.1. Avatars make Speech comments or Text comments (e.g., offline via chat).
 - 3.2.2. The Virtual Secretary edits the Summary interpreting Text, and the avatars' Personal Statuses.

Chapter 5 of Annex 1 - MPAI Basics provides additional information on the Avatar-Based Videoconference Use Case.

5.4.2 Reference Architecture of Virtual Secretary for Videoconference

Figure 4 specifies the architecture of the Virtual Secretary AIW. It is assumed that Meaning represents both meaning of Input Text and meaning of Refined Text.

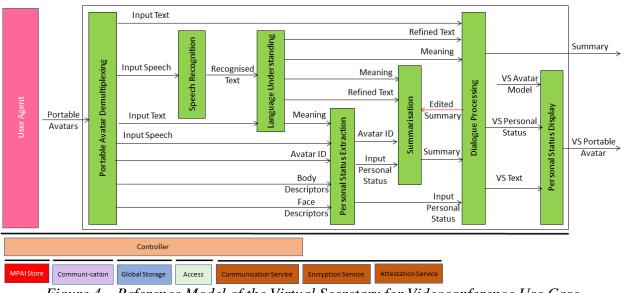


Figure 4 – Reference Model of the Virtual Secretary for Videoconference Use Case

The Virtual Secretary processes one avatar at a time according to the following workflow:

1. Portable Avatar Demultiplexing produces Input Text, Input Speech, Avatar ID, Body Descriptors, and Face Descriptors.

- 2. Speech Recognition extracts Text from Avatar Speech.
- 3. Language Understanding:
 - 3.1. Receives Recognised Text.
 - 3.2. Produces Refined Text (of Recognised Text) and Meaning.
- 4. Personal Status Extraction:
 - 4.1. Receives Meaning, Speech, and Body and Face Descriptors.
 - 4.2. Produces the Personal Status of the avatar it is interacting with.
- 5. Summarisation:
 - 5.1. Receives Refined Text, Personal Status, and Meaning
 - 5.2. Produces Summary using Personal Status and Text in the meeting's common language.
 - 5.3. Receives Edited Summary from Dialogue Processing.
- 6. Dialogue Processing:
 - 6.1. Sends Summary to external application.
 - 6.2. Sends Edited Summary produced from Refined Text (from Speech), Avatar's Text (from chat), Meaning, and Summary back to Summarisation.
 - 6.3. Produces VS Text and VS Personal Status.
- 7. Personal Status Display produces VS Portable Avatar containing VS Avatar Model, VS Text, VS Speech, and VS Avatar Descriptors.

5.4.3 I/O Data of Virtual Secretary for Videoconference

Table 9 gives the input/output data of Virtual Secretary for Videoconference.

Input data	From	Comment
Portable Avatar	Server	Portable Avatar Avatars as remuxed by Server
Output data	То	Comments
VS Portable Avatar	Server	VS Portable Avatar to Server
Summary	Server	Summary of avatars' interventions

Table 9 – I/O data of Virtual Secretary

5.4.4 Functions of AI Modules of Virtual Secretary for Videoconference

Table 10 gives the functions of Virtual Secretary for Videoconference AIMs.

Table 10 – Functions of Virtual Secretary for Videoconference AI Modules

AIM	Functions
Portable Avatar Demultiplexing	Provides Data Types as required by Virtua; Secretary.
Speech Recognition	Recognises Speech.
Language Understanding	1. Refines Recognised Text.
	2. Extracts Meaning.
Personal Status Extraction	Extracts Personal Status.
Summarisation	Produces and refines Summary using Edited Summary.
Dialogue Processing	Produces Text and Personal Status.
Personal Status Display	Shows Virtual Secretary as VS Portable Avatar.

5.4.5 I/O Data of AI Modules of Virtual Secretary for Videoconference

Table 11 gives the AI Modules of the Virtual Secretary depicted in Figure 4.

AIM	Receives	Produces
Portable Avatar Demultiplexing	Avatar Descriptors	 Input Text Input Speech AvatarID Body Descriptors Face Descriptors
Speech Recognition	Speech	Recognised Text
Language Understanding	Recognised Text	 Refined Text Meaning
Personal Status Extraction	 Meaning Speech Face Descriptors Body Descriptors 	Personal Status
Summarisation	 Meaning Refined Text Edited Summary 	Summary
Dialogue Processing	 Refined Text Personal Status Meaning Summary 	 VS Personal Status VS Text Edited Summary
Personal Status Display	 VS Text VS Personal Status 	PersonalVS Avatar

Table 11 – AI Modules of Virtual Secretary

5.4.6 JSON Metadata of Virtual Secretary for Videoconference

Specified in Annex 7 - AIW Metadata Chapter 3.

5.5 Human-Connected Autonomous Vehicle (CAV) Interaction (HCI)

5.5.1 Scope of Human-CAV Interaction Subsystem

The MPAI Connected Autonomous Vehicle (CAV) – Architecture includes a Reference Model where a CAV is subdivided in Subsystem. Annex 1 - MPAI Basics Chapter 6 introduces MPAI-CAV. Reference [5] provides the full specification. The Human-CAV interaction (HCI) Subsystem has the function to recognise the human owner or renter, respond to humans' commands and queries, converse with humans during the travel, converse with the Autonomous Motion Subsystem in response to humans' requests, and communicate with HCIs on board other CAVs.

5.5.2 Reference Architecture of Human-CAV Interaction Subsystem

Figure 5 represents the Human-CAV Interaction (HCI) Reference Model.

Note that it is assumed that Language Understanding produces a Refined Text that is either the refined Recognised Text or the Input Text, depending on which one is active. Meaning is always computed based on the available text - Refined or Input. Personal Status Extraction is unaware of the decisions made by Language Understanding.

A group of humans approaches the CAV outside the CAV: or sitting seats inside the CAV:

- 1. Audio Scene Description AIM creates the Audio Scene Description in the form of Audio (Speech) Objects corresponding to each speaking human in the Environment (close to the CAV) and Audio Scene Geometry.
- 2. Visual Scene Description creates the Visual Scene Descriptors in the form of Descriptors of the Faces and the Bodies corresponding to each human in the Environment (close to the CAV) and Visual Scene Geometry.
- 3. Speech Recognition recognises the speech of each human and produces Recognised Text.
- 4. Spatial Object Alignment produces Identifiers of Audio, Visual, and Audio-Visual Objects, from Objects and Visual Scene Geometry.
- 5. Spatial Object Identification produces Object ID from Physical Objects, Body Descriptors, and Visual Scene Geometry.
- 6. Language Understanding extracts Meaning and produces Refined Text from the Recognised Text of each Input Speech and Physical Object.
- 7. The Speaker Recognition and Face Recognition AIMs authenticate the humans that the HCI is interacting with using Speech and Face Descriptors.
- 8. The Personal Status Extraction AIM extracts the Personal Status of the humans.
- 9. The Dialogue Processing AIM validates the human Identities, produces the response, and displays the HCI Personal Status, and issues commands to the Autonomous Motion Subsystem.

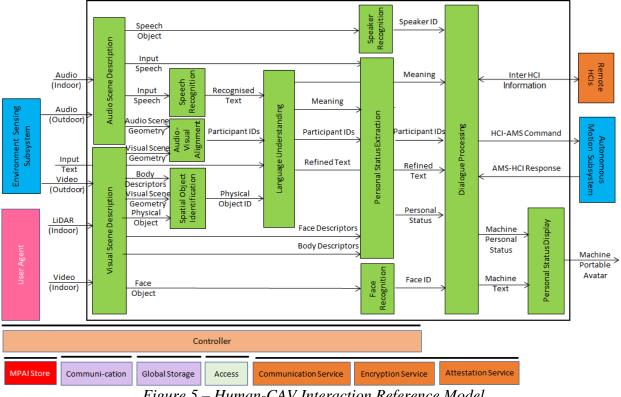


Figure 5 – Human-CAV Interaction Reference Model

The operation of HCI involves the following functions:

The HCI interacts with the humans in the cabin in several ways:

- 1. By responding to commands/queries from one or more humans at the same time, e.g.:
 - 1.1.Commands to go to a waypoint, park at a place, etc.
 - 1.2. Commands with an effect in the cabin, e.g., turn off air conditioning, turn on the radio, call a person, open window or door, search for information etc.
- 2. Note: this document does not address the format in which the interactions the interaction of HCI with AMS (e.g., commands and responses regarding selection of Route by human) and with remote HCIs (see Figure 5).

- 3. By conversing with and responding to questions from one or more humans at the same time about travel-related issues (in-depth domain-specific conversation), e.g.:
 - 3.1.Humans request information, e.g., time to destination, route conditions, weather at destination, etc.
 - 3.2.CAV offers alternatives to humans, e.g., long but safe way, short but likely to have interruptions.
 - 3.3.Humans ask questions about objects in the cabin.
- 4. By following the conversation on travel matters held by humans in the cabin if 1) the passengers allow the HCI to do so, and 2) the processing is carried out inside the CAV.

Note that the version of the Audio Scene Description provides all the Speech Objects in the Audio Scene, removing all other audio sources. The Speaker Recognition and Speech Recognition AIMs support multiple Speech Objects as input. Each Speech Object has an identifier to enable the Speaker Recognition and Speech Recognition AIMs to provide labelled Speaker IDs and Recognised Texts. If the Face Recognition AIM provides Face IDs corresponding to the Speaker IDs, the Dialogue Processing AIM can correctly associate the Speaker IDs (and the corresponding Recognised Texts) with the Face IDs.

5.5.3 I/O Data of Human-CAV Interaction

Table 12 gives the input/output data of Human-CAV Interaction.

Input data	From	Comment
Audio (ESS)	Users in Environ-	User authentication.
	ment	User command.
		User conversation.
Audio	Cabin Passengers	User's social life.
		Commands/interaction with CAV.
Text	Cabin Passengers	User's social life.
		Commands/interaction with CAV.
Video (ESS)	Users in Environ-	Commands/interaction with CAV.
	ment	
Video	Cabin Passengers	User's social life.
		Commands/interaction with CAV.
AMS Response	Motion Actuation	AMS Response during and after Command execution.
	Subsystem	
Output data	То	Comments
Machine Portable	Cabin Passengers	Portion of CAV's Avatar (e.g., head & face).
Avatar		
AMS Commands	Motion Actuation	Command to AMS to actuate wheels, brakes, etc.
	Subsystem	

Table 12 – I/O data of Human-CAV Interaction

5.5.4 Functions of AI Modules of Human-CAV Interaction

Table 13 gives the functions of all Human-CAV Interaction AIMs.

Table 13 – Functions of Human-CAV Interaction's AI Modules

AIM	Function
Audio Scene Description	Produces the Audio Scene Descriptors using the Audio

	captured by the appropriate (indoor or outdoor) Micro-	
	phone Array.	
Visual Scene Description	Produces the Visual Scene Descriptors using the visual	
	information captured by the appropriate (indoor or out-	
	door) visual sensors.	
Speech Recognition	Converts speech into Text.	
Audio-Visual Alignment	Identifies the Audio, Visual, and Audio-Visual Objects.	
Physical Object Identification	Provides the ID of the class of objects of which the Phys-	
	ical Object is an Instance	
Language Understanding	Improves the Text from Speech Recognition by using	
	context information (e.g., Instance ID of object).	
Speaker Recognition	Provides Speaker ID from Speech.	
Personal Status Extraction	Provides the Personal Status of human.	
Face Recognition	Provides Face ID from Face.	
Dialogue Processing	Provides:	
	1. Text containing the response of the HCI to the hu-	
	man.	
	2. Personal Status of HCI congruous with the Text pro-	
	duced by the HCI.	
Personal Status Display	Produces Machine Portable Avatar.	

5.5.5 I/O Data of AI Modules of Human-CAV Interaction

Table 14 gives the AI Modules of the Human-CAV Interaction depicted in Figure 3.

AIM	Receives	Produces
Audio Scene Description	Environment Audio (outdoor)	Speech Objects
-	Environment Audio (indoor)	1 0
Visual Scene Description	Environment Video (outdoor)	Face Objects
_	Environment Video (indoor)	Physical Objects
		Body Descriptors
		Face Descriptors
Speech Recognition	Speech Object	Recognised Text
Audio-Visual Alignment	Audio Scene Geometry	Participant ID
	Visual Scene Geometry	_
Spatial Object Identifica-	Physical Object	Physical Object Instance ID
tion	Visual Scene Geometry	
	Body Descriptors	
Language Understanding	Recognised Text	Meaning
	Participant ID	Refined Text
	Physical Object Instance ID	Participant ID
Speaker Recognition	Speech Descriptors	Speaker ID
Personal Status Extraction	Input Speech	Personal Status
	Meaning	Participant ID
	Participant ID	
	Face Descriptors	
	Body Descriptors	
Face Recognition	Face Object	Face ID
Dialogue Processing	Participant ID	AMS-HCI Commands

Table 14 – AI Modules of Human-CAV interaction

	Speaker ID	Output Text
	Meaning	Output Personal Status
	Refined Text	_
	Personal Status	
	Face ID	
	AMS-HCI Response	
Personal Status Display	Machine Text	Machine Portable Avatar
	Output Personal Status	

5.5.6 JSON Metadata of Human-CAV Interaction

Specified in Annex 7 - AIW Metadata Chapter 4.

5.6 Conversation with Emotion (CWE)

5.6.1 Scope of Conversation with Emotion

In the Conversation with Emotion (MMC-CWE) Use Case, a machine responds to a human's textual and/or vocal utterance in a manner consistent with the human's utterance and emotional state, as detected from the human's text, speech, or face. The machine responds using text, synthetic speech, and a face whose lip movements are synchronised with the synthetic speech and the synthetic machine emotion.

5.6.2 Reference Architecture of Conversation with Emotion

Figure 6 gives the Reference Model of Conversation with Emotion including the input/output data, the AIMs, the AIM topology, and the data exchanged between and among the AIMs.

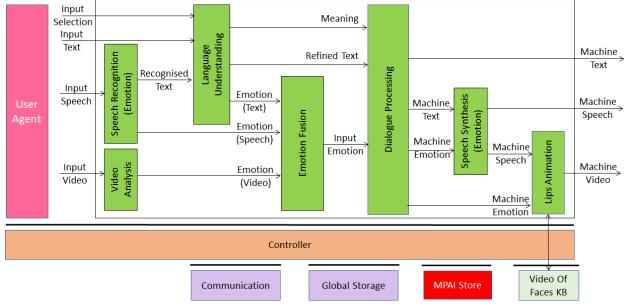


Figure 6 – Reference Model of Conversation With Emotion

The operation of Conversation with Emotion develops as follows:

- 1. Speech Recognition (Emotion) recognises Speech and produces Recognised Text.
- 2. The Language Understanding AIM refines Recognised Text and produces Meaning.
- 3. Emotion is recognised by the machine:
 - a. The Language Understanding, Speech Recognition, and Video Analysis AIMs independently extract a set of Emotion-related cues from Input Text, Input Speech, and Input Video.

- b. The Emotion Fusion AIM fuses all Emotions into the Fused Emotion.
- 4. The Dialog Processing AIM produces a reply based on the Fused Emotion and Meaning.
- 5. The Speech Synthesis (Emotion) AIM produces Output Speech from Text with Emotion.
- 6. The Lips Animation AIM animates the lips of a Face drawn from the Video of Faces KB consistently with the Output Speech and the Output Emotion.

5.6.3 I/O Data of Conversation with Emotion

Machine Video

The input and output data of the Conversation with Emotion Use Case are:

Comments
Data determining the use of Speech vs Text.
Text typed by the human as additional information stream or as a replace-
ment of the speech depending on the value of Input Selection.
Speech of the human having a conversation with the machine.
Video of the Face of the human having a conversation with the machine.
Comments
Text of the Speech produced by the machine.
Synthetic Speech produced by the machine.

Table 15 – I/O Data of Conversation with Emotion

5.6.4 Functions of AI Modules of Conversation with Emotion

Table 16 provides the functions of the Conversation with Emotion AIMs.

Speech and the synthetic machine emotion.

AIM	Function
Speech Recognition	Analyses Input Speech and produces Recognised Text and Emotion
	(Speech).
Video Analysis	Extracts Emotion (Video) carried by Input Video.
Language Under-	Extracts Meaning (Text) and Emotion (Text) included in Input Text con-
standing	taining natural language.
Emotion Fusion	Determines the Input Emotion by fusing Emotion (Text), Emotion
	(Speech), and Emotion (Video).
Dialog Processing	Produces Output Emotion and Output Speech by analysing Meaning,
	and Input Text or Refined Text, depending on the value of Input Selec-
	tion.
Speech Synthesis	Produces Output Speech from Text and Machine Emotion.
Lips Animation	Animates the lips of a video obtained by querying the Video Faces KB,
	using the Output Emotion.

Table 16 - Functions of AI Modules of Conversation with Emotion

Video of a Face whose lip movements are synchronised with the Output

5.6.5 I/O Data of AI Modules of Conversation with Emotion

The AI Modules of Conversation with Emotion perform the Functions specified in Table 17.

AIM	Receives	Produces
Speech Recognition	Input Speech	Recognised Text
Video Analysis	Input Video	
Language Understanding	Recognised Text	Refined Text Meaning
Emotion Fusion	 Emotion (Text) Speech 	Input Emotion
Dialogue Processing	 Face Meaning. Based on Input Selection 2.1. Refined Text 	 Machine Text Machine Emotion
	2.2. Input Text.3. Input Emotion.	
Speech Synthesis (Emotion)	 Machine Text Machine Emotion 	Machine Speech.
Lips Animation	 Machine Emotion Machine Speech 	Machine Video.

Table 17 - AI Modules of Conversation with Emotion

5.6.6 JSON Metadata of Conversation with Emotion

Specified in Annex 7 - AIW Metadata Chapter 5.

5.7 Multimodal Question Answering (MQA)

5.7.1 Scope of Multimodal Question Answering

In a Question Answering (QA) System, a machine provides answers to a user's question presented in natural language. Multimodal Question Answering improves current QA systems that are only able to deal with text or speech inputs by offering the requesting human the ability to present both speech or text and images. For example, users might ask "Where can I buy this tool?" while showing the picture of the tool, even without showing their faces. In the Multimodal Question Answering (MMC-MQA) Use Case, a machine responds to a question expressed by a user in text or speech while showing an object. The machine's response may use text and synthetic speech.

5.7.2 Reference Architecture of Multimodal Question Answering

Figure 7 gives the Multimodal Question Answering Reference Model including the input/output data, the AIMs, and the data exchanged between and among the AIMs.

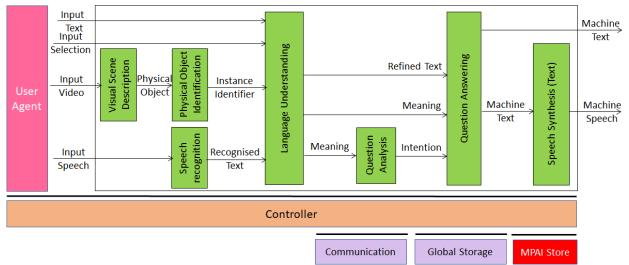


Figure 7 – Reference Model of Multimodal Question Answering

The operation of Multimodal Question Answering develops in the following way:

- 1. Input Selection is used to inform the machine whether the human employs Text or Speech to query the machine.
- 2. Depending on the value of Input Selection, Language Understanding:
- 2.1. Extracts the Meaning of the question from Recognised Text and refines Recognised Text.
- 2.2. Extracts the Meaning of the question from Input Text.
- 3. Visual Scene Description extracts the Physical Object.
- 4. Object Identifier identifies the Physical Object.
- 5. Question Analysis determines the Intention of the question.
- 6. Question Answering uses Intention and Meaning to produce the answer as Machine Text.
- 7. Speech Synthesis (Text) produces the Output Speech from Machine Text.

5.7.3 I/O Data of Multimodal Question Answering

The input and output data of the Multimodal Question Answering Use Case are:

Input	Comments
Input Text	Text typed by the human as a replacement for Input Speech.
Input Selection	Data determining the use of Speech or Text.
Input Video	Video of the human showing an object held in hand.
Input Speech	Speech of the human asking a question the Machine.
Output	Comments
Machine Text	The Text generated by Machine in response to human inputs.
Machine Speech	The Speech generated by Machine in response to human inputs.

Table 18 – I/O Data of Multimodal Question Answering

5.7.4 Functions of AI Modules of Multimodal Question Answering

Table 19 provides the functions of the Multimodal Question Answering Use Case.

Table 19 - Functions of AI Modules of Multimodal Question Answering

AIM	Function
Visual Scene Description	Extracts the Physical Object in the Visual Scene.

Object Identification	Identifies the Physical Object.	
Speech Recognition	Recognises Speech.	
Language Understanding	Extracts Meaning and refines Text from Recognised Text.	
Question Analysis	Extracts Intention from Text.	
Question Answering	Produces response of Machine to the query.	
Speech Synthesis (Text)	Synthesises Speech from Text.	

5.7.5 I/O Data of AI Modules of Multimodal Question Answering

The AI Modules of Multimodal Question Answering are given in *Table 20*.

AIM	Receives	Produces
Visual Scene Description	Input Video	Physical Object
Object Identification	Physical Object	Physical Object Identifier
Speech Recognition	Input Speech	Recognised Text
Language Understanding	Input Text or Recognised Text based on Input Selection	Refined Text Meaning
Question Analysis	Meaning	Intention
Question Answering	 Input or Recognised Text (based on Input Selection) Intention Meaning 	Machine Text
Speech Synthesis (Text)	Machine Text	Machine Speech

Table 20 – AI Modules of Multimodal Question Answering

5.7.6 JSON Metadata of Multimodal Question Answering

Specified in Annex 7 - AIW Metadata Chapter 6.

5.8 Unidirectional Speech Translation (UST)

5.8.1 Scope of Unidirectional Speech Translation

The goal of the Unidirectional Speech Translation (MMC-UST) Use Case is to translate speech segments expressed in a source language into a target language or to produce the textual version of the translated speech. If the desired output is speech, the user can specify whether their speech features (voice colour, emotional charge, etc.) should be preserved in the translated speech.

The flow of control is from Input Speech or Input Text to Translated Text, and then to Output Speech and Output Text. Depending on the value of Input Selection:

- 1. Input Text in Language A is translated into Translated Text in Language B and pronounced as Speech in Language B.
- 2. The Speech features (voice colour, emotional charge, etc.) in Language A are preserved in Language B.

5.8.2 Reference Architecture of Unidirectional Speech Translation

Figure 8 describes the input/output data, the AIMs and the data exchanged between AIMs.

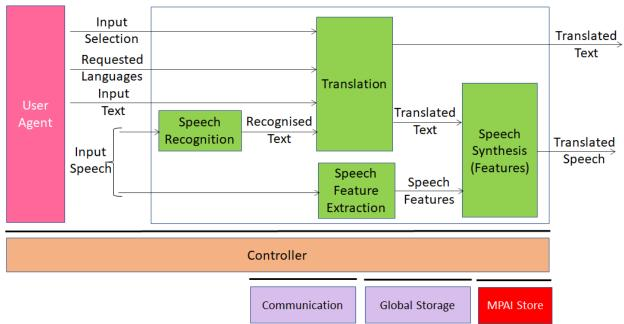


Figure 8 – Reference Model of Unidirectional Speech Translation (UST)

5.8.3 I/O Data of Unidirectional Speech Translation

The input and output data of the Unidirectional Speech Translation Use Case are:

Input	Comments
Input Selection	Determines whether:
	1. The input will be in Text or Speech
	2. The Input Speech features are preserved in the Output Speech.
Requested Languages	User-specified input Language (A) and output Language (B).
Input Speech	Speech produced in Language A by a human desiring translation into
	language B.
Input Text	Alternative textual source information to be translated into and pron-
	ounced in language B depending on the value of Input Selection.
Output	Comments
Translated Speech	Input Speech translated into language B preserving the Input Speech
	features in the Output Speech, depending on the value of Input Selec-
	tion.
Translated Text	Text of Input Speech or Input Text translated into language B, depend-
	ing on the value of Input Selection.

Table 21 – I/O Data of Unidirectional Speech Translation

5.8.4 Functions of AI Modules of Unidirectional Speech Translation

Table 22 gives the functions of Unidirectional Speech Translation AIMs.

AIM	Functions
Speech Recognition	Recognises Speech
Translation	Translates Recognised Text
Speech Feature Extraction	Extracts Speech Features
Speech Synthesis (Features)	Synthesises Translated Text adding Speech Features

 Table 22 – Functions of Unidirectional Speech Translation AI Modules

5.8.5 I/O Data of AI Modules of Unidirectional Speech Translation

The AI Modules of Unidirectional Speech Translation are given in Table 23.

AIM	Receives	Produces
Speech Recog- nition	Input Speech Segment	Recognised Text
Translation	 Input Text Recognised Text (Based on Input Selection) 	Translated Text
Speech Feature Extraction	Input Speech	Speaker-specific Speech Features (e.g., tones, intonation, intensity, pitch, emotion, speed).
Speech Synthe- sis (Features)	 Translated Text Speech Features (depend- ing on Input Selection) 	Produces Output Speech.

Table 23 – AI Modules of Unidirectional Speech Translation

5.8.6 JSON Metadata of Unidirectional Speech Translation

Specified in Annex 7 - AIW Metadata Chapter 7.

5.9 Bidirectional Speech Translation (BST)

5.9.1 Scope of Bidirectional Speech Translation

The goal of the Bidirectional Speech Translation (MMC-BST) Use Case is to support a conversation between two people, each speaking a different language. The machine translates each input speech segment into the selected language as speech or text. If the desired output is speech, users can specify whether their speech features (voice colour, emotional charge, etc.) should be preserved in the translated speech.

The flow of control (from Input Speech to Translated Text to Output Speech) is identical to that of the Unidirectional case. The difference is that, rather than one such flow, two flows are provided in two different channels – the first from language A to language B, and the second from language B to language A.

Depending on the value of Input Selection:

- 1. Input Text in Language A is translated into Translated Text in Language B and pronounced as Speech in Language B.
- 2. The Speech features (voice colour, emotional charge, etc.) in Language A are preserved in Language B.

The same applies for the Language-B-to-Language-A channel.

5.9.2 Reference Architecture of Bidirectional Speech Translation

Figure 9 depicts the AIMs and the data exchanged between AIMs.




Figure 9 – Reference Model of Bidirectional Speech Translation (BST)

5.9.3 I/O Data of Bidirectional Speech Translation

The input and output data of the Bidirectional Speech Translation Use Case are:

Input	Comments	
Input Selection	Determines whether the input will be Text or Speech.	
Requested languages	User-specified input language and output languages	
Input Speech1	Speech by human1 desiring spoken translation in the specified language.	
Input Text1	Alternative Input Text to be translated to the specified language.	
Input Speech2	Speech by human2 desiring spoken translation in the specified language.	
Input Text2	Alternative Input Text to be translated to the specified language.	
Output	Comments	
Output Speech1	Translated Speech of Speaker 1.	
Output Text1	Text of the translated Speech of Speaker 1.	
Output Speech2	Translated Speech of Speaker 2.	
Output Text2	Text of the translated Speech of Speaker 2.	

Table 24 – I/O Data of Bidirectional Speech Translation

5.9.4 Functions of AI Modules of Bidirectional Speech Translation

Table 25 gives the functions of Bidirectional Speech Translation AIMs.

Table 25 – Functions of Bidirectional Speech Translation AI Modules

AIM	Functions	
Speech Recognition	Recognises Speech	
Translation	Translates Recognised Text	
Speech Feature Extraction	Extracts Speech Features	
Speech Synthesis	Synthesises Translated Text adding Speech Features	
(Features)		

5.9.5 I/O Data of AI Modules of Bidirectional Speech Translation

Table 26 gives the I/O Data of the AI Modules.

AIM	Receives	Produces
Speech Recognition	1. Input Speech 1 Segment	1. Recognised Text 1
	2. Input Speech 2 Segment	2. Recognised Text 2.
Translation	1. Input Text 1 or Recognised Text 1	1. Translated Text 1
	2. Input Text 2 or Recognised Text 2	2. Translated Text 2.
	3. based on the value of Input Selection	
Speech Feature Ex-	1. Input Speech 1	1. Speech Features 1
traction	2. Input Speech 2	2. Speech Features 2.
Speech Synthesis	1. Translated Text 1 and	1. Translated Speech 1
(Features)	2. Translated Text 2 and Speech Features	3. Translated Speech 2
	3. Speech Features 1 and 2 based on Input	t
	Selection	

Table 26 – AI Modules of Bidirectional Speech Translation

5.9.6 JSON Metadata of Bidirectional Speech Translation

Specified in Annex 7 - AIW Metadata Chapter 8.

5.10 One-to-Many Speech Translation (MST)

5.10.1 Scope of One-to-Many Speech Translation

The goal of the One-to-Many Speech Translation (MMC-MST) Use Case is to enable one person speaking his or her language to broadcast to two or more audience members, each listening and responding in a different language, presented as speech or text. If the desired output is speech, users can specify whether their speech features (voice colour, emotional charge, etc.) should be preserved in the translated speech.

The flow of control (from Recognised Text to Translated Text to Output Speech) is identical to that of the Unidirectional case. However, rather than one such flow, multiple paired flows are provided – the first pair from language A to language B and B to A; the second from A to C and C to A; and so on.

Depending on the value of Input Selection (text or speech):

- 1. Input Text in Language A is translated into Translated Text in and pronounced as Speech of all Requested Languages.
- 2. The Speech features (voice colour, emotional charge, etc.) in Language A are preserved in all Requested Languages.

5.10.2 Reference Architecture of One-to-Many Speech Translation

Figure 10 depicts the AIMs and the data exchanged between AIMs.

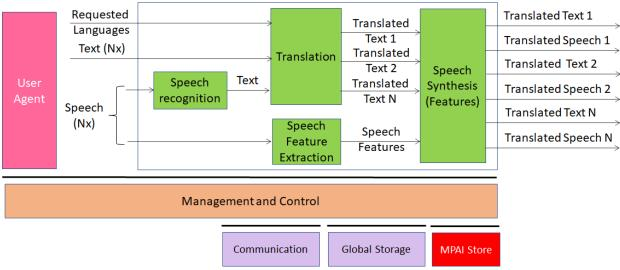


Figure 10 – Reference Model of One-to-Many Speech Translation (MST)

5.10.3 I/O Data of One-to-Many Speech Translation

The input and output data of the One-to-Many Speech Translation Use Case are:

Table 27 – I/O Data of One-to-Many Speech Translation

Input	Comments
Input Selection	Determines whether the input will be in Text or Speech.
Desired Languages	User-specified input language and translated languages
Input Speech	Speech produced by human desiring translation and interpretation in a
	specified set of languages.
Input Text	Alternative textual source information.
Output	Comments
Translated Speech	Speech translated into the Requested Languages.
Translated Text	Text translated into the Requested Languages.

5.10.4 Functions of AI Modules of One-to-Many Speech Translation

Table 28 gives the functions of One-to-Many Speech Translation AIMs.

AIM	Functions	
Speech Recognition	Recognises Speech	
Translation	Translates Recognised Text	
Speech Feature Extraction	Extracts Speech Features	
Speech Synthesis (Features)	Synthesises Translated Text adding Speech Features	

 Table 28 – Functions of One-to-Many Speech Translation AI Modules

5.10.5 I/O Data of AI Modules of One-to-Many Speech Translation

Table 29 gives the I/O Data of the AI Modules.

Table 29 – AI Modules of One-to-Many Speech Translation

AIM	Receives	Produces
Speech Recognition	Input Speech Segment	Recognised Text

Speech Feature Ex- traction	Input Speech	Speaker-specific Speech Features.
Translation	Text input	Translated Texts in the Requested Languages.
Speech Synthesis (Features)	 Translated Texts Speech Features (based on In- put Selection) 	Speech Segments in the Desired Languages.

5.10.6 JSON Metadata of One-to-Many Speech Translation

Specified in Annex 7 - AIW Metadata Chapter 9.

6 Composite AI Modules

Composite AIMs are AI Modules composed of multiple AI Modules. Several Use Cases of MPAI-MMC and other MPAI Technical Specifications use Composite AIMs. This Chapter specifies the Personal Status Extraction (PSE) Composite AIM using a format aligned with the one adopted for Uses Cases. Other Technical Specifications, such as Portable Avatar Format (MPAI-PAF) [3] and Object and Scene Description [6] specify other Composite AIMs used in this Technical Specification such as Personal Status Display and Visual Spatial Object Identification.

6.1 Personal Status Extraction (PSE)

Personal Status Extraction (PSE) is a composite AIM that extracts Cognitive State, Emotion, and Social Attitude called Factors conveyed by each of Text, Speech, Face, and Gesture, called Modalities, and provides an estimate of the Personal Status, intended as a combination of Factors. The Personal Status Composite AIM is used in MPAI-MMC and other Use Cases as a replacement for the combination of AIMs depicted in Figure 11. Note that the Personal Status Data Type need not convey information on all Factors and all Modalities.

6.1.1 Scope of Personal Status Extraction

Personal Status Extraction produces the estimate of the Personal Status of a human or an avatar by analysing each Modality in three steps:

- 1. *Data Capture* (e.g., characters and words, a digitised speech segment, the digital video containing the hand of a person, etc.).
- 2. *Descriptor Extraction* (e.g., pitch and intonation of the speech segment, thumb of the hand raised, the right eye winking, etc.).
- 3. Personal Status Interpretation (i.e., one of Emotion, Cognitive State, and Attitude).

An implementation may combine two or more of the AIMs implementing the steps.

6.1.2 Reference Architecture of Personal Status Extraction

Figure 11 depicts the Personal Status extraction process:

- 1. *Descriptors are extracted* from Text, Speech, Face Object, and Body Object. An AI Module upstream can provide Descriptors, depending on the value of the Input Selections, indicating to PSE whether a Modality or its Descriptors are used.
- 2. *Descriptors are interpreted* and the specific indicators of the Personal Status in the Text, Speech, Face, and Gesture Modalities are derived.
- 3. *Personal Status is obtained* by combining the estimates of different Modalities of the Personal Status.

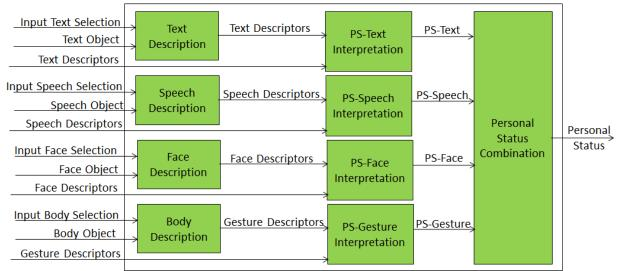


Figure 11 – Reference Model of Personal Status Extraction

Note that:

- 1. A Modality can be input into the Personal Status Extraction Composite AIM as a Modality or as Descriptors. Both Modality Descriptors have the same syntax and semantics. Text Descriptors are equivalent to Meaning. Gesture Description extracts Gesture Descriptors from Body Object. In the future other Descriptors may be extracted from Body Object.
- 2. An Implementation can combine, e.g., the Gesture Description and PS-Gesture Interpretation AIMs into one AIM, and directly provide PS-Gesture from a Body Object without exposing PS-Gesture Descriptors.

6.1.3 I/O Data of Personal Status Extraction

Table 30 gives the input/output data of Personal Status Extraction.

Input data	From	Comment
Input Text Selection	An external signal	Text/Descriptors selection
Text	Keyboard or AIM	Text or recognised speech.
Text Descriptors	An upstream AIM	
Input Speech Selection	An external signal	Speech/Descriptors selection
Speech	Microphone	Speech of human.
Speech Descriptors	An upstream AIM	
Input Face Selection	An external signal	Face/Descriptors selection
Face Object	Visual Scene Description	The face of the human.
Face Descriptors	An upstream AIM	
Input Gesture Selection	An external signal	Body/Descriptors selection
Body Object	Visual Scene Description	The body of the human
Gesture Descriptors	An upstream AIM	
Output data	То	Comments
Personal Status	A downstream AIM	For further processing

Table 30 – I/O data of Personal Status Extraction

6.1.4 Functions of AI Modules of Personal Status Extraction

Table 31 gives functions of the AIMs.

AIM	Modules	
Text Description	Extracts the Descriptors of Text.	
Speech Description	Extracts the Descriptors of Speech.	
Face DescriptionExtracts the Descriptors of Face.		
Gesture Description	Extracts the Descriptors of Body.	
PS-Text Interpretation	Interprets the Personal Status Descriptors of Text.	
PS-Speech Interpretation	Interprets the Personal Status Descriptors of Speech.	
PS-Face Interpretation	Interprets the Personal Status Descriptors of Face.	
PS-Gesture Interpretation	Interprets the Personal Status Descriptors of Body.	
Personal Status Combination	Produces the Personal Status.	

Table 31 - AI Modules of Personal Status Extraction

6.1.5 I/O Data of AI Modules of Personal Status Extraction

Table 32 gives the list of the AIMs with their functions.

AIM	Receives	Produces
Text Description	Text	Text Descriptors
Speech Description	Speech	Speech Descriptors
Face Description	Face Object	Face Descriptors
Gesture Description	Body Object	Gesture Descriptors
PS-Text Interpretation	PS-Text Descriptors	PS-Text
PS-Speech Interpretation	PS-Speech Descriptors	PS-Speech
PS-Face Interpretation	PS-Face Descriptors	PS-Face
PS-Gesture Interpretation	PS-Gesture Descriptors	PS-Gesture
Personal Status Combination	PS-Text	Personal Status
	PS-Speech	
	PS-Face	
	PS-Gesture	

Table 32 - AI Modules of Personal Status Extraction

6.1.6 JSON Metadata of Personal Status Extraction

Specified in Annex 7 - AIW Metadata Chapter 10.

6.2 Personal Status Display (PSD)

6.2.1 Scope of Personal Status Display

A Personal Status Display (PSD) is a Composite AIM receiving Text and Personal Status and generating a Portable Avatar producing Text and uttering Speech with the intended Personal Status while the avatar's Face and Gesture show the intended Personal Status. The Personal Status driving the avatar can be extracted from a human or can be synthetically generated by a machine as a result of its conversation with a human or another avatar. This Composite AIM is used in the Use Case figures of this document as a replacement for the combination of the AIMs depicted in Figure 12.

The full specification of Personal Status Display is provided by Portable Avatar Format (MPAI-ARA) [3].

6.2.2 Reference Architecture of Personal Status Display

Figure 12 represents the AIMs required to implement Personal Status Display.

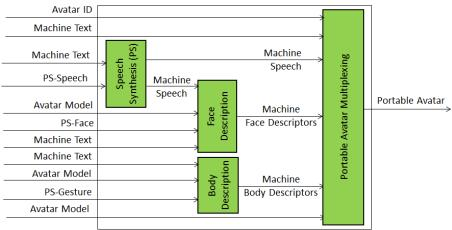


Figure 12 – Reference Model of Personal Status Display

The Personal Status Display operates as follows:

- 1. Avatar ID is the ID of the Portable Avatar.
- 2. Machine Text is synthesised as Speech using the Personal Status provided by PS-Speech.
- 3. Machine Speech and PS-Face are used to produce the Machine Face Descriptors.
- 4. PS-Gesture and Text are used for Machine Body Descriptors using the Avatar Model.
- 5. Portable Avatar Multiplexing produces the Portable Avatar.

6.2.3 I/O Data of Personal Status Display

Table 33 gives the input/output data of Personal Status Display.

Input data	From	Comment
Output Selection	Switch	PSD Avatar type
Text	Keyboard, upstream AIM	
PS-Speech	Personal Status Extractor or AIM	Personal Status of Speech
Avatar Model	From AIM or embedded	
PS-Face	Personal Status Extractor or AIM	Personal Status of Face
PS-Gesture	Personal Status Extractor or AIM	Personal Status of Gesture
Output data	То	Comments
Portable Avatar	Downstream AIM	

Table 33 – I/O data of Personal Status Display

6.3 Visual Spatial Object Identification (VOI)

6.3.1 Scope of Visual Spatial Object Identification

The purpose of the Spatial Object Identification AIM is to provide the Identifier of a Physical Object in an Environment with a plurality of Objects. The human indicates the intended object by pointing at it with a finger.

Object and Scene Description (MPAI-OSD) [6] provides the full specification of Visual Spatial Object Identification.

6.3.2 Reference Architecture of Visual Spatial Object Identification

Figure 13 depicts the AIM implementing the Spatial Object Identification AIM.

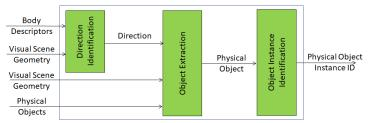


Figure 13 – Reference Model of the Visual Spatial Object Identification AIM

The workflow of Visual Spatial Object Identification unfolds as follows:

- 1. Direction Identification provides the (ϕ, θ) angles obtained by analysing the finger of the human.
- 2. Object Extraction uses the Visual Scene Geometry and the Direction to find the Object intersected by the line identified by (ϕ, θ) leaving the finger. It is assumed that one and only one Object is found.
- 3. Object Instance Identification provides the ID of the Object Instance.

6.3.3 Input/output data of Visual Spatial Object Identification

Table 34 gives the input/output data of Spatial Object Identification.

Input data	From	Comment
Body Descriptors	Visual Scene Description	There is a human pointing to an object
Physical Objects	Visual Scene Description	There are many scene objects
Scene Geometry	Visual Scene Description	Full description of the scene
Output data	То	Comments
Physical Object ID	Another AIM	Human points to one object only

<i>Table 34 – I/C</i>	data of Spati	ial Object Identificati	on
-----------------------	---------------	-------------------------	----

7 Data Formats

This Technical Specification specifies the Data Formats listed in *Table 35*. The reader is alerted that some data Formats are shared with the Context-based Audio Enhancement (MPAI-CAE) Standard [3]. At the current date, the specification of such data Formats is repeated verbatim in both Standards.

The first column gives the name of the data Format, the second the subsection where the data Format is specified and the third the Use Case(s) making use of it.

Name of Data Format	Subsection	Use Case
Media		
Audio File	7.1.1	ABV
		BST
		CAS
		CWE
		HCI
		MST
		UST

		VSV
Text	7.1.2	BST
Text	7.1.2	CWE
		MQA
		MST
x 7' 1		UST
Video	7.1.3	CWE
Video File	7.1.4	ARP
Descriptors		ADU
Audio Scene Descriptors	7.2.1	ABV
		HCI
Face Descriptors	7.2.2	ABV
		CWE
		HCI
		VSV
Gesture Descriptors	7.2.3	ABV
		CWE
		HCI
		VSV
Speech Descriptors	7.2.4	ABV
		CWE
		HCI
		VSV
Speech Features	7.2.5	UST
Text Descriptors	7.2.6	ABV
		CWE
		HCI
		VSV
Visual Scene Descriptors	7.2.7	ABV
-		CAS
		HCI
Personal Status		
Personal Status	7.3.2	ABV
		CAS
		HCI
Cognitive State	7.3.3	CAS
		HCI
		VSV
Emotion	7.3.4	ABV
	7.5.1	CWE
		HCI
		VSV
Social Attitude	7.3.5	CAS
	1.5.5	HCI
Miscellanea		
Instance Identifier	7.4.1	ABV
	/.4.1	CPS
		HCI
		псі

		MQA
Intention	7.4.2	MQA
Language Identifier	7.4.3	BST
		MST
		UST
Meaning	7.4.4	CAS
		CWE
		HCI
Spatial Attribute	7.4.5	CAS
		HCI
Query Format for Video of Faces KB	7.4.6	CWE

MPAI plans on creating a future specification that will contain all data Formats that are shared by more than one MPAI Technical Specification.

7.1 Media

7.1.1 Audio File

Audio data is packaged in a .wav file [10].

7.1.2 Text

The Format of Input Text, Output Text and Recognised Text is provided by ISO/IEC 10646 [9].

7.1.3 Video

Video satisfies the following specifications:

- 1. Pixel shape: square
- 2. Bit depth: 8 or 10 bits/pixel
- 3. Aspect ratio: 4/3 or 16/9
- 4. 640 < # of horizontal pixels < 1920
- 5. 480 < # of vertical pixels < 1080
- 6. Frame frequency 50-120 Hz
- 7. Scanning: progressive
- 8. Colorimetry: ITU-R BT709 or BT2020
- 9. Colour format: RGB or YUV
- 10. Compression:
 - 10.1. Uncompressed.
 - 10.2. If compressed, compression according to one of the following standards: MPEG-4 AVC [10], MPEG-H HEVC [13], MPEG-5 EVC [14].

7.1.4 Video File

The Format of a Video MP4 File Format [12].

7.2 Descriptors

7.2.1 Audio Scene Descriptors

Audio Scene Descriptors are specified in MPAI-CAE V2 [3].

7.2.2 Face Descriptors

Face Descriptors used by Personal Status Extraction are specified in MPAI-ARA V1 [3].

7.2.3 Gesture Descriptors

Gesture Descriptors used by Personal Status Extraction are specified in MPAI-ARA V1 [3].

7.2.4 Speech Descriptors

Speech Descriptors act as Speech Features defined in Personal Status Extraction.

7.2.5 Speech Features

Speech Features are digitally represented as follows.

7.2.5.1 Syntax

```
{
    "$schema":"http://json-schema.org/draft-07/schema",
    "definitions":{
       "SpeechFeatures":{
           "type":"object"
           "properties":{
               "pitch":{
                   "type":"real"
               },
"tone":{
                   "type": "ToneType"
               },
"intonation":[
                   {
                      "type_p":"pitch",
"type_s":"speed",
"type_i":"intensity"
                   }
              ],
"intensity":{
"type":"real"
               },
"speed":{
"=:/pe
                    "type":"real",
              },
"emotion":{
    "type":"EmotionType"
    -".{
               "type":"vector of floating point"
               }
           }
       }
   },
    "type":"object",
   "properties":{
    "primary":{
        "$ref":"#/definitions/SpeechFeatureType"
       },
"secondary":{
    "$ref":"#/definitions/SpeechFeatureType"
   }
}
{
   "$schema":"http://json-schema.org/draft-07/schema",
    "definitions":{
       "ToneType":{
"type":"object",
           "properties":{
"toneName":{
"type":"string"
               "type":"string"
               }
           }
       },
"type":"object",
```

```
"properties":{
    "primary":{
        "$ref":"#/definitions/ToneType"
    },
    "secondary":{
        "$ref":"#/definitions/ToneType"
    }
}
```

7.2.5.2 Semantics

Name	Definition
SpeechFeatures	Indicates characteristic elements extracted from the input speech, specifically pitch, tone, intonation, intensity, speed, emotion, and NNspeechFeatures.
NNSpeechFeatures	Indicates specifically neural-network-based characteristic elements extracted from the input speech by Neural Network
pitch	Indicates the fundamental frequency of Speech expressed as a real number indicating frequency as Hz (Hertz).
tone	Tone is a variation in the pitch of the voice while speaking expressed as human readable words as in <i>Table 36</i> .
ToneType	Indicates the Tone that the input speech carries.
intonation	A variation of the pitch, intensity and speed within a time period measured in seconds.
intensity	Energy of Speech expressed as a real number indicating dBs (decibel).
speed	Indicates the Speech Rate as a real number indicating specified lin- guistic units (e.g., Phonemes, Syllables, or Words) per second.
emotion	Indicates the Emotion that the input speech carries.
EmotionType	Indicates the Emotion that the input speech carries.
toneName	Specifies the name of a Tone.
toneSetName	Name of the Tone set which contains the Tone. Tone set is used as a baseline, but other sets are possible.

Note: The semantics of "tone" defines a basic set of elements characterising tone. Elements can be added to the basic set or new sets defined using the registration procedure defined in 7.3.

Table 36 – Basic Tones				
TONE CATEGORIES ADJEC- Semantics				
	TIVAL			
FORMALITY	formal	serious, official, polite		
	informal	everyday, relaxed, casual		
ASSERTIVENESS	assertive	certain about content		

	factual hesitant	neutral about content uncertain about content
REGISTER (per situation or use case)	conversational directive	appropriate to an informal speaking related to commands or requests for ac-
		tion

7.2.6 Text Descriptors

Meaning acts as Text Descriptors defined in Personal Status Extraction.

7.2.7 Visual Scene Descriptors

Visual Scene Descriptors are specified in MPAI-OSD [5].

7.3 Personal Status

7.3.1 Factors and Modalities

Personal Status is a data structure composed of three Personal Status Factors:

- 1. Emotion (such as "angry" or "sad").
- 2. Cognitive State (such as "surprised" or "interested").
- 3. Social Attitude (such as "polite" or "arrogant").

All these Factors can be expressed via several Personal Status *Modalities*: Text, Speech, Face, and Gestures. (Other Modalities, such as body posture, may be handled in future MPAI Versions.) Within a given Modality, the Factors can be analysed and interpreted via various *Descriptors*. For example, when expressed via Speech, the elements may be expressed through combinations of such features as prosody (pitch, rhythm, and volume variations); separable speech effects (such as degrees of voice tension, breathiness, etc.); and vocal gestures (laughs, sobs, etc.).

Each of the three Emotion, Cognitive State, and Social Attitude Factors is represented by a standard set of labels and associated semantics. For each of these Factors, two tables are provided:

- A Label Set Table containing descriptive labels relevant to the Factor in a three-level format:
- The CATEGORIES column specifies the relevant categories using nouns (e.g., "ANGER").
- The GENERAL ADJECTIVAL column gives adjectival labels for general or basic labels within a category (e.g., "angry").
- The SPECIFIC ADJECTIVAL column gives more specific (sub-categorised) labels in the relevant category (e.g., "furious").
- A *Label Semantics Table* providing the semantics for each label in the GENERAL ADJEC-TIVAL and SPECIFIC ADJECTIVAL columns of the Label Set Table. For example, for "angry" the semantic gloss is "emotion due to perception of physical or emotional damage or threat."

These sets have been compiled in the interests of basic cooperation and coordination among AIM submitters and vendors complemented by a procedure whereby AIM submitters may propose extended or alternate sets for their purposes.

An Implementer wishing to extend or replace a *Label Set Table* for one of the three Factors is requested to do the following:

- 1. Create a new *Label Set Table* where:
 - a. Proposed additions are clearly marked (in case of extension).
 - b. All the elements of the target Factor and levels (up to 3) are listed (in case of replacement).

- 2. Create a new Label Semantics Table where the semantics of elements of the target Factor is:
 - a. Added to the semantics of the existing target Factor (in case of extension).
 - b. Provided (in case of replacement).

The submitted semantics should have a level of detail comparable to the semantics given in the current *Label Semantics Table*.

3. Submit both tables to the MPAI Secretariat (secretariat@mpai.community).

The appropriate MPAI Development Committee will examine the proposed extension or replacement. Only the adequacy of the proposed new tables in terms of clarity and completeness will be considered. In case the new tables are not clear or complete, a revision of the tables will be requested.

The accepted External Factor Set will be identified as proposed by the submitter and reviewed by the appropriate MPAI Committee and posted to the MPAI web site.

The versioning system is based on a name – MPAI for MPAI-generated versions or "organisation name" for the proposing organisation – with a suffix m.n where m indicates the version and n indicated the subversion.

7.3.2 Personal Status Data

- 1. *Timestamp type* can either be:
- 1.1. Absolute time (A)
- 1.2. Relative time, i.e., time from the start of operation (R)
- 2. *Timestamp value* is as in CAE V1.
- 2.1. 18 values of Personal Status that include (see Table 37)
- 2.1.1. 6 cells for Emotion.
- 2.1.2. 6 cells for Cognitive State.
- 2.1.3. 6 cells for Social Attitude.

Table 37 - The table of (Factor, Modality) cells

		Modality					
		Version	Fused value	Text	Speech	Face	Gesture
or	Emotion	V.Emotion					
Factor	Cognitive State	V.Cognitive					
Н,	Social Attitude	V.Attitude					

- 3. The 18 values in the cells are represented as a vector of 18 values, 6 for each Factor:
- 3.1. The first value is the Version of Emotion/Cognitive State/Social Attitude (VE/VC/VA) represented as two fields:
- 3.1.1. Field 1: 2 digits of the Version of the MMC standard (e.g., "12", meaning version 1.2, is expressed as 2 bytes).
- 3.1.2. Field 2: The sequential number of the Factor dataset. Currently, there is one dataset given the number 1. New submissions will receive sequential numbers starting from 2, where the sequential number of the dataset is expressed with 1 byte).
- 3.2. The second value is the current default fused value of the Modality.
- 3.3. Followed by the 4 values of the Modality.
- 3.3.1. The value of Text
- 3.3.2. The value of Speech
- 3.3.3. The value of Face

- 3.3.4. The value of Gesture
- 3.4. The list of possible values of a Modality are (values are in bytes):
- 3.4.1. Value 0: unable to compute for any reason, or error, or no discernible value.
- 3.4.2. Value 1 up to the largest number of Factor values in the relevant Label Semantics Table.

Therefore, a value of Personal Status is represented by the following table. Timestamp, Emotion, Cognitive State, Social Attitude, and their Descriptors are present if the information is available.

Variable name	Code
Timestamp	Timestamp type
	Timestamp value
Emotion	Emotion version
	Fused Emotion value
	Text Emotion value
	Speech Emotion value
	Face Emotion value
	Gesture Emotion value
Cognitive State	Cognitive State version
	Fused Cognitive State value
	Text Cognitive State value
	Speech Cognitive State value
	Face Cognitive State value
	Gesture Cognitive State value
Social Attitude	Social Attitude version
	Fused Social Attitude value
	Text Social Attitude value
	Speech Social Attitude value
	Face Social Attitude value
	Gesture Social Attitude value

Table 38 – The variables composing the Personal Status

```
{
```

```
"required": ["Timestamp type"]
                                                }
                     percles : {
    "Fused emotion value": { "type": "number", "minimum": 0 },
    "Text emotion value": { "type": "number", "minimum": 0 },
    "Speech emotion value": { "type": "number", "minimum": 0 },
    "Face emotion value": { "type": "number", "minimum": 0 },
    "Gesture emotion value": { "type": "number", "minimum": 0 },
    "emotion version": {
        "type": "number", "minimum": 0 },
    "type": "number", "minimum": 0 },
    "Face emotion value": { "type": "number", "minimum": 0 },
    "enotion version": {
        "type": "number", "minimum": 0 },
    "type": "number", "minimum": 0 },
    "emotion version": {
        "type": "number", "minimum": 0 },
    "type:": "numbe
                                                                                    "type": "string",
"pattern": "^[A-Za-z]+-\\d+\\.\\d+$"
                                                                        3
                                                },
"anyOf": [
                                                                       /UT : [
{ "required": ["emotion version", "Fused emotion value"] },
{ "required": ["emotion version", "Text emotion value"] },
{ "required": ["emotion version", "Speech emotion value"] },
{ "required": ["emotion version", "Face emotion value"] },
{ "required": ["emotion version", "Gesture emotion value"] }
                                                ٦
                      operties : {
    "Fused cogstate value": { "type": "number", "minimum": 0 },
    "Text cogstate value": { "type": "number", "minimum": 0 },
    "Speech cogstate value": { "type": "number", "minimum": 0 },
    "Face cogstate value": { "type": "number", "minimum": 0 },
    "Gesture cogstate value": { "type": "number", "minimum": 0 },

                                                                        "cogstate version": {
    "type": "string",
    "pattern": "^[A-Za-z]+-\\d+\\.\\d+$"
                                                                        3
                                               },
"anyOf": [
_______
                                                                      { "required": ["cogstate version", "Fused cogstate value"] },
{ "required": ["cogstate version", "Text cogstate value"] },
{ "required": ["cogstate version", "Speech cogstate value"] },
{ "required": ["cogstate version", "Face cogstate value"] },
{ "required": ["cogstate version", "Gesture cogstate value"] }
                                                ٦
}.
                      "attitude": {
"type": "object",
                                                 "properties": {
                                                                      operties": {
    "Fused attitude value": { "type": "number", "minimum": 0 },
    "Text attitude value": { "type": "number", "minimum": 0 },
    "Speech attitude value": { "type": "number", "minimum": 0 },
    "Face attitude value": { "type": "number", "minimum": 0 },
    "Gesture attitude value": { "type": "number", "minimum": 0 },

                                                                        "attitude version": {
    "type": "string",
                                                                                    "pattern": "[A-Za-z]+-\d+\\d+\\d+\
                                                                        ľ
                                               },
"anyOf": [
"reg
                                                                       { "required": ["attitude version", "Fused attitude value"] },
{ "required": ["attitude version", "Text attitude value"] },
{ "required": ["attitude version", "Speech attitude value"] },
{ "required": ["attitude version", "Face attitude value"] },
{ "required": ["attitude version", "Gesture attitude value"] }
                                                ]
                 }
}.
,
"required" : ["cogstate"],
"required" : ["attitude"],
"required" : ["emotion"]
```

}

7.3.3 Cognitive State

Cognitive State is represented by the following Syntax and Semantics. Primary Cognitive State corresponds to General Adjectival and Secondary Cognitive State corresponds to Specific Adjectival in *Table 39*.

The Syntax and Semantics of Cognitive State are given by the following clauses.

7.3.3.1 Syntax

```
Cognitive State is represented by.
{
    "$schema":"http://json-schema.org/draft-07/schema",
    "definitions":{
        "cogstateType":{
    "type":"object"
            "properties":{
                 "cogstateDegree":{
    "enum": ["High", "Medium", "Low"]
                },
"cogstateName":{
    "type":"number"
                },
"cogstateSetName":{
    "type":"string"
                }
            }
        "properties":{
    "primary":{
        "$ref":"#/definitions/cogstateType"
            },
"secondary":{
    "$ref":"#/definitions/cogstateType"
        }
    }
```

7.3.3.2 Semantics

Name	Definition
cogstateType	Specifies the Cognitive State that the input carries.
cogstateDegree	Specifies the Degree of Cognitive State as one of "Low," "Me- dium," and "High."
cogstateName	Specifies the ID of a Cognitive State listed in <i>Table 42</i> .
cogstateSetName	Specifies the name of the Cognitive State set which contains the Cognitive State. Cognitive State set of <i>Table 42</i> is used as a baseline, but other sets are possible.

Table 39 gives the standardised three-level Basic Cognitive State Label Set.

Tuble 57 Busic Cognitive State Laber Set			
COGNITIVE CATEGORIES	GENERAL ADJECTIVAL	SPECIFIC ADJECTIVAL	
AROUSAL	aroused/excited/energetic	cheerful	
		playful	
		lethargic	

Table 39 – Basic Cognitive State Label Set

		sleepy
ATTENTION	attentive	expectant/anticipating
		thoughtful
		distracted/absent-minded
		vigilant
		hopeful/optimistic
BELIEF	credulous	sceptical
INTEREST	interested	fascinated
		curious
		bored
SURPRISE	surprised	astounded
		startled
UNDERSTANDING	comprehending	uncomprehending
		bewildered/puzzled

Table 40 provides the semantics for each label in the GENERAL ADJECTIVAL and SPECIFIC ADJECTIVAL columns above.

ID	Cognitive State	Meaning	
1	aroused/excited/ener-	cognitive state of alertness and energy	
2	getic	high degree of surprised	
2	astounded	high degree of surprised	
3	attentive	cognitive state of paying attention	
4	bewildered/puzzled	high degree of incomprehension	
5	bored	not interested	
6	cheerful	energetic combined with and communicating happiness	
7	comprehending	cognitive state of successful application of mental models to a situation	
8	credulous	cognitive state of conformance to mental models of a situation	
9	curious	interest due to drive to know or understand	
10	distracted/absent- minded	not attentive to present situation due to competing thoughts	
11	expectant/anticipating	attentive to (expecting) future event or events	
12	fascinated	high degree of interest	
13	interested	cognitive state of attentiveness due to salience or appeal to emo- tions or drives	
14	lethargic	not aroused	
15	playful	energetic and communicating willingness to play	
16	sceptical	not credulous	
17	sleepy	not aroused due to need for sleep	
18	surprised	cognitive state due to violation of expectation	
19	startled	surprised by a sudden event or perception	
20	surprised	cognitive state due to violation of expectation	
21	thoughtful	attentive to thoughts	
22	uncomprehending	not comprehending	

Table 40 – Basic Cognitive State Semantics Set

7.3.4 Emotion

The Syntax and Semantics of Emotion are given by the following clauses. Emotions are expressed vocally through combinations of prosody (pitch, rhythm, and volume variations); separable speech effects (such as degrees of voice tension, breathiness, etc.); and vocal gestures (laughs, sobs, etc.). Emotion is represented by the following Syntax and Semantics. Primary Emotion corresponds to General Adjectival and Secondary Emotion corresponds to Specific Adjectival in *Table 41*.

7.3.4.1 Syntax

```
Human Emotion is represented by.
{
    "$schema":"http://json-schema.org/draft-07/schema",
    "definitions":{
       "emotionType":{
    "type":"object",
           "properties":{
               "emotionDegree":{
"enum": ["High", "Medium", "Low"]
               },
"emotionName":{
    "."numbe"
                   "type":"number"
               },
"emotionSetName":{
    ""string"
                   "type":"string"
               }
           }
       "properties":{
           "primary":{
"$ref":"#/definitions/emotionType"
          },
"secondary":{
    "$ref":"#/definitions/emotionType"
       }
   }
```

7.3.4.2 Semantics

Name	Definition	
emotionType	Specifies the Emotion that the input carries.	
emotionDegree	Specifies the Degree of Emotion as one of "Low," "Medium," and "High."	
emotionName	Specifies the ID of an Emotion listed in <i>Table 42</i> .	
emotionSetName	Specifies the name of the Emotion set which contains the Emotion. Emotion set of <i>Table 42</i> is used as a baseline, but other sets are possible.	

Table 41 gives the standardised three-level Basic Emotion Set partly based on Paul Eckman [19].

ſ	EMOTION CATEGORIESGENERAL ADJECTIVAL		
	ANGER	angry	furious irritated

Table 41 – Basic Emotion Label Set

		frustrated
CALMNESS	calm	peaceful/serene
		resigned
DISGUST	disgusted	repulsed
FEAR	fearful/scared	terrified
		anxious/uneasy
HAPPINESS	happy	joyful
		content
		delighted
		amused
HURT	hurt	insulted/offended
	jealous	resentful/disgruntled
		bitter
PRIDE/SHAME	proud	guilty/remorseful/sorry
	ashamed	embarrassed
RETROSPECTION	nostalgic	homesick
SADNESS	sad	lonely
		grief-stricken
		depressed/gloomy
		disappointed

Table 42 provides the semantics for each label in the GENERAL ADJECTIVAL and SPECIFIC ADJECTIVAL columns above.

ID	ID Emotion		
ID	Emotion	Meaning	
1	amused	positive emotion combined with interest (cognitive state)	
2	angry	emotion due to perception of physical or emotional damage or threat	
3	anxious/uneasy	low or medium degree of fear, often continuing rather than instant	
4	ashamed	emotion due to awareness of violating social or moral norms	
5	bitter	persistently angry due to disappointment or perception of hurt or injury	
6	calm	relatively lacking emotion	
7	content	medium or low degree of happiness, continuing rather than instant	
8	delighted	high degree of happiness, often combined with surprise	
9	depressed/	high degree of sadness, continuing rather than instant, combined with	
	gloomy	lethargy (see AROUSAL)	
10	disappointed	sadness due to failure of desired outcome	
11	disgusted	emotion due to urge to avoid, often due to unpleasant perception or	
		disapproval	
12	embarrassed	shame due to consciousness of violation of social conventions	
13	fearful/scared	emotion due to anticipation of physical or emotional pain or other un-	
		desired event or events	
14	frustrated	angry due to failure of desired outcome	
15	furious	high degree of angry	
16	grief-stricken	sadness due to loss of an important social contact	
17	happy	positive emotion, often continuing rather than instant	
18	homesick	sad due to absence from home	
19	hurt	emotion due to perception that others have caused social pain or em-	
		barrassment	

 Table 42 - Basic Emotion Semantics Set

20	insulted/of-	emotion due to perception that one has been improperly treated socially	
	fended		
21	irritated	low or medium degree of angry	
22	jealous	emotion due to perception that others are more fortunate or successful	
23	joyful	high degree of happiness, often due to a specific event	
24	repulsed	high degree of disgusted	
25	lonely	sad due to insufficient social contact	
26	mortified	high degree of embarrassment	
27	nostalgic	emotion associated with pleasant memories, usually of long before	
28	peaceful/serene	calm combined with low degree of happiness	
29	proud	emotion due to perception of positive social standing	
30	resentful/dis-	emotion due to perception that one has been improperly treated	
	gruntled		
31	resigned	calm due to acceptance of failure of desired outcome, often combined	
		with low degree of sadness	
32	sad	negative emotion, often continuing rather than instant, often associated	
		with a specific event	
33	terrified	high degree of fear	

7.3.5 Social Attitude

Social Attitude is represented by the following Syntax and Semantics. Primary Social Attitude corresponds to General Adjectival and Secondary Social Attitude corresponds to Specific Adjectival in *Table 43*.

7.3.5.1 Syntax

```
{
    "$schema":"http://json-schema.org/draft-07/schema",
    "definitions":{
        "attitudeType":{
        "type":"object",
        "properties":{
        "attitudeDegree":{
        "attitudeName":{
        "type":"number"
        },
        "attitudeSetName":{
        "type":"string"
        }
     }
    }
    }
    /,
    "type":"object",
    "type":"object",
        "type":"string"
        }
     }
    /,
        "secondary":{
            "$ref":"#/definitions/attitudeType"
        }
     }
    }
}
```

7.3.5.2 Semantics

Name	Definition
attitudeType	Specifies the Social Attitude that the input carries.

Name	Definition
attitudeDegree	Specifies the Degree of Social Attitude as one of "Low," "Medium," and "High."
attitudeName	Specifies the ID of a Social Attitude listed in <i>Table 44</i> .
attitudeSetName	Specifies the name of the Social Attitude set which contains the So- cial Attitude. Social Attitude set of <i>Table 44</i> is used as a baseline, but other sets are possible.

Table 43 gives the standardised three-level Basic Social Attitude Set.

SOCIAL ATTITUDE	43 – Basic Social Attitude Label GENERAL	SPECIFIC
CATEGORIES	ADJECTIVAL	ADJECTIVAL
ACCEPTANCE	accepting	welcoming/inviting
	exclusive/cliquish	friendly
		unfriendly/hostile
AGREEMENT, DISAGREE-	like-minded	sarcastic
MENT	argumentative/disputatious	
AGGRESSION	aggressive	combative/belligerent
	peaceful	passive-aggressive
	submissive	mocking
APPROVAL, DISAP-	admiring/approving	awed
PROVAL	disapproving	contemptuous
	indifferent	-
ACTIVITY, PASSIVITY	assertive	controlling
	passive	permissive/lenient
COOPERATION	cooperative/agreeable	flexible
	uncooperative	subversive/undermining
		uncommunicative
		stubborn
		disagreeable
RESPONSIVENESS	responsive/demonstrative	enthusiastic
	emotional/passionate	unenthusiastic
	unresponsive/undemonstrative	passionate
	unemotional/detached	dispassionate
EMPATHY	empathetic/caring	sympathetic
	kind	merciful
	uncaring/callous	merciless/ruthless
		self-absorbed
		selfish/self-serving
		selfless/altruistic
		generous
EXPECTATION	optimistic	positive
	pessimistic	sanguine
		negative/defeatist
		cynical

Table 43 – Basic Social Attitude Label Set

EXTROVERSION, INTRO-	outgoing/extroverted	sociable
VERSION	uninhibited/unreserved	approachable
DEPENDENCE	dependent	helpless
	independent	1
MOTIVATION	motivated	inspired
	apathetic/indifferent	excited/stimulated
		discouraged/dejected
		dismissive
OPENNESS, TRUST	open	candid/frank
	honest/sincere	closed/distant
	reasonable	dishonest/deceitful
	trusting	responsible/trustworthy/de-
		pendable
		irresponsible
		distrustful
PRAISING, CRITICISM	laudatory	congratulatory
	critical	flattering
		belittling
RESENTMENT, FOR-	forgiving	understanding
GIVENESS	unforgiving/vindictive/spiteful/	petty
	vengeful	
SELF-PROMOTION	boastful	
	modest/humble/unassuming	
SELF-ESTEEM	conceited/vain	smug
	self-deprecating/self-effacing	
SOCIAL DOMINANCE, CONFIDENCE	arrogant confident	overconfident
CONFIDENCE	submissive	forward/presumptuous
SEXUALITY	submissive	brazen
SLAUALII I	lewd/bawdy/indecent	suggestive/risqué/naughty
	prudish/priggish	
SOCIAL RANK	polite/courteous/respectful	condescending/patroniz-
	rude/disrespectful	ing/snobbish
	commanding/domineering	pedantic
	pompous/pretentious	unaffected
	obedient	servile/obsequious
	rebellious/defiant	ser the obsequious
	recentions/ definiti	

Table 44 provides the semantics for each label in the GENERAL ADJECTIVAL and SPECIFIC ADJECTIVAL columns above.

ID	Social Attitude	Meaning
1	accepting	attitude communicating willingness to accept into relation-
		ship or group
2	admiring/approving	attitude due to perception that others' actions or results are
		valuable
3	aggressive	tending to physically or metaphorically attack
4	apathetic/indifferent	showing lack of interest

Table 44 – Basic Social Attitude Semantics Set

5	approachable	sociable and not inspiring inhibition
6	argumentative	tending to argue or dispute
7	arrogant	emotion communicating social dominance
8	assertive	taking active role in social situations
9	awed	approval combined with incomprehension or fear
10	belittling	criticising by understating victim's achievements, personal
10	bonttinig	attributes, etc.
11	boastful	tending to praise or promote self
12	brazen	high degree of forwardness/presumption
13	candid/frank	open in linguistic communication
14	closed/distant	not open
15	commanding/domineering	tending to assert right to command
16	combative/belligerent	high degree of aggression, often physical
17	communicative	evincing willingness to communicate as needed
18	conceited/vain	evincing undesirable degree of self-esteem
19	condescending/patroniz-	disrespectfully asserting superior social status, experience,
	ing/snobbish	knowledge, or membership
20	confident	attitude due to belief in own ability
20	congratulatory	wishing well related to another's success or good luck
22	contemptuous	high degree of disapproval and perceived superiority
23	controlling	undesirably assertive
24	cool	repressing outward reaction, often to indicate confidence or
21		dominance, especially when confronting aggression, panic,
		etc.
25	cooperative/agreeable	communicating willingness to cooperate
26	critical	attitude expressing disapproval
27	cynical	habitually negative, reflecting disappointment or disillu-
	5	sionment
28	dependent	evincing inability to function without aid
29	discouraged/dejected	unmotivated because goals or rewards were not achieved
30	disagreeable	not agreeable
31	disapproving	not approving
32	dishonest/deceitful/insin-	not honest
	cere	
33	dismissive	actively indicating lack of interest or motivation
34	distrustful	not trusting
35	emotional/passionate	high degree of responsiveness to emotions
36	empathetic/caring	interested in or vicariously feeling others' emotions
37	enthusiastic	high degree of positive response, especially to specific oc-
		currence
38	excited/stimulated	attitude indicating cognitive and emotional arousal
39	exclusive/cliquish	not welcoming into a social group
40	flattering	praising with intent to influence, often insincere
41	flexible	willing to adjust to changing circumstances or needs
42	forward/presumptuous	not observing norms related to intimacy or rank
43	forgiving	tending to forgive improper behaviour
44	friendly	welcoming or inviting social contact
45	generous	tending to give to others, materially or otherwise
46	guilty/remorseful/sorry	regret due to consciousness of hurting or damaging others

47	helpless	high degree of dependence
48	honest/sincere	tending to communicate without deception
49	independent	not dependent
50	indifferent	neither approving nor disapproving
51	inhibited/reserved/intro-	unable or unwilling to participate socially
	verted/withdrawn	Strate Finite S
52	inspired	motivated by some person, event, etc.
53	irresponsible	not responsible
54	kind	tending to act as motivated by empathy or sympathy
55	laudatory	praising
56	lewd/bawdy/indecent	evoking sexual associations in ways beyond social norms
57	like-minded	attitude expressing agreement
58	melodramatic	high or excessive degree of responsiveness or demonstra-
		tiveness
59	merciful	tending to avoid punishing others, often motivated by empa-
		thy or sympathy
60	merciless/ruthless	not merciful
61	mocking	communicating non-physical aggression, often by imitating
	_	a disapproved aspect of the victim
62	modest/humble/unassum-	not boastful
	ing	
63	motivated	communicating goal-directed emotion and cognitive state
64	negative/defeatist	expressing pessimism, often habitually
65	obedient	evincing tendency to obey commands
66	open	tending to communicate without inhibition
67	optimistic	tending to expect positive events or results
68	outgoing/extroverted/unin-	not inhibited
	hibited/unreserved	
69	passive	not assertive
70	passive-aggressive	covertly and non-physically aggressive
71	peaceful	not aggressive
72	pedantic	excessively displaying knowledge or academic status
73	permissive	allowing activity that social norms might restrict
74	pessimistic	tending to expect negative events or results
75	petty	unforgiving concerning small matters
76	polite/courteous/respectful	tending to respect social norms
77	pompous/pretentious	excessively displaying social rank, often above actual status
78	positive	expressing optimism, often habitually
79	prudish/priggish	expressing disapproval of even minor social transgressions,
		especially related to sex
80	reasonable	evincing willingness to resolve issues through reasoning
81	rebellious/defiant	evincing unwillingness to obey
82	responsible/trustwor-	evincing characteristics or behaviour that encourage trust
	thy/dependable	
83	responsive/demonstrative	tending to outwardly react to emotions and cognitive states,
		often as prompted by others
84	rude/disrespectful	not polite or respectful
85	sanguine	low degree of optimism, often expressed calmly

86	sarcastic	communicating disagreement by pretending agreement in an
		obviously insincere manner
87	seductive	communicating interest in sexual or related contact
88	self-absorbed	not empathetic due to excessive interest in self
89	self-deprecating/self-effac-	tending to criticize, or fail to praise or promote, self
	ing	
90	selfish/self-serving	not generous due to excessive interest in own benefit
91	selfless/altruistic	tending to act for others' benefit, sometimes exclusively
92	servile/obsequious	excessively and demonstrably obedient
93	shy	low degree of social inhibition
94	smug	evincing undesirable degree of self-esteem related to per- ceived triumph
95	stubborn	unwilling to change one's mind or behaviour
96	sociable	comfortable in social situations
97	submissive	tending to submit to social dominance
98	subversive/undermining	communicating intention to work against a victim's goals
99	suggestive/risqué/naughty	evoking sexual associations within social norms
100	supportive	communicating willingness to support as needed
101	sympathetic	empathetic related to others' hurt or suffering
102	trusting	tending to trust others
103	unaffected	not pompous
104	uncaring/callous	not empathetic or caring
105	uncommunicative	not communicative
106	uncooperative	not cooperative
107	understanding	forgiving due to ability to understand motivations
108	unemotional/dispassion- ate/detached	not emotional, even when emotion is expected
109	unenthusiastic	not enthusiastic
110	unfriendly/hostile	not friendly
111	unresponsive/undemon-	not responsive or demonstrative
	strative	
112	welcoming/inviting	high degree of acceptance with emotional warmth

7.4 Miscellanea

7.4.1 Instance Identifier

Instance is an element of a set of entities – Physical Objects, users etc. – belonging to some levels in a hierarchical classification (taxonomy).

The syntax and semantics of Instance Identifier are specified below.

7.4.1.1 Syntax

```
{
   "$schema":"http://json-schema.org/draft-07/schema",
   "title":"InstanceIdentifier",
   "type":"object",
   "properties":{
        "InstanceLabel":{
            "type":"string"
        },
        "LabelConfidenceLevel":{
            "type":"number",
            "minimum":0,
            "maximum":1
```

```
},
    "Classification":{
        "type":"array",
        "items":{
            "type":"string"
        }
     },
     "ClassificationConfidenceLevel":{
        "type":"number",
        "minimum":0,
        "maximum":1
     }
    },
    "required":[
        "InstanceLabel",
        "LabelConfidenceLevel",
        "Classification",
        "Classification",
        "ClassificationConfidenceLevel"
]
```

7.4.1.2 Semantics

Name	Definition
InstanceIdentifier	Provides the identifier of the Instance.
InstanceLabel	Describes the Instance identified by In- stanceIdentifier.
LabelConfidenceLevel	Indicates the confidence level of the associa- tion between InstanceLabel and the Instance.
Classification	Describes the taxonomy inferred for the In- stance.
ClassificationConfidenceLevel	Indicates the confidence level of the associa- tion between Classification and the Instance.

7.4.2 Intention

Intention, is the result of Question Analysis AIM. It consists of the following elements:

- qtopic
- qfocus
- qLAT
- qSAT

7.4.2.1 Syntax

```
{
    "$schema":"http://json-schema.org/draft-07/schema",
    "definitions":{
        "Intention":{
            "type":"object",
            "properties":{"qtopic":{"type":"string"}, "qfocus":{"type":"string"},
            "qLAT":{"type":"string"}, "qSAT":{ "type":"string"},
        }
    },
    "type":"object",
    "properties":{"primary":{"$ref":"#/definitions/intention"}, "secondary":{"$ref":"#/defini-
tions/intention" }
    }
}
```

Name	Definition
Intention	Provides abstracts of Intention of User Question using properties: qtopic, qfo- cus, qLAT, qSAT and qdomain
qtopic	Indicates the topic of the question. Question topic is the object or event that the question is about.
	Ex. of Qtopic is King Lear in "Who is the author of King Lear?".
qfocus	Indicates the focus of the question, which is the part of the question that, if replaced by the answer, makes the question a stand-alone statement. Ex. What, where, who, what policy. Which river, etc. Example.
	Question: Who is the president of USA? (The word "Who" is the focus of the question and it will be replaced by "Biden" in the Answer.) Answer: Biden is the president of USA.
qLAT	Indicates the lexical answer type of the question.
qSAT	Indicates the semantic answer type of the question. QSAT corresponds to Named Entity type of the language analysis results.
qdomain	Indicates the domain of the question such as "science", "weather", "history". Ex. Who is the third king of Yi dynasty in Korea? (qdomain: history)

The following example shows the question analysis result of the user's question, "Who is the author of King Lear?" The question analysis result in the example shows that the domain of the question is "Literature," the topic of the question is "King Lear", and the focus of the question is "Who."

The following example shows the result of the analysed question of "How do you make Kimchi?" The question analysis result in the example shows that the domain of the question is "Cooking", the topic of the question is "Kimchi", the focus of the question is "how".

```
{
    "intention":[
        {
            "qdomain":"Cooking",
            "qtopic":"Kimchi",
            "qfocus":"How ",
            "qLAT":"cooking method ",
            "qSAT":"method "
        }
    ]
}
```

7.4.3 Language Preference

Language preference is expressed by two characters as specified by [8].

7.4.4 Meaning

This subclause specifies data formats to describe meaning which is the result of natural language analysis. The "meaning" consists of the following elements.

- POS_tagging
- NE_tagging
- Dependency_tagging
- SRL_tagging

7.4.4.1 Syntax

```
{
    "$schema":"http://json-schema.org/draft-07/schema",
    "definitions":{
       "meaning":{
"type":"object",
           "properties":{
               "POS_tagging":{
                  "POS_tagging_set":{
                      "type":"string"
                  },
" POS_tagging_result":{
                      "type":"string"
                  }
              "NE_tagging_set":{
"type":"string"
                  },
" NE_tagging_result":{
    "type":"string"
                  }
              "dependency_tagging_set":{
"type":"string"
                  "dependency_tagging_result":{
    "type":"string"
                  }
              },
"SRL_tagging":{
    "SRL_tagging"

                    SRL_tagging_set":{
"type":"string"
                  },
" SRL_tagging_result":{
                      "type":"string"
                  }
              }
           }
       "properties":{
"primary":{
              "$ref":"#/definitions/meaning"
          },
"secondary":{
"$ref":"#/definitions/meaning"
      }
   }
}
```

Name	Definition
Meaning	Provides an abstract of description of natural language anal- ysis results.
POS_tagging	Indicates POS tagging results including information on the POS tagging set and tagged results of the User question. POS: Part of Speech such as noun, verb, etc.
NE_tagging	Indicates NE tagging results including information on the NE tagging set and tagged results of the User question. NE: Named Entity such as Person, Organisation, Fruit, etc.
dependency_tagging	Indicates dependency tagging results including information on the dependency tagging set and tagged results of the User question. Dependency indicates the structure of the sen- tence such as subject, object, head of the relation, etc.
SRL_tagging	Indicates SRL (Semantic Role Labelling) tagging results in- cluding information on the SRL tagging set and tagged re- sults of the User question. SRL indicates the semantic struc- ture of the sentence such as agent, location, patient role, etc.

7.4.4.2 Semantics

7.4.5 Spatial Attitude

Spatial Attitude is specified in MPAI-OSD V1 [5].

7.4.6 Query Format of Video of Faces KB

Data Specification: All faces in the Video of Faces KB shall be aligned. Input: Emotion.

Output: Video File of a human face.

Annex 1 - MPAI Basics (Informative)

1 General

In recent years, Artificial Intelligence (AI) and related technologies have been introduced in a broad range of applications affecting the life of millions of people and are expected to do so much more in the future. As digital media standards have positively influenced industry and billions of people, so AI-based data coding standards are expected to have a similar positive impact. In addition, some AI technologies may carry inherent risks, e.g., in terms of bias toward some classes of users or application domains making the need for standardisation more important and urgent than ever.

The above considerations have prompted the establishment of the international, unaffiliated, notfor-profit Moving Picture, Audio and Data Coding by Artificial Intelligence (MPAI) organisation with the mission to develop *AI-enabled data coding standards* to enable the development of AIbased products, applications, and services.

2 Governance of the MPAI Ecosystem

The technical foundations of the MPAI Ecosystem are currently provided by the Governance of the MPAI Ecosystem [1] developed and maintained by MPAI:

- 1. Technical Specification.
- 2. Reference Software Specification.
- 3. Conformance Testing Specification.
- 4. Performance Assessment Specification.
- 5. Technical Report

An MPAI Standard is a collection of a variable number of the 5 document types.

Figure 14 depicts the MPAI ecosystem operation for conforming MPAI implementations.

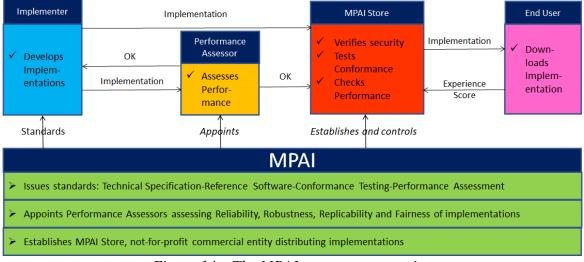


Figure 14 – The MPAI ecosystem operation

Technical Specification: Governance of the MPAI Ecosystem [1] identifies the following roles in the MPAI Ecosystem:

MPAI	Publishes Standards.
	Establishes the not-for-profit MPAI Store.
	Appoints Performance Assessors.
Implementers	Submit Implementations to Performance Assessors.
	Submit Implementations to the MPAI Store.
Performance	Inform Implementation submitters and the MPAI Store if Implementation Per-
Assessors	formance is acceptable.
MPAI Store	Assign unique ImplementerIDs (IID) to Implementers in its capacity as Imple-
	menterID Registration Authority (IIDRA) ¹ .
	Verifies security and Tests Conformance of Implementations.
Users	Download Implementations and report their experience to the MPAI Store.

Table 45 - Roles in the MPAI Ecosystem

3 AI Framework

MPAI develops standards in compliance with a rigorous process [16] pursuing the following policies:

- 5. Be friendly to the AI context but, to the extent possible, agnostic to the technology AI or Data Processing used in an implementation.
- 6. Be attractive to different industries, end users, and regulators.
- 7. Address three levels of standardisation any of which an implementer can freely decide to adopt:
 - a. Data types, i.e., the data exchanged by systems.
 - b. Components called AI Modules (AIM).
 - c. Connected components called AI Workflows (AIW).
- 8. Specify the data exchanged by components with a clear semantic to the extent possible.

Technical Specification: AI Framework (MPAI-AIF) V2 enables dynamic configuration, initialisation, and control of AIWs in a standard environment called AI Framework (AIF). *Figure 15* depicts the AI Framework.

MPAI Application Standards normatively specify the Syntax and Semantics of the input and output data and the Function of the AIW and the AIMs, and the Connections between and among the AIMs of an AIW.

Thus, users can exercise AIWs that are both proprietary or standardised by MPAI – i.e., with standard functions and interfaces, with an explicit computing workflow. Developers can compete in providing AIMs with standard functions and interfaces that may have improved performance compared to other implementations. AIMs can execute data processing or Artificial Intelligence algorithms and can be implemented in hardware, software, or hybrid hardware/software.

¹ At the time of publication of this Technical Report, the MPAI Store was assigned as the IIDRA.

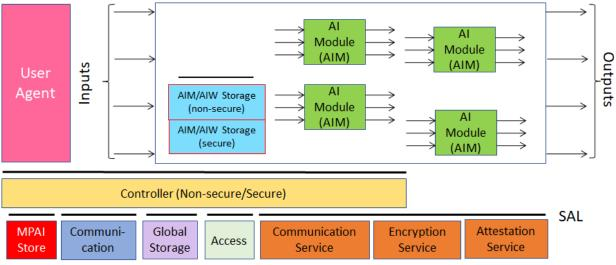


Figure 15 - The AI Framework (MPAI-AIF) V2 Reference Model

An AIW is defined by its Function and input/output Data and by its AIM topology. Likewise, an AIM is defined by its Function and input/output Data. MPAI standards are silent on the technology used to implement the AIM which may be based on AI or data processing, and implemented in software, hardware or hybrid software and hardware technologies.

AIW and its AIMs may have 3 interoperability levels:

Level 1 – Proprietary and satisfying the MPAI-AIF Standard.

Level 2 – Specified by an MPAI Application Standard.

Level 3 – Specified by an MPAI Application Standard and certified by a Performance Assessor.

4 Audio-Visual Scene Description

The ability to describe (i.e., digitally represent) an audio-visual scene is a key requirement of several MPAI Technical Specifications and Use Cases. MPAI has developed Technical Specification: Context-based Audio Enhancement (MPAI-CAE) [4] that includes Audio Scene Descriptors and uses a subset of Graphics Language Transmission Format (gITF) [7] to describe a visual scene.

Audio Scene Description is a Composite AI Module (AIM) specified by Technical Specification: Context-based Audio Enhancement (MPAI-CAE) [4]. The position of an Audio Object is defined by Azimuth, Elevation, Distance.

The Composite AIM and its composing AIMs are depicted in Figure 21.

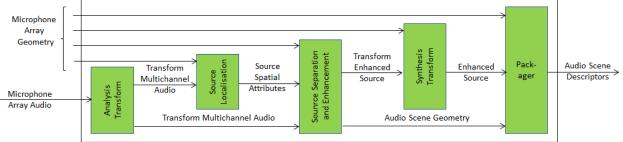


Figure 16 - The Audio Scene Description Composite AIM

4.1 Visual Scene Descriptors

MPAI uses a subset of Graphics Language Transmission Format (glTF) [7] to describe a visual scene.

5 Avatar-Based Videoconference

Technical Report: Avatar-Based Videoconference (MPAI-ARA) specifies AIWs and AIMs of a Use Case where geographically distributed humans hold a videoconference represented by their avatars. Figure 17 depicts the components of the system supporting the conference of a group of humans participating through avatars having their visual appearance and uttering the participants' real voice.

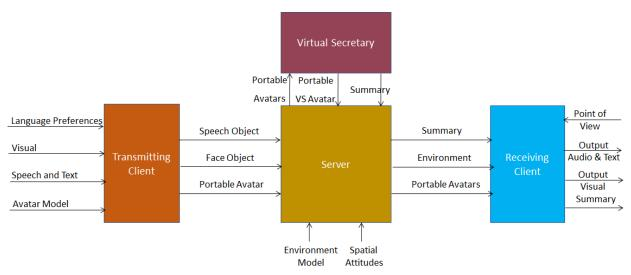


Figure 17 – Avatar-Based Videoconference end-to-end diagram

Figure 18 contains the reference architectures of the four AW Workflows constituting the Avatar-Based Videoconference: Client (Transmission side), Server, Virtual Secretary, and Client (Receiving side).

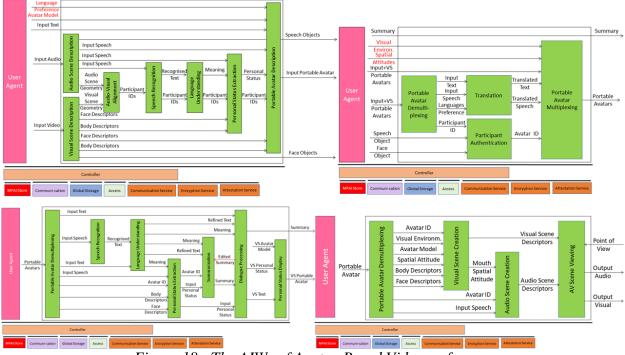
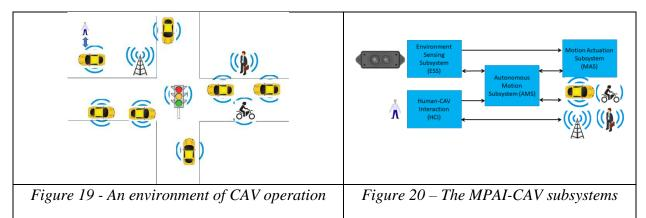


Figure 18 - The AIWs of Avatar-Based Videoconference

6 Connected Autonomous Vehicle

MPAI defines a Connected Autonomous Vehicle (CAV), as a physical system that:

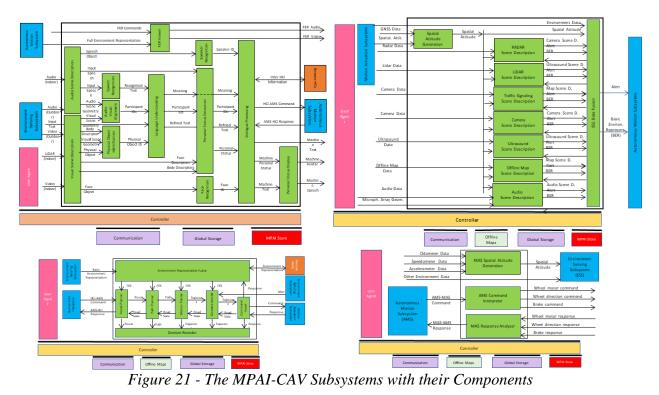
- 1. Converses with humans by understanding their utterances, e.g., a request to be taken to a destination.
- 2. Acquires information with a variety of sensors on the physical environment where it is located or traverses like the one depicted in *Figure 19*.
- 3. Plans a Route enabling the CAV to reach the requested destination.
- 4. Autonomously reaches the destination by:
- 4.1. Moving in the physical environment.
- 4.2. Building Digital Representations of the Environment.
- 4.3. Exchanging elements of such Representations with other CAVs and CAV-aware entities.
- 4.4. Making decisions about how to execute the Route.
- 4.5. Acting on the CAV motion actuation to implement the decisions.



MPAI believes in the capability of standards to accelerate the creation of a global competitive CAV market and has published Technical Specification: Connected Autonomous Vehicle (MPAI-CAV) – Architecture that includes (see *Figure 20*):

1. A CAV Reference Model broken down into four Subsystems.

- 2. The Functions of each Subsystem.
- 3. The Data exchanged between Subsystems.
- 4. A breakdown of each Subsystem in Components of which the following is specified:
- 4.1. The Functions of the Components.
- 4.2. The Data exchanged between Components.
- 4.3. The Topology of Components and their Connections.
- 5. Subsequently, Functional Requirements of the Data exchanged.
- 6. Eventually, standard technologies for the Data exchanged.



Subsystems are implemented as AI Workflows and Components as AI Modules according to Technical Specification: AI Framework (MPAI-AIF) [2].

Annex 2 - MPAI-wide terms and definitions

The Terms used in this standard whose first letter is capital and are not already included in *Table 1* are defined in Table 46. To concentrate in one place all the Terms that are composed of a common name followed by other words (e.g., the word Data <u>followed</u> by one of the words Format, Type, or Semantics), the definition given to a Terms preceded by a dash "-" applies to a Term composed by that Term without the dash preceded by the Term that precedes it in the column without a dash.

Term	Definition
Access	Static or slowly changing data that are required by an application such as
	domain knowledge data, data models, etc.
AI Framework	The environment where AIWs are executed.
(AIF)	
AI Model (AIM)	A data processing element receiving AIM-specific Inputs and producing
	AIM-specific Outputs according to according to its Function. An AIM may be an aggregation of AIMs.
AI Workflow	A structured aggregation of AIMs implementing a Use Case receiving
(AIW)	AIW-specific inputs and producing AIW-specific outputs according to the AIW Function.
Application Stand- ard	An MPAI Standard designed to enable a particular application domain.
Channel	A connection between an output port of an AIM and an input port of an AIM. The term "connection" is also used as synonymous.
Communication	The infrastructure that implements message passing between AIMs.
Component	One of the 7 AIF elements: Access, Communication, Controller, Internal
Ĩ	Storage, Global Storage, Store, and User Agent
Composite AIM	An AIM aggregating more than one AIM.
Component	One of the 7 AIF elements: Access, Communication, Controller, Internal Storage, Global Storage, Store, and User Agent
Conformance	The attribute of an Implementation of being a correct technical Implem-
Comornance	entation of a Technical Specification.
- Testing	The normative document specifying the Means to Test the Conformance
6	of an Implementation.
- Testing Means	Procedures, tools, data sets and/or data set characteristics to Test the
C	Conformance of an Implementation.
Connection	A channel connecting an output port of an AIM and an input port of an
<u>Canata 11 au</u>	AIM.
Controller	A Component that manages and controls the AIMs in the AIF, so that
Data	they execute in the correct order and at the time when they are needed
Data	Information in digital form.
- Format	The standard digital representation of Data.
- Type	An instance of Data with a specific Data Format.
- Semantics	The meaning of Data.
Descriptor	Coded representation of a text, audio, speech, or visual feature.
Digital Representa-	Data corresponding to and representing a physical entity.
tion	

Table 46 - MPAI-wide Terms

Ecosystem	The ensemble of actors making it possible for a User to execute an ap-
•	plication composed of an AIF, one or more AIWs, each with one or more
	AIMs potentially sourced from independent implementers.
Explainability	The ability to trace the output of an Implementation back to the inputs
1 2	that have produced it.
Fairness	The attribute of an Implementation whose extent of applicability can be
	assessed by making the training set and/or network open to testing for
	bias and unanticipated results.
Function	The operations effected by an AIW or an AIM on input data.
Global Storage	A Component to store data shared by AIMs.
AIM/AIW Storage	A Component to store data of the individual AIMs.
Identifier	A name that uniquely identifies an Implementation.
Implementation	1. An embodiment of the MPAI-AIF Technical Specification, or
Implementation	2. An AIW or AIM of a particular Level (1-2-3) conforming with a Use
	Case of an MPAI Application Standard.
Implementer	A legal entity implementing MPAI Technical Specifications.
ImplementerID	A unique name assigned by the ImplementerID Registration Authority
(IID)	to an Implementer.
ImplementerID	The entity appointed by MPAI to assign ImplementerID's to Implement-
Registration Au-	ers.
thority (IIDRA)	
Instance ID	Instance of a class of Objects and the Group of Objects the Instance be-
	longs to.
Interoperability	The ability to functionally replace an AIM with another AIW having the
interoperatinity	same Interoperability Level
- Level	The attribute of an AIW and its AIMs to be executable in an AIF Imple-
	mentation and to:
	1. Be proprietary (Level 1)
	 Deproprietary (Level 1) Pass the Conformance Testing (Level 2) of an Application Standard
	3. Pass the Performance Testing (Level 3) of an Application Standard.
Knowledge Base	Structured and/or unstructured information made accessible to AIMs via
Kilowiedge Duse	MPAI-specified interfaces
Message	A sequence of Records transported by Communication through Chan-
Message	nels.
Normativity	The set of attributes of a technology or a set of technologies specified by
ronnanvity	the applicable parts of an MPAI standard.
Performance	The attribute of an Implementation of being Reliable, Robust, Fair and
1 errormanee	Replicable.
- Assessment	The normative document specifying the Means to Assess the Grade of
7 issessment	Performance of an Implementation.
- Assessment	Procedures, tools, data sets and/or data set characteristics to Assess the
Means	Performance of an Implementation.
- Assessor	An entity Assessing the Performance of an Implementation.
Profile	A particular subset of the technologies used in MPAI-AIF or an AIW of
	an Application Standard and, where applicable, the classes, other subsets,
	options and parameters relevant to that subset.
Record	
	A data structure with a specified structure
Reference Model	The AIMs and theirs Connections in an AIW.

Reference Software	A technically correct software implementation of a Technical Specifica-		
Reference Software	tion containing source code, or source and compiled code.		
Reliability	The attribute of an Implementation that performs as specified by the Ap-		
Rendonity	plication Standard, profile, and version the Implementation refers to, e.g.,		
	within the application scope, stated limitations, and for the period of time		
	specified by the Implementer.		
Replicability	The attribute of an Implementation whose Performance, as Assessed		
Replicability	a Performance Assessor, can be replicated, within an agreed level, by		
	another Performance Assessor.		
Robustness	The attribute of an Implementation that copes with data outside of the		
10000500055	stated application scope with an estimated degree of confidence.		
Scope	The domain of applicability of an MPAI Application Standard		
Service Provider	An entrepreneur who offers an Implementation as a service (e.g., a rec-		
	ommendation service) to Users.		
Standard	A set of Technical Specification, Reference Software, Conformance		
	Testing, Performance Assessment, and Technical Report of an MPAI ap-		
	plication Standard.		
Technical Specifica-	(Framework) the normative specification of the AIF.		
tion	(Application) the normative specification of the set of AIWs belonging		
	to an application domain along with the AIMs required to Implement the		
	AIWs that includes:		
	1. The formats of the Input/Output data of the AIWs implementing the		
	AIWs.		
	2. The Connections of the AIMs of the AIW.		
	3. The formats of the Input/Output data of the AIMs belonging to the		
	AIW.		
Testing Laboratory	A laboratory accredited to Assess the Grade of Performance of Imple-		
	mentations.		
Time Base	The protocol specifying how Components can access timing information		
Topology	The set of AIM Connections of an AIW.		
Use Case	A particular instance of the Application domain target of an Application		
TT	Standard.		
User	A user of an Implementation.		
User Agent	The Component interfacing the user with an AIF through the Controller		
Version Zero Trust	A revision or extension of a Standard or of one of its elements.		
Zero Trust	A cybersecurity model primarily focused on data and service protection that assumes no implicit trust		
	that assumes no implicit trust.		

Annex 3 - Notices and Disclaimers Concerning MPAI Standards (Informative)

The notices and legal disclaimers given below shall be borne in mind when <u>downloading</u> and using approved MPAI Standards.

In the following, "Standard" means the collection of four MPAI-approved and <u>published</u> documents: "Technical Specification", "Reference Software" and "Conformance Testing" and, where applicable, "Performance Testing".

Life cycle of MPAI Standards

MPAI Standards are developed in accordance with the <u>MPAI Statutes</u>. An MPAI Standard may only be developed when a Framework Licence has been adopted. MPAI Standards are developed by especially established MPAI Development Committees who operate on the basis of consensus, as specified in Annex 1 of the <u>MPAI Statutes</u>. While the MPAI General Assembly and the Board of Directors administer the process of the said Annex 1, MPAI does not independently evaluate, test, or verify the accuracy of any of the information or the suitability of any of the technology choices made in its Standards.

MPAI Standards may be modified at any time by corrigenda or new editions. A new edition, however, may not necessarily replace an existing MPAI standard. Visit the <u>web page</u> to determine the status of any given published MPAI Standard.

Comments on MPAI Standards are welcome from any interested parties, whether MPAI members or not. Comments shall mandatorily include the name and the version of the MPAI Standard and, if applicable, the specific page or line the comment applies to. Comments should be sent to the <u>MPAI Secretariat</u>. Comments will be reviewed by the appropriate committee for their technical relevance. However, MPAI does not provide interpretation, consulting information, or advice on MPAI Standards. Interested parties are invited to join MPAI so that they can attend the relevant Development Committees.

Coverage and Applicability of MPAI Standards

MPAI makes no warranties or representations of any kind concerning its Standards, and expressly disclaims all warranties, expressed or implied, concerning any of its Standards, including but not limited to the warranties of merchantability, fitness for a particular purpose, non-infringement etc. MPAI Standards are supplied "AS IS".

The existence of an MPAI Standard does not imply that there are no other ways to produce and distribute products and services in the scope of the Standard. Technical progress may render the technologies included in the MPAI Standard obsolete by the time the Standard is used, especially in a field as dynamic as AI. Therefore, those looking for standards in the Data Compression by Artificial Intelligence area should carefully assess the suitability of MPAI Standards for their needs.

IN NO EVENT SHALL MPAI BE LIABLE FOR ANY DIRECT, INDIRECT, INCIDENTAL, SPECIAL, EXEMPLARY, OR CONSEQUENTIAL DAMAGES (INCLUDING, BUT NOT LIMITED TO: THE NEED TO PROCURE SUBSTITUTE GOODS OR SERVICES; LOSS OF USE, DATA, OR PROFITS; OR BUSINESS INTERRUPTION) HOWEVER CAUSED AND ON ANY THEORY OF LIABILITY, WHETHER IN CONTRACT, STRICT LIABILITY, OR TORT (INCLUDING NEGLIGENCE OR OTHERWISE) ARISING IN ANY WAY OUT OF

THE PUBLICATION, USE OF, OR RELIANCE UPON ANY STANDARD, EVEN IF AD-VISED OF THE POSSIBILITY OF SUCH DAMAGE AND REGARDLESS OF WHETHER SUCH DAMAGE WAS FORESEEABLE.

MPAI alerts users that practicing its Standards may infringe patents and other rights of third parties. Submitters of technologies to this standard have agreed to licence their Intellectual Property according to their respective Framework Licences.

Users of MPAI Standards should consider all applicable laws and regulations when using an MPAI Standard. The validity of Conformance Testing is strictly technical and refers to the correct implementation of the MPAI Standard. Moreover, positive Performance Assessment of an implementation applies exclusively in the context of the <u>MPAI Governance</u> and does not imply compliance with any regulatory requirements in the context of any jurisdiction. Therefore, it is the responsibility of the MPAI Standard implementer to observe or refer to the applicable regulatory requirements. By publishing an MPAI Standard, MPAI does not intend to promote actions that are not in compliance with applicable laws, and the Standard shall not be construed as doing so. In particular, users should evaluate MPAI Standards from the viewpoint of data privacy and data ownership in the context of their jurisdictions.

Implementers and users of MPAI Standards documents are responsible for determining and complying with all appropriate safety, security, environmental and health and all applicable laws and regulations.

Copyright

MPAI draft and approved standards, whether they are in the form of documents or as web pages or otherwise, are copyrighted by MPAI under Swiss and international copyright laws. MPAI Standards are made available and may be used for a wide variety of public and private uses, e.g., implementation, use and reference, in laws and regulations and standardisation. By making these documents available for these and other uses, however, MPAI does not waive any rights in copyright to its Standards. For inquiries regarding the copyright of MPAI standards, please contact the MPAI Secretariat.

The Reference Software of an MPAI Standard is released with the <u>MPAI Modified Berkeley Soft-</u> <u>ware Distribution licence</u>. However, implementers should be aware that the Reference Software of an MPAI Standard may reference some third-party software that may have a different licence.

Annex 4 - Patent declarations (Informative)

The MPAI Multimodal Conversation (MPAI-MMC) Technical Specification has been developed according to the process outlined in the MPAI Statutes [15] and the MPAI Patent Policy [16].

The following entities have agreed to licence their standard essential patents reading on the MPAI Multimodal Conversation (MPAI-MMC) Technical Specification according to the MPAI-MMC Framework Licence [17]:

Entity	Name	Email address
ETRI	Songwon Lee	lsw84@etri.re.k
KLleon	Jisu Kang	jisu.kang@klleon.io
Speech Morphing, Inc.	Fathy Yassa	fathy@speechmorphing.com

Table 47 - Companies having submitted a patent declaration (MPAI-MMC V1)

Patents declarations of Table 47 concern Version 1. Declarations for Version 2 will be published when patent declarations will be in response to requests for declarations.

Annex 5 - Personal Status (Informative)

The study of "personal status" – of emotion, cognitive states, attitudes, and other status factors that a person can express at a given time – is not new: many aspects have long been studied. Now, however, technological, and scientific advances promise accelerating understanding. MPAI's aim is to establish standards in various current and future use cases involving Personal Status – for instance, to enable computational systems to recognize users' emotions and react to them most helpfully. Thus, the need arises to at least roughly characterize and survey Emotions, Cognitive States, and Attitudes.

To begin meeting this need, this document proposes *definitions*, *listings*, and *semantic characterizations* of these three factors. These proposals are indeed rough and subject to disagreement or revision on many levels. Accordingly, they can in fact be revised for particular use cases and as the relevant studies move ahead. Revision procedures are specified in the Conclusion below.

This Annex offers definitions and examples of each status factor, with brief discussion. Listings of labels and accompanying semantics per factor are given in Section 4.2.

Emotions are states of physiological arousal accompanied by changes in facial expressions, gestures, posture, or subjective feelings. Examples include joy, sadness, disgust, fear, and anger. Innate elements of emotions – there may be learned components as well – are controlled by the subcortical regions of the brain, including the amygdala, ventral striatum, and hypothalamus.

Sensations like pain, pleasure, taste, vision, hearing, and so on are likewise largely innate, but we'll try to distinguish them from Emotions as such. Unlike Emotions, sensations will not be defined or listed here.

Cognitive states are the results of information processing: a cognitive system accepts input patterns – in humans, initially perceptual patterns, whether new or stored – and produces output patterns, which may include actions that can affect the world outside the system. To perform this processing, the system must recognize the input patterns, perhaps influenced by priming ("expectations"), and then associate them with other patterns, often in a sequence of steps or flow, until the output pattern is reached. The recognition, associations, and sequencing giving rise to *Cognitive States* may sometimes be innate; but in humans, they're predominantly learned.

This high-level definition of cognition and Cognitive States could describe not only human or other biological information processing, but artificial processing as well – such as that carried out by self-driving vehicles, which must recognize other vehicles, signs and signals, etc., based on patterns conveyed by sensors, and, through processing, derive appropriate action patterns. Clearly, then, the definition is meant to exclude emotion, since the vehicles have none, and in fact probably lack sensations ("qualia") of any sort, much less consciousness. In humans, however, the separation between emotion and cognition is much harder to make cleanly, since much information processing is at least partly driven by drives which are associated with emotions. Even so, it's helpful to maintain the separation for analytical purposes; so this Annex will treat Cognitive States as those information processing states that Star Trek's "purely logical" Mr. Spock might be found in.

However, while observing the distinction between Emotions and Cognitive States as an analytical aid, we certainly recognize (1) borderline cases (like Curiosity, which does involve a *drive* to obtain new information, but might still be modelled by a system which pursued that goal in numerical terms without emotion, as Mr. Spock might do) and (2) hybrid or overlapping states in which both cognitive processing and emotion play parts (like Positive or Negative Surprise, in which a human is both surprised – as even Mr. Spock might be – but also emotionally pleased or displeased by the unexpected event or discovery).

Since we're defining and listing Emotions and Cognitive States for the limited purposes of nearterm human-machine interaction, we'll avoid a wide range of human emotional and cognitive concerns. Again, we're bypassing discussion of *sensation* or *consciousness*. Likewise, we'll avoid concern with the *emotional factors in human decision-making* (related to issues of bias and free will); with *abnormal psychology* (related to psychosis, obsessive-compulsive disorder, amnesia, etc.); or with many more psychological areas.

So, for example, while we will currently be *interested* (clearly a Cognitive State, though also viewable as borderline, hybrid, or both) in the following states, among others:

- 1. Interest: determination that certain percepts are relevant to goals
- 2. Curiosity: bias toward seeking or attending to new percepts or information
- 3. Confusion: disorderly information processing
- 4. *Certainty: conclusion that percepts or processing results are reliable (e.g., as basis for action)*
- 5. Attention: bias to process some percepts and not others; bias to direct processing through a certain sequence and not others
- ... we will for now avoid discussion of states like these:
- 1. Amnesia: loss of long-term memory
- 2. *Psychosis: a cognitive disorder in which mental percepts are sometimes confused with objectively real ones*
- 3. Priming: cognitive bias to recognize or process percepts in a certain way
- 4. Consciousness: reportable awareness, augmented by self-concept, self-history, awareness of being aware, etc.
- 5. Subconscious processing: information processing without awareness or consciousness

A person's attitudes are ways of *relating to* exterior elements – most often, to other humans, but also to situations, facts, etc. They're ways of *feeling or thinking about* those elements, and/or ways of *behaving toward them*, prompted by those Emotions and Cognitive States.

For MPAI's purposes, *Attitudes* are of interest for analysis of *relations* within use cases between people, and/or between people and computational systems. How can a machine communicate a *helpful* Attitude – the hybrid combination of Emotion and Cognitive State that constitutes a desire to be useful? How can a machine recognize a *resentful* Attitude – perhaps arising from a user's anger (Emotion) at her belief (Cognitive State) that she has been treated unfairly in a transaction?

The prompting or engendering of Attitudes by relevant Emotions and Cognitive States can be depicted in various ways, as in the Figures 1 and 2 below; but, whatever the graphic description, for the purposes of MPAI's standardization efforts, the focus will remain on the *relational* aspect of Attitudes, and especially on social relations.

Given that Emotions and Cognitive States themselves are difficult to describe precisely, we can't expect definitive listings or semantic characterizations of the Attitudes that arise from them.

Even so, we hope that those in Section 4.2 can prove useful in facilitating coordination among modules.

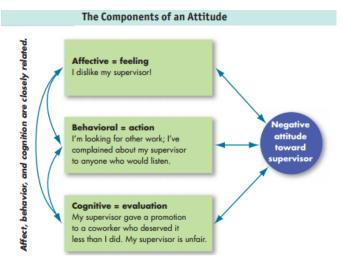


Figure 22 - Components of Attitude

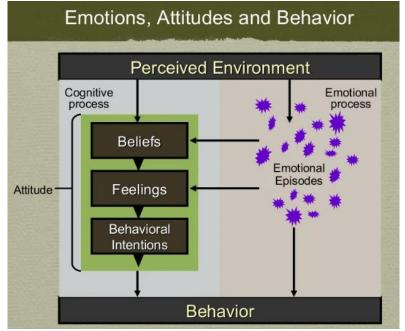


Figure 23 - Process of the Behaviour from the Emotion and Attitudes

Annex 6 - Communication Among AIM Implementors (Informative)

To the extent possible, AIM input and output data are specified so that the inner implementation of an AIM *need not* be known or considered by AIMs cooperating in an AIW or in a Composite AIM. In other words, so far as possible, cooperating AIMs are designed to interact as black boxes. However, AIMs based upon the neural network technology currently prevalent in AI systems will generally require closer cooperation – in effect, greater transparency. An AIM receiving neural input in the form of features (vectors) will require some assistance in processing them. The downstream AIM will need either:

- (1) The neural network model used to train the upstream AIM, or
- (2) A precise specification of the syntax and semantics of the features,
- so that the downstream AIM can handle the features received from the upstream AIM.

A core design principle of MPAI is modularity: AI Modules or AIMs and their interfaces must be defined such that each AIM can be built by an independent implementor, without damage to the function of a use case as a whole.

However, MPAI also recognises that AIMs and their implementors may sometimes profit from communication and interchange of data and/or components. Such exchanges can be especially appropriate for AIMs featuring neural network components or comparable elements for machine learning – an increasingly common and important situation in the design of cooperative artificial intelligence modules.

The Unidirectional Speech Translation workflow provides a good example. It is designed to enable addition to the Translated Speech (that is, to the target language or output speech) of Speech Features extracted from the input, or source language, speech. This addition can enable the spoken translation to express the original emotion, or to employ the original speaker's voice quality to give the impression that he or she is pronouncing the translation. For these purposes, a Speech Feature Extraction AIM can extract relevant speech features from the input speech and pass them to the Speech Synthesis (Features) AIM. However, while the two AIMs can indeed be independently implemented, the downstream (receiving) AIM, in this case Speech Synthesiser (Features), will need to process the received speech features appropriately. If Speech Feature Extraction employs neural network technology and passes the resulting features as vectors, then Speech Synthesis (Features) will need cooperation from Speech Feature Extraction. The downstream AIM will need either (1) the neural network model used to train the upstream AIM, or (2) a precise specification of the syntax and semantics of the features, so that the downstream AIM can handle the features received from the upstream AIM.

There are comparable considerations for the Conversation with Emotion (CWE) use case. And, more generally, they will obtain for any AIMs that exchange neural information. In explicitly providing for such communication among artificial machine learning models and components, MPAI is not only recognising practical requirements for cooperation among such modules, but also acknowledging an analogy with communication among biological neural subsystems.

Annex 7 - AIW Metadata

This Annex provides the Metadata of the MPAI-MMC AIWs and Composite AIM. The Metadata of the individual AIMs are referenced at https://schemas.mpai.community/.

1 Metadata for MPAI-CPS

```
{
  "$schema": "https://json-schema.org/draft/2020-12/schema",
  "$id": "https://schemas.mpai.community/AIF/V2.0/AIW-AIM-metadata.schema.json",
  "title": " AIW/AIM metadata for MMC-CPS v2 ",
   "Identifier": {
     "ImplementerID": "/* String assigned by IIDRA */",
     "Specification": {
          'Standard": "MPÀI-MMC",
        "AIW": "MMC-CPS",
"AIM": "MMC-CPS",
"Version": "2"
     }
  },
"APIProfile": "Secure",
"Description": " This AIF is used to enable a human to have a Personal Status-based con-
versation with a machine",
     {
        "Name": "Selection_t",
"Type": "{Text_t | Speech_t}"
     },
     {
        "Name": "Text_t",
"Type": "{uint8[] | uint16[]}"
     },
     {
        "Name": "Speech_t",
"Type": "uint16[]"
     },
     {
        "Name": "Video_t",
"Type": " uint24[]"
     },
     {
        "Name": "Avatar_t",
"Type": "uint8[]"
     }
  ],
"Ports": [
     {
        "Name": "InputVideo",
        "Direction": "InputOutput",
"RecordType": "Video_t",
"Technology": "Software",
"Protocol": "',
        "IsRemote": false
     },
     {
        "Name": "InputAudio",
        "Direction": "InputOutput",
"RecordType": "Speech_t",
"Technology": "Software",
"Protocol": "",
        "IsRemote": false
     },
     {
        "Name": "InputText",
        "Direction": "InputOutput",
"RecordType": "Text_t",
"Technology": "Software",
"Protocol": "",
```

```
"IsRemote": false
   },
    {
       "Name": "InputSelection",
      "Direction": "InputSelection",
"Direction": "InputOutput",
"RecordType": "Selection_t",
"Technology": "Software",
"Protocol": "",
"IsRemote": false
   },
   {
    "Name": "MachinePortableAvatar",
    "Name": "OutputInput",
      "Direction": "OutputInput",
"RecordType": "PortableAvatar_t",
"Technology": "Software",
"Protocol": ",
       "IsRemote": false
   }
],
"SubAIMs": [
],
"Topology": [
    {
       "_comment": "Input to first AIM column"
    },
    {
      "Output": {
"AIMName": "",
"PortName": "InputVideo"
       },
"Input": {
          "AIMName": "VisualSceneDescription",
"PortName": "InputVideo"
       }
   },
{
       "Output": {
"AIMName": "",
"PortName": "InputAudio"
      },
"Input": {
    "AIMName": "AudioSceneDescription",
    "PortName": "InputAudio"
    },
    {
       "_comment": "Input to second AIM column"
    },
    {
       "Output": {
"AIMName": "VisualSceneDescription",
"PortName": "BodyDescriptors"
       },
"Input": {
    TMName'
          "AIMName": "SpatialObjectIdentification",
"PortName": "BodyDescriptors"
       }
   },
{
       "Output": {
"AIMName": "VisualSceneDescription",
           "PortName": "VisualSceneGeometry"
       },
"Input": {
-***ame
           "AIMName": "SpatialObjectIdentification",
"PortName": "VisualSceneGeometry"
       }
   },
    {
       "Output": {
"AIMName": "VisualSceneDescription",
"PortName": "PhysicalObject"
       },
```

```
"Input": {
       "AIMName": "SpatialObjectIdentification",
"PortName": "PhysicalObject"
   }
},
{
   "Output": {
"AIMName": "VisualSceneDescription",
"PortName": "PhysicalObject"
   },
"Input": {
    "AIMName": "SpatialObjectIdentification",
    "PortName": "PhysicalObject"
},
{
   "Output": {
"AIMName": "VisualSceneDescription",
"PortName": "VisualSceneGeometry"
   },
"Input": {
    Thisme'
       "AIMName": "AudioVisualAlignment",
"PortName": "VisualSceneGeometry"
   }
},
{
   "Output": {
    "AIMName": "AudioSceneDescription",
    "PortName": "AudioSceneGeometry"
   },
"Input": {
       "AIMName": "AudioVisualAlignment",
"PortName": "AudioSceneGeometry"
   }
},
{
   "Output": {
    "AIMName": "AudioSceneDescription",
       "PortName": "InputSpeech1"
   },
"Input": {
    Thisme'
       "AIMName": "SpeechRecognition",
"PortName": "InputSpeech1"
   }
},
{
   "_comment": "Input to third AIM column"
},
{
   "Output": {
"AIMName": "SpatialObjectIdentification",
"PortName": "InstanceID"
  },
"Input": {
"AIMName": "LanguageUnderstanding",
"PortName": "InstanceID"
},
{
   "Output": {
"AIMName": "AudioVisualAlignment",
"PortName": "ParticipantID1"
   },
"Input": {
    Thisme'
       "AIMName": "LanguageUnderstanding",
       "PortName": "ParticipantID1"
   }
},
{
   "Output": {
"AIMName": "SpeechRecognition",
"PortName": "RecognisedText"
   },
"Input": {
```

```
"AIMName": "LanguageUnderstanding",
      "PortName": "RecognisedText"
  }
},
{
   ...
    _comment": "Input to fourth AIM column"
},
{
  "Output": {
    "AIMName": "VisualSceneDescription",
      "PortName": "BodyDescriptors"
   },
   "Input": {
      "AIMName": "PersonalStatusExtraction",
"PortName": "BodyDescriptors"
  }
},
{
   "Output": {
"AIMName": "VisualSceneDescription",
"PortName": "FaceDescriptors"
   },
"Input": {
      "AIMName": "PersonalStatusDescription",
"PortName": "FaceDescriptors"
   }
},
{
  "Output": {
"AIMName": "LanguageUnderstanding",
"PortName": "Meaning1"
   "Input": {
    "AIMName": "PersonalStatusExtraction",
    "PortName": "Meaning1"
   }
},
{
   "Output": {
"AIMName": "LanguageUnderstanding",
"PortName": "ParticipantID2"
   },
"Input": {
      "AIMName": "PersonalStatusExtraction",
      "PortName": "ParticipantID2"
   }
},
{
   "Output": {
      "AIMName": "AudioSceneDescription",
"PortName": "InputSpeech2"
   },
"Input": {
    TMName'
      "AIMName": "PersonalStatusExtraction",
"PortName": "InputSpeech2"
   }
},
{
   "Output": {
"AIMName": "",
"PortName": "InputText"
  },
"Input": {
"AIMName": "LanguageUnderstanding",
"PortName": "InputText"
},
{
   "Output": {
      "AIMName": "",
"PortName": "InputSelection"
   },
"Input": {
TMName
      "AIMName": "LanguageUnderstanding",
```

```
"PortName": "InputSelection"
   }
},
{
   "_comment": "Input to fifth AIM column"
},
{
   "Output": {
"AIMName": "PersonalStatusExtraction",
"PortName": "InputPersonalStatus"
   "AIMName": "DialogueProcessing",
"PortName": "InputPersonalStatus"
   }
},
{
   "Output": {

"AIMName": "PersonalStatusExtraction",
       "PortName": "ParticipantID3"
  },
"Input": {
"AIMName": "DialogueProcessing",
"PortName": "ParticipantID3"
},
{
   "Output": {
"AIMName": "LanguageUnderstanding",
"PortName": "Meaning2"
   },
"Input": {
      "AIMName": "DialogueProcessing",
"PortName": "Meaning2"
   }
},
{
   "Output": {
"AIMName": "LanguageUnderstanding",
"PortName": "RefinedText"
  },
"Input": {
    "AIMName": "DialogueProcessing",
    "PortName": "RefinedText"
},
{
   "_comment": "Input to sixth AIM column"
},
{
   "Output": {
"AIMName": "DialogueProcessing",
"PortName": "MachinePersonalStatus"
   },
"Input": {
TMName
      "AIMName": "PersonalStatusDisplay",
"PortName": "MachinePersonalStatus"
   }
},
{
   "Output": {
"AIMName": "DialogueProcessing",
"PortName": "MachineText"
   },
"Input": {
-***ame
      "AIMName": "PersonalStatusDisplay",
"PortName": "MachineText"
   }
},
{
   "_comment": "Input to output"
},
{
   "Output": {
```

```
"AIMName": "PersonalStatusDisplay",
    "PortName": "MachinePortable Avatar"
    },
    "Input": {
        "AIMName": "",
        "PortName": " MachinePortableAvatar "
        }
    }
    ,
    "Implementations": [],
    "ResourcePolicies": [],
    "Documentation": [
        {
            "Type": "[utorial",
            "URI": "https://mpai.community/standards/mpai-mmc/"
        }
    ]
}
```

1.2 AIM Metadata

AIM Metadata can be found at:

```
VisualSceneDescription: https://schemas.mpai.community/PAF/V1.0/CTX/VisualSceneDescription.json
AudioSceneDescription: https://schemas.mpai.community/CAE/V2.0/ASD/AudioSceneDescription.json
VisualObjectIdentification: https://schemas.mpai.community/OSD/V1.0/VOI/VisualObjectIdentifica-
tion.json
AudioVisualAlignment: https://schemas.mpai.community/PAF/V1.0/CTX/AudioVisualAlignment.json
SpeechRecognition: https://schemas.mpai.community/MMC/V2.0/CPS/SpeechRecognition.json
LanguageUnderstanding: https://schemas.mpai.community/MMC/V2.0/CPS/LanguageUnderstanding.json
DialogueProcessing: https://schemas.mpai.community/MMC/V2.0/CPS/DialogueProcessing.json
PersonalStatusDisplay: https://schemas.mpai.community/PAF/V1.0/PSD/PersonalStatusDisplay.json
```

2 AIW metadata for MMC-CAS

```
{
   "$schema": "https://json-schema.org/draft/2020-12/schema",
   "$id":"https://schemas.mpai.community/AIF/V2.0/AIW-AIM-metadata.schema.json",
   "title":" AIW/AIM metadata for CAS AIW V2 ",
   "Identifier":{
       "ImplementerID":"/* String assigned by IIDRA */",
       "Specification":{
           "Standard":"MPAI-MMC".
          "AIW":"MMC-CAS",
"AIM":"MMC-CAS",
          "Version":"2"
      }
   "APIProfile":"Secure",
"Description":" This AIW enables a human to converse with a machine about objects in an
environment",
   "Types":[
       {
          "Name": "PointOfView_t",
          "Type":"{float32[3] Position; float32[3] Orientation}"
      },
       {
          "Name":"Speech_t",
"Type":"uint16[]"
      },
       {
          "Name":"Video_t",
"Type":"uint24[]"
      },
       ł
          "Name":"3DGraphics_t",
          "Type":"uint8[]"
```

```
},
{
            "Name":"PersonalAvatar_t",
           "Type":"uint8[]"
     }
],
"Ports":[
     {
           "Name":"PointOfView",
           "Direction":"InputOutput",
"RecordType":"PointOfView_t",
"Technology":"Software",
"Protocol":"",
           "IsRemote":false
      },
      {
           "Name":"InputSpeech1",
"Direction":"InputOutput",
"RecordType":"Speech_t",
           "Technology":"Software",
"Protocol":"",
           "IsRemote":false
     },
{
           "Name":"InputVideo",
           "Direction":"InputOutput",
"RecordType":"Video_t",
"Technology":"Software",
"Protocol":"",
           "IsRemote":false
      },
      {
           "Name":"InputSpeech2",
"Direction":"InputOutput",
"RecordType":"Speech_t",
"Technology":"Software",
"Protocol":"",
           "IsRemote":false
      },
      {
           "Name": "RenderedScene",
           "Name : RenderedScene",
"Direction":"OutputInput",
"RecordType":"3DGraphics_t",
"Technology":"Software",
"Protocol":"",
"IsRemote":false
     },
      {
           "Name": "MachinePortableAvatar",
           "Direction":"OutputInput",
"RecordType":"PortableAvatar_t",
"Technology":"Software",
"Protocol":"",
           "IsRemote":false
     }
],
"SubAIMs":[
      {
            "Name": "VisualSceneDescription",
            "Identifier":{
                 "ImplementerID":"/* String assigned by IIDRA */",
                 "Specification":{

"Standard":"MPAI-MMC",

"AIW":"MMC-CAS",

"AIM":" VisualSceneDescription",
                       "Version":"2"
                 }
           }
      },
      {
           "Name":"SpatialObjectIdentification",
"Identifier":{
                 "ImplementerID":"/* String assigned by IIDRA */",
"Specification":{
```

```
"Standard": "MPAI-MMC",
           "AIW": "MMC-CAS",
"AIM": "SpatialObjectIdentification",
           "Version":"2"
       }
   }
},
{
    "Name":"SpeechRecogniton",
    "Identifier":{
        "ImplementerID":"/* String assigned by IIDRA */",
       "Specification":{

"Standard":"MPAI-MMC",
           "AIW":"MMC-CAS",
"AIM":"SpeechRecogniton",
           "Version":"2"
       }
   }
},
{
    "Name":" LanguageUnderstanding",
    "Identifier":{
       "ImplementerID":"/* String assigned by IIDRA */",
        "Specification":{
           "Standard": "MPAI-MMC",
          "AIW": "MMC-CAS",
"AIM": "LanguageUnderstanding",
"Version": "2"
       }
   }
},
{
    "Name": "PersonalStatusExtraction",
    "Identifier":{
       "ImplementerID":"/* String assigned by IIDRA */",
       "Specification":{
           "Standard":"MPAI-MMC",
           "AIW":"MMC-CAS",
"AIM":"PersonalStatusExtraction",
           "Version":"2"
       }
   }
},
{
    "Name":"DialogueProcessing",
    "Identifier":{
       "ImplementerID":"/* String assigned by IIDRA */",
       "Specification":{
           "Standard":"MPAI-MMC",
           "AIW": "MMC-CAS",
"AIM": "DialogueProcessing",
"Version": "2"
       }
   }
},
{
    "Name":"ScenePresentation",
    "Identifier":{
       "ImplementerID":"/* String assigned by IIDRA */",
       "Specification":{
           "Standard": "MPAI-MMC",
           "AIW": "MMC-CAS",
"AIM": "ScenePresentation",
           "Version":"2"
       }
   }
},
{
    "Name":"PersonalStatusDisplay",
    "Identifier":{
       "ImplementerID":"/* String assigned by IIDRA */",
       "Specification":{
           "Standard":"MPAI-MMC",
"AIW":"MMC-CAS",
```

```
"AIM": "PersonalStatusDisplay",
                  "Version":"2"
              }
         }
    }
],
"Topology":[
     {
          "_comment": "Input to first AIM column"
    },
     {
          "Output":{
              "AIMName":"",
"PortName":"InputVideo"
         },
"Input":{
              "AIMName":"VisualSceneDescription",
"PortName":"InputVideo"
         }
    },
{
         "_comment": "Input to second AIM column"
     },
     {
         "Output":{
              "AIMName":"VisualSceneDescription",
"PortName":"BodyDescriptors1"
         },
"Input":{
"``™Na
              "AIMName":"SpatialObjectIdentification",
"PortName":"BodyDescriptors1"
         }
    },
{
        "Output":{
              "AIMName":"VisualSceneDescription",
"PortName":"VisualSceneGeometry"
         },
"Input":{
              "AIMName":"SpatialObjectIdentification",
"PortName":"VisualSceneGeometry"
         }
     },
     {
          "Output":{
              "AIMName":"VisualSceneDescription",
"PortName":"PhysicalObject"
         },
"Input":{
              "AIMName":"SpatialObjectIdentification",
"PortName":"PhysicalObject"
         }
    },
     {
          "Output":{
              "AIMName":"",
"PortName":"InputSpeech1"
         },
"Input":{
              "AIMName":"SpeechRecognition",
"PortName":"InputSpeech1"
         }
    },
{
         "_comment": "Input to third AIM column"
     },
     {
         "Output":{
              "AIMName":"SpatialObjectIdentification",
"PortName":"InstanceID"
         },
"Input":{
"``™Na
              "AIMName":"LanguageUnderstanding",
"PortName":"InstanceID"
```

```
}
},
{
     "Output":{
          "AIMName":"SpeechRecognition",
"PortName":"RecognisedText"
    },
"Input":{
    "AIMName":"LanguageUnderstanding",
    "PortName":"RecognisedText"
},
{
     "_comment": "Input to fourth AIM column"
},
{
     "Output":{
          "AIMName":"",
"PortName":"InputSpeech1"
     },
"Input":{
          "AIMName":"PersonalStatusExtraction",
"PortName":"InputSpeech1"
     }
},
{
     "Output":{
          "AIMName":"VisualSceneDescription",
"PortName":"BodyDescriptors2"
     },
"Input":{
          "AIMName":"PersonalStatusExtraction",
"PortName":"BodyDescriptors2"
     }
},
{
     "Output":{
          "AIMName":"VisualSceneDescription",
"PortName":"FaceDescriptors"
     },
"Input":{
          "AIMName":"PersonalStatusExtraction",
"PortName":"FaceDescriptors"
     }
},
{
     "Output":{
          "AIMName":"LanguageUnderstanding",
"PortName":"Meaning1"
    },
"Input":{
    "AIMName":"PersonalStatusExtraction",
    "PortName":"Meaning1"
},
{
     "_comment": "Input to fifth AIM column"
},
{
     "Output":{
          "AIMName":"PersonalStatusExtraction",
"PortName":"InputPersonalStatus"
     },
"Input":{
          "AIMName":"DialogueProcessing",
"PortName":"InputPersonalStatus"
     }
},
{
     "Output":{
          "AIMName":"LanguageUnderstanding",
"PortName":"Meaning2"
     },
"Input":{
```

```
"AIMName": "DialogueProcessing",
              "PortName": "Meaning2"
         }
    },
     {
          "Output":{
              "AIMName":"LanguageUnderstanding",
"PortName":"RefinedText"
         },
"Input":{
              "AIMName":"DialogueProcessing",
"PortName":"RefinedText"
         }
    },
{
          "_comment": "Input to sixth AIM column"
     },
     {
         "Output":{
    "AIMName":"",
    "PortName":"PointOfView"
         },
"Input":{
"MNa
              "AIMName":"VisualScenePresentation",
"PortName":"PointOfView"
         }
    },
{
          "Output":{
              "AIMName":"VisualSceneDescription",
"PortName":"VisualSceneDescriptors"
         },
"Input":{
™Nar
              "AIMName":"VisualScenePresentation",
"PortName":"VisualSceneDescriptors"
         }
    },
     {
          "Output":{
              "AIMName":"DialogueProcessing",
"PortName":"MachinePersonalStatus"
         },
"Input":{
"MNa
              "AIMName":"PersonalStatusDisplay",
"PortName":"MachinePersonalStatus"
         }
    },
     {
          "Output":{
              "AIMName":"DialogueProcessing",
"PortName":"MachineText"
         },
"Input":{
    TMNa
               "AIMName":"PersonalStatusDisplay",
"PortName":"MachineText"
         }
    },
{
          "_comment": "Input to output"
     },
     {
          "Output":{
              "AIMName":"PersonalStatusDisplay",
"PortName":"MachinePortableAvatar"
         },
"Input":{
"``MNa
               'AIMName'':'''
              "PortName": "MachinePortableAvatar"
         }
    }
],
"Implementations":[
],
```

```
"ResourcePolicies":[
],
"Documentation":[
{
    Type":"tutorial",
    "URI":"https://mpai.community/standards/mpai-mmc/"
    }
]
}
```

2.2 AIM Metadata

AIM Metadata can be found at:

VisualSceneDescription: https://schemas.mpai.community/PAF/V1.0/CTX/VisualSceneDescription.json VisualObjectIdentification: https://schemas.mpai.community/PAF/V1.0/CTX/VisualObjectIdentification.json

SpeechRecogniton: https://schemas.mpai.community/MMC/V2.0/CPS/SpeechRecogniton.json LanguageUnderstanding: https://schemas.mpai.community/MMC/V2.0/CPS/LanguageUnderstanding.json PersonalStatusExtraction: https://schemas.mpai.community/MMC/V2.0/PSE/PersonalStatusExtraction.json

```
DialogueProcessing: https://schemas.mpai.community/MMC/V2.0/CPS/DialogueProcessing.json
ScenePresentation: https://schemas.mpai.community/MMC/V2.0/CAS/ScenePresentation.json
PersonalStatusDisplay: https://schemas.mpai.community/PAF/V1.0/PSD/PersonalStatusDisplay.json
```

3 Metadata for MMC-VSV

```
{
   "$schema":"https://json-schema.org/draft/2020-12/schema",
   "$id":"https://schemas.mpai.community/AIF/2.0/AIW-AIM-metadata.schema.json",
   "title":"AIW/AIM metadata for VSV",
   "Identifier":{
       "ImplementerID":"/* String assigned by IIDRA */",
       "Specification":{
           "Standard":"MPAI-MMC",
           "AIW":"MMC-VSV",
"AIM":"MMC-VSV "
           "Version":"2"
       }
   },
"APIProfile":"Secure",
"Description":" This AIM produces the Portable of the Virtual Secretary and the Summary
"Description":" Presed Videoconference",
in the Avatar-Based Videoconference".
    "Types":[
       {
           "Name":"PortableAvatar_t",
"Type":"uint8[]"
       },
       {
           "Name":"Summary_t",
"Type":"uint8[]"
       }
   ],
   "Ports":[
       {
           "Name": "PortableAvatar",
           "Direction": "InputOutput".
           "RecordType":"PortableAvatar_t",
           "Technology":"Software",
"Protocol":"",
           "IsRemote":false
       },
       Ł
           "Name":"Summary",
           "Direction":"OutputInput",
"RecordType":"Summary_t",
           "Technology":"Software",
```

```
"Protocol":""
       "IsRemote":false
   },
    {
       "Name":"VSPortableAvatar",
"Direction":"OutputInput",
"RecordType":"PortableAvatar_t",
       "Technology":"Software",
"Protocol":"",
       "IsRemote":false
   }
],
"SubAIMs":[
   {
        "Name":"PortableAvatarDeMultuplexing",
        "Identifier":{
           "ImplementerID":"/* String assigned by IIDRA */",
            "Specification":{
               "Standard":"MPAI-MMC ",
               "AIW": "MMC-VSV",
"AIM": "PortableAvatarDemultiplexing",
               "Version":"2"
           }
       }
   },
    {
       "Name": "SpeechRecognition",
       "Identifier":{
           "ImplementerID":"/* String assigned by IIDRA */",
           "Specification":{
               "Standard": "MPAI-MMC",
               "AIW":"MMC-VSV",
"AIM":"SpeechRecognition",
               "Version":"1"
           }
       }
   },
    {
       "Name":" LanguageUnderstanding",
        "Identifier":{
           "ImplementerID":"/* String assigned by IIDRA */",
           "Specification":{
               "Standard":"MPAI-MMC",
"AIW":"MMC-VSV",
"AIM":"LanguageUnderstanding",
"Version":"2"
           }
       }
   },
    {
       "Name":"PersonalStatusExtraction",
"Identifier":{
           "ImplementerID":"/* String assigned by IIDRA */",
           "Specification":{
               "Standard":"MPAI-MMC ",
               "AIW": "MMC-VSV",
"AIM": "PersonalStatusExtraction",
"Version": "2"
           }
       }
   },
{
       "Name":"Summarisation",
        "Identifier":{
           "ImplementerID":"/* String assigned by IIDRA */",
           "Specification":{
               "Standard": "MPAI-MMC",
               "AIW":"MMC-VSV",
"AIM":"Summarisation",
               "Version":"2"
           }
       }
   },
{
```

```
"Name": "DialogueProcessing",
        "Identifier":{
             "ImplementerID":"/* String assigned by IIDRA */",
            "Specification":{
                "Standard":"MPAI-MMC",
"AIW":"MMC-VSV",
"AIM":"DialogueProcessing",
                "Version":"2"
            }
        }
    },
    {
        "Name":"PersonalStatusDisplay",
        "Identifier":{
            "ImplementerID":"/* String assigned by IIDRA */",
"Specification":{
                "Standard":"MPAI-MMC",
"AIW":"MMC-VSV",
"AIM":"PersonalStatusDisplay",
                "Version":"2"
            }
        }
    }
],
"Topology":[
    {
        "_comment": "Input to first AIM column"
    },
    {
        "Output":{
             "AIMName":""
            "PortName": "PortableAvatar"
        },
"Input":{
             "AIMName":"PortableAvatarDemultiplexing",
            "PortName": "PortableAvatar"
        }
    },
{
        "_comment": "Input to second AIM column"
    },
    {
        "Output":{
             "AIMName": "PortableAvatarDemultiplexing",
            "PortName":"InputSpeech1"
        },
"Input":{
            "AIMName":"SpeechRecognition",
"PortName":"InputSpeech1"
        }
    },
{
        "_comment": "Input to third AIM column"
    },
    {
        "Output":{
            "AIMName":"SpeechRecognition",
"PortName":"RecognisedText"
        },
"Input":{
"MNa
            "AIMName":"LanguageUnderstanding",
"PortName":"RecognisedText"
        }
    },
{
        "Output":{
            "AIMName":"PortableAvatarDemultiplexing",
"PortName":"InputText2"
        },
"Input":{
``MNa
            "AIMName":"LanguageUnderstanding",
"PortName":"InputText2"
        }
    },
```

```
{
     "_comment": "Input to fourth AIM column"
},
{
     "Output":{
         "AIMName":"LanguageUnderstanding",
"PortName":"Meaning3"
    },
"Input":{
``<sup>MNa</sup>
         "AIMName":"PersonalStatusExtraction",
"PortName":"Meaning3"
    }
},
{
     "Output":{
         "AIMName": "PortableAvatarDemultiplexing",
         "PortName":"InputSpeech2"
    },
"Input":{
         "AIMName":"PersonalStatusExtraction",
"PortName":"InputSpeech2"
    }
},
{
     "Output":{
         "AIMName":"PortableAvatarDemultiplexing",
"PortName":"AvatarID1"
    },
"Input":{
``<sup>MNa</sup>
         "AIMName":"PersonalStatusExtraction",
"PortName":"AvatarID1"
    }
},
{
     "Output":{
         "AIMName":"PortableAvatarDemultiplexing",
"PortName":"BodyDescriptors"
    },
"Input":{
         "AIMName":"PersonalStatusExtraction",
"PortName":"BodyDescriptors"
    }
},
{
     "Output":{
         "AIMName":"PortableAvatarDemultiplexing",
"PortName":"FaceDescriptors"
    },
"Input":{
         "AIMName":"PersonalStatusExtraction",
"PortName":"FaceDescriptors"
    }
},
{
     "_comment": "Input to fifth AIM column"
},
     "Output":{
{
         "AIMName":"LanguageUnderstanding",
"PortName":"Meaning2"
    },
"Input":{
"``™Na
         "AIMName":"Summarisation",
"PortName":"Meaning2"
    }
},
     "Output":{
{
         "AIMName":"LanguageUnderstanding",
"PortName":"RefinedText2"
    },
"Input":{
``MNa
         "AIMName":"Summarisation",
"PortName":"RefinedText2"
    }
},
```

```
"Output":{
{
          "AIMName":"LanguageUnderstanding",
"PortName":"AvatarID2"
     },
"Input":{
``<sup>MNa</sup>
          "AIMName":"Summarisation",
"PortName":"AvatarID2"
     }
},
{
     "Output":{
          "AIMName":"PersonalStatusExtraction",
"PortName":"InputPersonalStatus1"
     },
"Input":{
          "AIMName":"Summarisation",
"PortName":"InputPersonalStatus1"
     }
},
{
     "_comment": "Input to sixth AIM column"
},
{
      "Output":{
          "AIMName":"LanguageUnderstanding",
"PortName":"InputText1"
    },
"Input":{
"AIMName":"DialogueProcessing",
"PortName":"InputText1"
},
{
      "Output":{
          "AIMName":"LanguageUnderstanding",
"PortName":"RefinedText1"
     },
"Input":{
          "AIMName":"DialogueProcessing",
"PortName":"RefinedText1"
     }
},
{
      "Output":{
          "AIMName":"LanguageUnderstanding",
"PortName":"Meaning1"
    },
"Input":{
"AIMName":"Summarisation",
"PortName":"Meaning1"
},
{
      "Output":{
          "AIMName":"DialogueProcessing",
"PortName":"EditedSummary"
     },
"Input":{
          "AIMName":"Summarisation",
"PortName":"EditedSummary"
     }
},
{
     "Output":{
"AIMName":"Summarisation",
"PortName":"Summary1"
     },
"Input":{
"``MNa
          "AIMName":"DialogueProcessing",
"PortName":"Summary1"
     }
},
{
      "Output":{
          "AIMName":"PersonalStatusExtraction",
"PortName":"InputPersonalStatus2"
```

```
},
"Input":{
    "AIMName":"Summarisation",
    "PortName":"InputPersonalStatus2"
     },
     {
          "_comment": "Input to seventh AIM column"
     },
     {
         "Output":{
"AIMName":"",
"PortName":"VSAvatarModel"
         },
"Input":{
    "AIMName":"PersonalStatusDisplay",
    "PortName":"VSAvatarModel"
     },
     {
          "Output":{
    "AIMName":"DialogueProcessing",
    "PortName":"VSPersonalStatus"
         },
"Input":{
<sup>TMNai</sup>
               "AIMName":"PersonalStatusDisplay",
"PortName":"VSPersonalStatus"
          }
    },
{
          "Output":{
    "AIMName":"DialogueProcessing",
    "PortName":"VSText"
         },
"Input":{
"``™Na
              "AIMName":"PersonalStatusDisplay",
"PortName":"VSText"
          }
     },
     {
          "_comment": "Input to output"
     },
{
          "Output":{
              "AIMName":"DialogueProcessing",
"PortName":"Summary2"
         },
"Input":{
"AIMName":"",
"PortName":"Summary2"
     },
{
          "Output":{
               "AIMName":"PersonalStatusDisplay",
"PortName":"VSPortableAvatar"
         "PortName": "VSPortableAvatar"
          }
     }
],
"Implementations":[
],
"ResourcePolicies":[
],
"Documentation":[
     {
          "Type":"tutorial",
"URI":"https://mpai.community/standards/mpai-mmc/"
     }
```

] }

3.2 AIM Metadata

The AIM Metadata can be found at:

```
PortableAvatarDemultiplexing: https://schemas.mpai.community/PAF/V2.0/SRV/PortableAvatarDemultiplexing.json
```

```
SpeechRecognition: https://schemas.mpai.community/MMC/V2.0/CPS/SpeechRecognition.json
LanguageUnderstanding: https://schemas.mpai.community/MMC/V2.0/CPS/LanguageUnderstanding.json
PersonalStatusExtraction: https://schemas.mpai.community/MMC/V2.0/PSE/PersonalStatusExtrac-
tion.json
```

Summarisation: https://schemas.mpai.community/MMC/V2.0/VSV/Summarisation.json DialogueProcessing: https://schemas.mpai.community/MMC/V2.0/VSV/DialogueProcessing.json PersonalStatusDisplay: https://schemas.mpai.community/PAF/V2.0/PSD/PersonalStatusDisplay.json

4 AIW metadata for MMC-HCI

```
{
  "$schema": "https://json-schema.org/draft/2020-12/schema",
  "$id": "https://schemas.mpai.community/AIF/V2.0/AIW-AIM-metadata.schema.json",
  "title": " AIW/AIM metadata for HCI AIM V2 "
  "Identifier": {
    "ImplementerID": "/* String assigned by IIDRA */",
"Specification": {
        'Standard": "MPAI-MMC",
      "AIW": "MMC-HCI",
"AIM": "MMC-HCI",
"Version": "2"
    }
  },
"APIProfile": "Secure",
"Description": " This AIF enables a human to converse with a CAV",
"
    {
       "Name": "Audio_t",
"Type": "uint16[]"
    },
    {
       "Name": "ArrayAudio_t",
       "Type": "Audio_t[]'
    },
    {
       "Name": "VideoOutdoor_t"
       "Type": "uint8[] Red; uint8[] Green; uint8[] Blue; uint8[] | uint16[] Depth"
    },
    {
      "Name": "LiDAR_t"
       "Type": "{float32[] Distance; float32[] Azimuth; float32[] Elevation}"
    },
    {
       "Name": "VideoIndoor_t",
       "Type": "uint8[] Red; uint8[] Green; uint8[] Blue; uint8[] | uint16[] Depth"
    },
    {
      "Name": "PortableAvatar_t",
"Type": "uint8[]"
    }
 ],
"Ports": [
    Ł
      "Name": "AudioIndoor"
       "Direction": "InputOutput",
"RecordType": "ArrayAudio_t",
       "Technology": "Software",
"Protocol": "",
       "IsRemote": false
    },
```

```
{
       "Name": "AudioOutdoor",
       "Name": "AudioOutdoor",
"Direction": "InputOutput",
"RecordType": "ArrayAudio_t",
"Technology": "Software",
"Protocol": "",
"IsRemote": false
   },
    {
       "Name": "InputText",
       "Name": "Inputlext",
"Direction": "InputOutput",
"RecordType": "Text_t",
"Technology": "Software",
"Protocol": "",
"IsRemote": false
   },
{
       "Name": "VideoOutdoor",
       "Direction": "InputOutput",
"RecordType": "Video_t",
"Technology": "Software",
"Protocol": "",
"IsRemote": false
   },
    {
       "Name": "LiDARIndoor",
       "Direction": "InputOutput",
"RecordType": "LiDAR_t",
"Technology": "Software",
"Protocol": "",
"IsRemote": false
   },
    {
      "Name": "VideoIndoor",
"Direction": "InputOutput",
"RecordType": "Video_t",
"Technology": "Software",
"Protocol": "",
        "IsRemote": false
    },
    {
       "Name": "MachinePortableAvatar",
"Direction": "OutputInput",
"RecordType": "PortableAvatar_t",
"Technology": "Software",
"Protocol": "",
       "IsRemote": false
   }
],
"SubAIMs": [
    {
       "Name": "AudioSceneDescription",
"Identifier": {
            "ImplementerID": "/* String assigned by IIDRA */",
"Specification": {
    "Standard": "MPAI-MMC",
               "AIW": "CAV-HCI",
"AIM": " AudioSceneDescription",
               "Version": "2"
           }
       }
   },
    {
       "Name": "VisualSceneDescription",
        "Identifier": {
            "ImplementerID": "/* String assigned by IIDRA */",
            "Specification": {
                "Standard": "MPAI-MMC",
               "AIW": "CAV-HCI",
"AIM": " VisualSceneDescription",
               "Version": "2"
           }
       }
   },
```

```
{
  "Name": "SpeechRecogniton",
   "Identifier": {
     "ImplementerID": "/* String assigned by IIDRA */",
     "Specification": {
"Standard": "MPAI-MMC",
       "AIW": "CAV-HCI",
"AIM": "SpeechRecogniton",
"Version": "2"
     }
  }
},
{
   "Name": "AudioVisualAlignment",
   "Identifier": {
     "ImplementerID": "/* String assigned by IIDRA */",
"Specification": {
"Standard": "MPAI-MMC",
       "AIW": "CAV-HCI",
"AIM": "AudioVisualAlignment",
        "Version": "2"
    }
  }
},
{
  "Name": "SpatialObjectIdentification",
   "Identifier": {
     "ImplementerID": "/* String assigned by IIDRA */",
"Specification": {
        "Standard": "MPAI-MMC",
       "AIW": "CAV-HCI",
"AIM": "SpatialObjectIdentification",
       "Version": "2"
    }
  }
},
{
  "Name": " LanguageUnderstanding",
   "Identifier": {
      "ImplementerID": "/* String assigned by IIDRA */",
     "Specification": {
        "Standard": "MPAI-MMC",
       "AIW": "CAV-HCI",
"AIW": "LanguageUnderstanding",
"Version": "2"
    }
  }
},
{
   "Name": "SpeakerRecognition",
   "Identifier": {
     "ImplementerID": "/* String assigned by IIDRA */",
     "Specification": {
       "Standard": "MPAI-MMC",
"AIW": "CAV-HCI",
"AIM": "SpeakerRecognition",
"Version": "2"
    }
  }
},
{
  "Name": "PersonalStatusExtraction",
   "Identifier": {
     "ImplementerID": "/* String assigned by IIDRA */",
     "Specification": {
        "Standard": "MPAI-MMC",
       "AIW": "CAV-HCI",
"AIM": "PersonalStatusExtraction",
"Version": "2"
     }
  }
},
{
  "Name": "FaceRecognition",
```

```
"Identifier": {
        "ImplementerID": "/* String assigned by IIDRA */",
"Specification": {
    "Standard": "MPAI-MMC",
           "AIW": "CAV-HCI",
"AIM": "FaceRecognition",
           "Version": "2"
       }
     }
  },
   {
     "Name": "DialogueProcessing",
      "Identifier": {
        "ImplementerID": "/* String assigned by IIDRA */",
"Specification": {
           "Standard": "MPAI-MMC".
           "AIW": "CAV-HCI",
"AIM": "DialogueProcessing",
           "Version": "2"
        }
     }
  },
{
      "Name": "PersonalStatusDisplay",
      "Identifier": {
        "ImplementerID": "/* String assigned by IIDRA */",
        "Specification": {
           "Standard": "MPAI-MMC",
"AIW": "CAV-HCI",
"AIM": "PersonalStatusDisplay",
           "Version": "2"
        }
     }
   },
   {
      "Name": "PersonalStatusDisplay",
      "Identifier": {
        "ImplementerID": "/* String assigned by IIDRA */",
        "Specification": {
"Standard": "MPAI-MMC",
           "AIW": "CAV-HCI",
"AIM": "PersonalStatusDisplay",
"Version": "2"
        }
     }
  }
],
"Topology": [
   {
     "_comment": "Input to first AIM column"
   },
   {
     "Output": {
        "AIMName": "",
"PortName": "AudioIndoor"
     },
"Input": {
    "AIMName": "AudioSceneDescription",
    "PortName": "AudioIndoor"
  },
   {
     "Output": {
"AIMName": "EnvironmentSensingSubsystem",
"PortName": "AudioOutdoor"
     },
"Input": {
    TMName'
        "AIMName": "AudioSceneDescription",
"PortName": "AudioOutdoor"
     }
   },
   {
      "Output": {
        "AIMName": "EnvironmentSensingSubsystem",
```

```
"PortName": "VideoOutdoor"
   },
"Input": {
TMName
      "AIMName": "VisualSceneDescription",
"PortName": "VideoOutdoor"
   }
},
{
   "Output": {
"AIMName": "",
       "PortName": "LiDARIndoor"
   },
   "Input": {
       "AIMName": "VisualSceneDescription",
"PortName": "LiDARIndoor"
   }
},
{
   "Output": {
"AIMName": "",
"PortName": "VideoIndoor"
   },
"Input": {
      "AIMName": "VisualSceneDescription",
"PortName": "VideoIndoor"
   }
},
{
   "_comment": "Input to second AIM column"
},
{
   "Output": {
      "AIMName": "AudioSceneDescription",
"PortName": "InputSpeech2"
   },
"Input": {
    Thisme'
      "AIMName": "SpeechRecognition",
"PortName": "InputSpeech2"
   }
},
{
   "Output": {
    "AIMName": "AudioSceneDescription",
    "PortName": "AudioSceneGeometry"
   },
"Input": {
      "AIMName": "AudioVisualAlignment",
"PortName": "AudioSceneGeometry"
   }
},
{
   "Output": {
"AIMName": "VisualSceneDescription",
" "VisualSceneGeometry"
       "PortName": "VisualSceneGeometry"
   },
"Input": {
    Thisme'
       "AIMName": "AudioVisualAlignment",
"PortName": "VisualSceneGeometry"
   }
},
{
   "Output": {
"AIMName": "VisualSceneDescription",
"PortName": "BodyDescriptors1"
   },
"Input": {
    TMName"
      "AIMName": "SpatialObjectIdentification",
"PortName": "BodyDescriptors1"
   }
},
{
   "Output": {
"AIMName": "VisualSceneDescription",
"PortName": "VisualSceneGeometry"
```

```
},
"Input": {
    "AIMName": "SpatialObjectIdentification",
    "PortName": "VisualSceneGeometry"
},
{
   "Output": {
"AIMName": "VisualSceneDescription",
"PortName": "PhysicalObject"
   "AIMName": "SpatialObjectIdentification",
"PortName": "PhysicalObject"
    }
},
{
    "_comment": "Input to third AIM column"
},
'
'
'Output": {
    "AIMName": "SpeechRecognition",
    "PortName": "RecognisedText"
   },
"Input": {
       "AIMName": "LanguageUnderstanding",
"PortName": "RecognisedText"
   }
},
{
   "Output": {
"AIMName": "AudioVisualAlignment",
"PortName": "ParticipantID1"
   },
"Input": {
"AIMName": "LanguageUnderstanding",
"PortName": "ParticipantID1"
},
{
   "Output": {
"AIMName": "",
"PortName": "InputText"
   },
"Input": {
    "AIMName": "LanguageUnderstanding",
    "PortName": "InpuText"
},
{
   "Output": {
    "AIMName": "SpatialObjectIdentification",
    "PortName": "InstanceID"
   },
"Input": {
TMName
       "AIMName": "LanguageUnderstanding",
"PortName": "InstanceID"
    }
},
{
    "_comment": "Input to fourth AIM column"
},
{
   "Output": {
    "AIMName": "AudioSceneDescription",
    "": "SpeechObject"
   "AIMName": "SpeakerRecognition",
"PortName": "SpeechObject"
   }
},
{
   "Output": {
```

```
"AIMName": "AudioSceneDescription",
      "PortName": "InputSpeech2"
  },
"Input": {
TMName
      "AIMName": "PersonalStatusExtraction",
"PortName": "InputSpeech2"
   }
},
{
   "Output": {
"AIMName": "LanguageUnderstanding",
"PortName": "Meaning1"
  },
"Input": {
    "AIMName": "PersonalStatusExtraction",
    "PortName": "Meaning1"
},
{
  "Output": {
"AIMName": "LanguageUnderstanding",
"PortName": "ParticipantID2"
   "AIMName": "PersonalStatusExtraction",
"PortName": "ParticipantID2"
   }
},
{
   "Output": {
    "AIMName": "VisualSceneDescription",
      "PortName": "FaceDescriptors"
   },
"Input": {
      "AIMName": "PersonalStatusExtraction",
"PortName": "FaceDescriptors"
   }
},
{
   "Output": {
    "AIMName": "VisualSceneDescription",
      "PortName": "BodyDescriptors2"
   },
"Input": {
    TMName'
      "AIMName": "PersonalStatusExtraction",
"PortName": "BodyDescriptors2"
  }
},
{
   "Output": {
"AIMName": "VisualSceneDescription",
"PortName": "FaceObject"
  },
"Input": {
``MName'
      "AIMName": "FaceRecognition",
"PortName": "FaceObject"
   }
},
{
   "_comment": "Input to fifth AIM column"
},
{
  "Output": {
"AIMName": "SpeakerRecognition",
"PortName": "SpeakerID"
   },
"Input": {
    TMName'
      "AIMName": "DialogueProcessing",
"PortName": "SpeakerID"
   }
},
{
   "Output": {
    "AIMName": "LanguageProcessing",
```

```
"PortName": "Meaning2"
  "AIMName": "DialogueProcessing",
"PortName": "Meaning2"
   }
},
{
   "Output": {
    "AIMName": "PersonalStatusExtraction",
      "PortName": "ParticipantID3"
   },
   "Input": {
      "AIMName": "DialogueProcessing",
"PortName": "ParticipantID3"
  }
},
{
   "Output": {
"AIMName": "LanguageProcessing",
"PortName": "RefinedText"
   },
"Input": {
      "AIMName": "DialogueProcessing",
"PortName": "RefinedText"
   }
},
{
  "Output": {
"AIMName": "PersonalStatusExtraction",
"PortName": "InputPersonalStatus"
   {,
"Input": {
    "AIMName": "DialogueProcessing",
    "PortName": "InputPersonalStatus"
   }
},
{
   "Output": {
"AIMName": "FaceRecognition",
"PortName": "FaceID"
   "AIMName": "DialogueProcessing",
"PortName": "FaceID"
   }
},
{
   ...
     _comment": "Input to sixth AIM column"
},
{
  "Output": {
    "AIMName": "DialogueProcessing",
      "PortName": "MachinePersonalStatus"
   },
"Input": {
    Thisme'
      "AIMName": "PersonalStatusDisplay",
"PortName": "MachinePersonalStatus"
  }
},
{
   "Output": {
"AIMName": "DialogueProcessing",
"PortName": "MachineText"
  },
"Input": {
TMName
      "AIMName": "PersonalStatusDisplay",
"PortName": "MachineText"
   }
},
{
   "_comment": "Input to AIW output"
},
{
```

```
"Output": {
    "AIMName": "PersonalStatusDisplay",
    "PortName": "MachinePortableAvatar"
    },
    "Input": {
        "AIMName": "",
        "PortName": "MachinePortableAvatar"
    }
    }
    ],
    "Implementations": [],
    "ResourcePolicies": [],
    "Documentation": [
    {
        "Type": "tutorial",
        "URI": "https://mpai.community/standards/mpai-mmc/"
    }
}
```

4.2 AIM Metadata

AIM Metadata can be found at:

```
AudioSceneDescription: https://schemas.mpai.community/CAE/V2.0/ASD/AudioSceneDescription.json
VisualSceneDescription: https://schemas.mpai.community/PAF/V2.0/CTX/VisualSceneDescription.json
SpeechRecogniton: https://schemas.mpai.community/MMC/V2.0/CPS/SpeechRecogniton.json
AudioVisualAlignment: https://schemas.mpai.community/PAF/V1.0/CTX/AudioVisualAlignment.json
VisualObjectIdentification: ttps://schemas.mpai.community/OSD/V1.0/VOI/VisualObjectIdentifica-
tion.json
LanguageUnderstanding: https://schemas.mpai.community/MMC/V2.0/CPS/LanguageUnderstanding.json
SpeakerRecognition: https://schemas.mpai.community/MMC/V2.0/HCI/SpeakerRecognition.json
```

```
PersonalStatusExtraction: https://schemas.mpai.community/MMC/V2.0/PSE/PersonalStatusExtrac-
tion.json
```

FaceRecognition: https://schemas.mpai.community/MMC/V2.0/HCI/FaceRecognition.json DialogueProcessing: https://schemas.mpai.community/MMC/V2.0/CPS/DialogueProcessing.json PersonalStatusDisplay: https://schemas.mpai.community/PAF/V2.0/PSD/PersonalStatusDisplay.json

5 Metadata for MMC-CWE

```
{
   "$schema":"https://json-schema.org/draft/2020-12/schema",
   "$id":"https://schemas.mpai.community/AIF/V1.0/AIW-AIM-metadata.schema.json",
   "title":" AIW/AIM metadata for CWE AIM v2 ",
   "Identifier":{
       "ImplementerID":{
          "Description":"String assigned by the MPAI Store",
"Type":"String"
      "Standard":"MPAI-MMC",
          "AIW":"MMC-CWE",
"AIM":"MMC-CWE",
"Version":"2"
      }
   },
"APIProfile":"Basic"
"""This "
   "Description":"This AIW performs Conversation with Emotion.",
   "Types":[
      {
          "Name":"Selection_t",
          "Type":"{Text_t | Speech_t}"
      },
      ł
          "Name":"Text_t",
"Type":"{uint8[] | uint16[]}"
      },
      {
```

```
"Name":"Speech_t",
"Type":"uint16[]"
         },
         {
                 "Name":"Video_t",
"Type":" uint24[]"
        }
],
"Ports":[
        {
                "Name":"InputSelection",
"Direction":"InputOutput",
"RecordType":"Selection_t",
"Technology":"Software",
"Protocol":"",
"
                 "IsRemote":false
        },
{
                "Name":"InputText1",
"Direction":"InputOutput",
"RecordType":"Text_t",
"Technology":"Software",
"Protocol":"",
"
                 "IsRemote":false
         },
         {
                "Name":"InputText2",
"Direction":"InputOutput",
"RecordType":"Text_t",
"Technology":"Software",
"Protocol":"",
                 "IsRemote":false
         },
{
                 "Name":"InputSpeech",
                Name : InputSpeech ,
"Direction":"InputOutput",
"RecordType":"Speech_t",
"Technology":"Software",
"Protocol":"",
"IsRemote":false
        },
         {
                 "Name":"InputVideo",
                 "Direction":"InputVideo,
"RecordType":"Video_t",
"Technology":"Software",
"Protocol":"",
                 "IsRemote":false
         },
         {
                "Name":"OutputText",
"Direction":"OutputInput",
"RecordType":"Text_t",
"Technology":"Software",
"Protocol":"",
"IsRemote":false
         },
{
                 "Name": "MachineText",
                "Name": "Machinelext",
"Direction": "OutputInput",
"RecordType": "Text_t",
"Technology": "Software",
"Protocol": "",
"IsRemote": false
         },
         {
                 "Name": "MachineSpeech",
                 "Direction":"OutputInput",
"RecordType":"Speech_t",
"Technology":"Software",
"Protocol":"",
                 "IsRemote":false
         },
{
```

```
"Name": "MachineFace",
        "Direction":"OutputInput",
"RecordType":"Video_t",
"Technology":"Software",
"Protocol":"",
        "IsRemote":false
    }
],
"SubAIMs":[
    {
        "Name":"SpeechRecogniton",
"Identifier":{
             "ImplementerID":"/* String assigned by MPAI Store */",
            "Specification":{

"Standard":"MPAI-MMC",

"AIW":"MMC-CWE",

"AIM":"SpeechRecogniton",

"Version":"2"
            }
        }
    },
    {
         "Name":"VideoAnalysis",
        "Identifier":{
            "ImplementerID":"/* String assigned by MPAI Store */",
            "Specification":{
                "Standard":"MPAI-MMC",
"AIW":"MMC-CWE",
"AIM":"VideoAnalysis",
                "Version":"2"
            }
        }
    },
{
         "Name": "LanguageUnderstanding",
        "Identifier":{
             "ImplementerID":"/* String assigned by MPAI Store */",
            "Specification":{
                "Standard":"MPAI-MMC",
"AIW":"MMC-CWE",
"AIM":"LanguageUnderstanding",
"Version":"2"
            }
        }
    },
    {
        "Name": "EmotionFusion",
        "Identifier":{
             "ImplementerID":"/* String assigned by MPAI Store */",
            "Specification":{
                 'Standard":"MPAI-MMC",
                "AIW":"MMC-CWE",
"AIM":"EmotionFusion",
                "Version":"2"
            }
        }
    },
        "Name": "DialogProcessing",
        "Identifier":{
            "ImplementerID":"/* String assigned by MPAI Store */",
            "Specification":{
                 "Standard":"MPAI-MMC",
                "AIW":"MMC-CWE",
"AIM":"DialogProcessing",
                "Version":"2"
            }
        }
    },
    ł
        "Name":"SpeechSynthesisEmotion",
         "Identifier":{
            "ImplementerID":"/* String assigned by MPAI Store */",
"Specification":{
```

```
"Standard": "MPAI-MMC",
                    "AIW":"MMC-CWE",
"AIM":"SpeechSynthesis",
                    "Version":"2"
               }
          }
     },
{
          "Name":"LipsAnimation",
"Identifier":{
               "ImplementerID":"/* String assigned by MPAI Store */",
"Specification":{
"Standard":"MPAI-MMC",
"AIW":"MMC-CWE",
"AIM":"LipsAnimation",
                    "Version":"2"
               }
          }
     }
],
"Topology":[
     {
          "Output":{
               "AIMName":"",
               "PortName":"InputSpeech"
         },
"Input":{
    "AIMName":"SpeechRecognitionEmotion",
    "PortName":"InputSpeech"
     },
{
          "Output":{
               "AIMName":"",
"PortName":"InputVideo"
          },
"Input":{
               "AIMName":"VideoAnalysis",
"PortName":"InputVideo"
          }
     },
     {
          "Output":{
               "AIMName":"",
"PortName":"InputText2"
          },
"Input":{
               "AIMName":"LanguageUnderstanding",
"PortName":"InputText2"
          }
     },
     {
          "Output":{
               "AIMName":"SpeechRecognitionEmotion",
"PortName":"RecognisedText"
         },
"Input":{
"''<sup>MNa</sup>
               "AIMName":"LanguageUnderstanding",
"PortName":"RecognisedText"
          }
     },
{
          "Output":{
               "AIMName":"LanguageUnderstanding",
"PortName":"EmotionText"
          },
"Input":{
               "AIMName":"EmotionFusion",
"PortName":"EmotionText"
          }
     },
     {
          "Output":{
               "AIMName":"SpeechRecognitionEmotion",
```

```
"PortName": "EmotionSpeech"
    },
"Input":{
"AIMName":"EmotionFusion",
"PortName":"EmotionSpeech"
},
{
      "Output":{
          "AIMName":"VideoAnalysis",
"PortName":"EmotionVideo"
     "AIMName":"EmotionFusion",
"PortName":"EmotionVideo"
     }
},
{
     "Output":{
    "AIMName":"",
    "PortName":"InputSelection"
     },
"Input":{
"MNa
          "AIMName":"DialogueProcessing",
"PortName":"InputSelection"
     }
},
{
      "Output":{
          "AIMName":"",
"PortName":"InputText1"
    },
"Input":{
    "AIMName":"DialogueProcessing",
    "PortName":"InputText1"
},
{
     "Output":{
"AIMName":"LanguageUnderstanding",
"PortName":"Meaning"
     },
"Input":{
"AIMName":"DialogProcessing",
"PortName":"Meaning"
},
{
      "Output":{
           "AIMName":"LanguageUnderstanding",
"PortName":"RefinedText"
     },
"Input":{
    TMNa
           "AIMName":"DialogProcessing",
"PortName":"RefinedText"
     }
},
{
     "Output":{
"AIMName":"EmotionFusions",
"PortName":"InputEmotion"
     },
"Input":{
"''<sup>MNa</sup>
          "AIMName":"DialogProcessing",
"PortName":"InputEmotion"
     }
},
{
      "Output":{
          "AIMName":"DialogProcessing",
"PortName":"MachineText2"
     },
"Input":{
"MNa
           "AIMName":"SpeechSynthesisEmotion",
```

```
"PortName": "MachineText2"
          }
     },
{
          "Output":{
               "AIMName":"DialogProcessing",
"PortName":"MachineEmotion"
          },
"Input":{
    "AIMName":"SpeechSynthesisEmotion",
    "PortName":"MachineEmotion"
     },
     {
           "Output":{
               "AIMName":"SpeechSynthesisEmotion",
"PortName":"MachineSpeech"
          },
"Input":{
               "AIMName":"LipsAnimation",
"PortName":"MachineSpeech"
          }
     },
     {
          "Output":{
"AIMName":"DialogueProcessing",
"PortName":"MachineEmotion"
          },
"Input":{
"``™Na
               "AIMName":"LipsAnimation",
"PortName":"MachineEmotion"
          }
     },
{
           "Output":{
               "AIMName":"DialogProcessing",
"PortName":"MaxhineText1"
          },
"Input":{
    "AIMName":"",
    "+Name":"Name":"
               "PortName": "MachineText1"
          }
     },
     {
          "Output":{
    "AIMName":"SpeechSynthesisEmotion",
    "PortName":"MachineSpeech"
          },
"Input":{
               "AIMName":"LipsAnimation",
"PortName":" SpeechSegment"
          }
     },
     {
           "Output":{
               "AIMName":"LipsAnimation",
"PortName":"MachineFace"
          },
"Input":{
               "AIMName":"",
"PortName":"MachineFace"
          }
     }
],
"Implementations":[
],
"ResourcePolicies":[
],
"Documentation":[
     {
          "Type":"tutorial",
"URI":"https://mpai.community/standards/mpai-mmc/"
```

}] }

5.2 AIM Metadata

AIM Metadata can be found at:

SpeechRecognitionEmotion: https://schemas.mpai.community/MMC/V2.0/CWE/SpeechRecognitionEmotion.json

```
FaceEmotionExtraction: https://schemas.mpai.community/MMC/V2.0/CWE/FaceEmotionExtraction.json
LanguageUnderstanding: https://schemas.mpai.community/MMC/V2.0/CPS/LanguageUnderstanding.json
EmotionFusion: https://schemas.mpai.community/MMC/V2.0/CWE/EmotionFusion.json
DialogueProcessing: https://schemas.mpai.community/MMC/V2.0/CPS/DialogueProcessing.json
SpeechSynthesisEmotion: https://schemas.mpai.community/MMC/V2.0/CPS/SpeechSynthesisEmotion.json
LipsAnimation: https://schemas.mpai.community/MMC/V2.0/CPS/LipsAnimation.json
```

6 Metadata for MMC-MQA

```
{
   "$schema":"https://json-schema.org/draft/2020-12/schema"
   "$id":"https://mpai.community/standards/resources/MPAI-AIF/V1.0/AIW-AIM-
metadata.schema.json",
   "title":" AIW/AIM metadata for MQA AIF v2 ",
   "Identifier":{
       "ImplementerID":"/* String assigned by MPAI Store */",
       "Specification":{
          "Standard": "MPAI-MMC",
          "AIW": "MMC-MQA",
"AIM": "MMC-MQA",
          "Version":"2"
      }
   },
"APIProfile":"Main",
"Description":" This AIF is used to call the AIW of MQA",
""
       {
          "Name":"Speech_t",
"Type":"uint16[]"
      },
       {
          "Name":"Video_t"
          "Type":" uint24[]"
       },
       {
          "Name":"Text_t",
"Type":"{uint8[] | uint16[]}"
      },
{
          "Name":"Emotion_t",
          "Type":"{byte emotionDegree: string<256 emotionName: string<256 emotionSet-
Name}"
       },
       {
          "Name":"ObjectIdentifier_t"
          "Type":"{string objectImageLabel; float32 confidenceLevel}"
       },
       Ł
          "Name":"Meaning_t",
"Type":"{Tagging_t POS_tagging; Tagging_t NE_tagging; Tagging_t dependency_tag-
ging; Tagging_t SRL_tagging}"
       }.
       {
          "Name": "Tagging_t"
          "Type":"{string<256 set; string<256 result}"
       },
       {
```

```
"Name":"InputSelection_t",
                 "Type":"{Text_t | Speech_t}"
          },
           {
"Name":"Intention_t",
"Type":"{string<256 qtopic; string<256 qfocus; string<256 qLAT; string<256 qSAT; string<256 qdomain}"
          },
           {
                "Name":"SpeechFeatures_t",
"Type":"{byte pitch; string<256 tone; string<256 intonation; string<256 inten-
sity; string<256 speed; Emotion_t emotion; float32[] NNspeechFeatures}"
     ],
"Ports":[
          {
                 "Name":"InputSelection"
                "Direction":"InputOutput",
"RecordType":"InputSelection_t",
"Technology":"Software",
"Protocol":"",
                "IsRemote":false
          },
           {
                "Name":"InputText1",
                "Direction":"InputOutput",
"RecordType":"Text_t",
"Technology":"Software",
"Protocol":"",
                 "IsRemote":false
          },
{
                 "Name":"InputText2",
                "Direction":"InputText2 ,
"Direction":"InputOutput",
"RecordType":"Text_t",
"Technology":"Software",
"Protocol":"",
                 "IsRemote":false
          },
           {
                 "Name":"InputSpeech",
                "Direction":"InputSpeech,
"RecordType":"Speech_t",
"Technology":"Software",
"Protocol":"",
                 "IsRemote":false
          },
{
                 "Name":"InputVideo",
                "Direction":"InputUntput",
"RecordType":"Video_t",
"Technology":"Software",
"Protocol":"",
                 "IsRemote":false
          },
           {
                "Name":"OutputText",
"Direction":"OutputInput",
"RecordType":"Text_t",
                "Technology":"Software",
"Protocol":"",
                "IsRemote":false
          },
{
                 "Name":" OutputSpeech",
                Name := OutputSpeech",
"Direction":"OutputInput",
"RecordType":"Speech_t",
"Technology":"Software",
"Protocol":"",
"TepPerter".f. 7
                 "IsRemote":false
          }
     ],
"SubAIMs":[
           {
```

```
"Name": "SpeechRecogniton",
       "Identifier":{
       "ImplementerID":"/* String assigned by MPAI Store */",
    "Specification":{
              "Standard":"MPAI-MMC",
"AIW":"MMC-MQA",
"AIW":"SpeechRecogniton",
               "Version":"1"
           }
       }
   },
{
       "Name":"VideoAnalysis",
       "Identifier":{
       "ImplementerID":"/* String assigned by MPAI Store */",
            'Specification":{
               "Standard":"MPAI-MMC",
              "AIW":"MMC-CWE",
"AIM":"VideoAnalysis",
               "Version":"1"
           }
       }
   },
   {
       "Name":"LanguageUnderstanding",
       "Identifier":{
       "ImplementerID":"/* String assigned by MPAI Store */",
"Specification":{
    "Standard":"MPAI-MMC",
              "AIW": "MMC-MQA",
"AIM": "LanguageUnderstanding",
               "Version":"1"
           }
       }
   },
{
       "Name":"QuestionAnalysis",
       "Identifier":{
       "ImplementerID":"/* String assigned by MPAI Store */",
            'Specification":{
               "Standard": "MPAI-MMC",
              "AIW":"MMC-MQA",
"AIM":"QuestionAnalysis",
               "Version":"1"
           }
       }
   },
   {
       "Name":"QuestionAnswering",
       "Identifier":{
       "ImplementerID":"/* String assigned by MPAI Store */",
            'Specification":{
               "Standard": "MPAI-MMC",
               "AIW": "MMC-MQA",
"AIM": "QuestionAnswering",
               "Version":"1"
           }
       }
   },
{
       "Name":"SpeechSynthesis",
       "Identifier":{
       "ImplementerID":"/* String assigned by MPAI Store */",
"Specification":{
               "Standard": "MPAI-MMC",
               "AIW": "MMC-MQA",
"AIM": "SpeechSynthesis",
               "Version":"1"
           }
       }
   }
],
"Topology":[
```

```
"Output":{
           "AIMName":""
           "PortName":"InputText1"
     },
"Input":{
"AIMName":"LanguageUnderstanding",
"PortName":"InputText1"
},
{
     "Output":{
"AIMName":"",
"PortName":"InputText2"
     },
"Input":{
    "AIMName":"QuestionAnswering",
    "PortName":"InputText2"
},
{
     "Output":{
"AIMName":"SpeechRecognition",
"PortName":"RecognisedText1"
     },
"Input":{
"AIMName":"LanguageUnderstanding",
"PortName":"RecognisedText1"
},
{
     "Output":{
"AIMName":"SpeechRecognition",
"PortName":"RecognisedText2"
     },
"Input":{
"``MNai
           "AIMName":"QuestionAnswering",
"PortName":"RecognisedText2"
      }
},
{
      "Output":{
           "AIMName":"QuestionAnswering",
"PortName":"ReplyText"
     },
"Input":{
"AIMName":"SpeechSynthesis",
"PortName":"ReplyText"
},
{
     "Output":{
"AIMName":"QuestionAnswering",
"PortName":"OutputText"
     },
"Input":{
           "AIMName":"",
"PortName":"OutputText"
      }
},
{
      "Output":{
           "AIMName":"",
"PortName":"InputSpeech"
     },
"Input":{
"AIMName":"SpeechRecognition",
"PortName":"InputSpeech"
},
{
     "Output":{
"AIMName":"SpeechSynthesis",
"PortName":"OutputSpeech"
      },
```

```
"Input":{
                    "AIMName":""
                    "PortName": "OutputSpeech"
              }
         },
{
              "Output":{
"AIMName":"",
"PortName":"InputVideo"
              },
"Input":{
"``MNai
                   "AIMName":"VideoAnalysis",
"PortName":"InputVideo"
              }
         },
{
               "Output":{
                   "AIMName":"LanguageUnderstanding",
"PortName":"Meaning_1"
              },
"Input":{
                   "AIMName":"QuestionAnswering",
"PortName":"Meaning_1"
              }
         },
{
              "Output":{
    "AIMName":"LanguageUnderstanding",
    "PortName":"Meaning_2"
              },
"Input":{
    "AIMName":"QuestionAnalysis",
    "PortName":"Meaning_2"
         },
{
              "Output":{
                   "AIMName":"QuestionAnalysis",
"PortName":"Intention"
              },
"Input":{
"^™Nar
                   "AIMName":"QuestionAnswering",
"PortName":"Intention"
              }
         },
{
               "Output":{
                   "AIMName":"VideoAnalysis",
"PortName":"ObjectIdentifier"
              },
"Input":{
"AIMName":"LanuguageUnderstanding",
"PortName":"ObjectIdentifier"
         }
    ],
"Implementations":[
    ],
"ResourcePolicies":[
    ],
"Documentation":[
          {
              "Type":"tutorial",
"URI":"https://mpai.community/standards/mpai-mmc/"
         }
    ]
}
```

AIM Metadata can be found at:

VisualSceneDescription: https://schemas.mpai.community/PAF/V2.0/CTX/VisualSceneDescription.json VisualObjectIdentification: https://schemas.mpai.community/OSD/V1.0/VOI/VisualObjectIdentification.json

```
SpeechRecogniton: https://schemas.mpai.community/MMC/V2.0/CWE/SpeechRecogniton.json
LanguageUnderstanding: https://schemas.mpai.community/MMC/V2.0/CPS/LanguageUnderstanding.json
QuestionAnalysis: https://schemas.mpai.community/MMC/V2.0/MQA/QuestionAnalysis.json
QuestionAnswering: https://schemas.mpai.community/MMC/V2.0/MQA/QuestionAnswering.json
SpeechSynthesis: https://schemas.mpai.community/PAF/V1.0/PSD/SpeechSynthesis.json
```

7 Metadata for MMC-UST

7.1 AIW Metadata

```
{
   "$schema":"https://json-schema.org/draft/2020-12/schema",
   "$id":"https://schemas.mpai.community/AIF/V1.0/AIW-AIM-metadata.schema.json",
"title":" AIW/AIM metadata for UST AIM v2 ",
   "Identifier":{
        "ImplementerID":"/* String assigned by IIDRA */",
        "Specification":{
"Standard":"MPAI-MMC",
            "AIW":"MMC-UST",
"AIM":"MMC-UST",
            "Version":"1"
        }
   },
"APIProfile":"Basic",
"Description":" This AIF is used to call the AIW of UST",
"""
        {
            "Name":"Speech_t",
"Type":"uint16[]"
        },
        {
            "Name":"InputSelection_t",
            "Type":"Speech_t | Text_t"
        },
        ł
            "Name":"Text t"
            "Type":"{uint8[] | uint16[]}"
        },
        {
            "Name":"Language_t",
            "Type":"uint8[]'
        }
   ],
"Ports":[
        {
            "Name":"InputSelection"
            "Direction": "InputOutput",
"RecordType": "InputSelection_t",
            "Technology":"Software",
"Protocol":"",
            "IsRemote":false
       },
{
            "Name": "RequestedLanguage",
            "Direction":"InputOutput",
"RecordType":"uint8[5] Language_t",
"Technology":"Software",
"Protocol":"",
            "IsRemote":false
        },
            "Name":"InputText"
            "Direction":"InputOutput",
"RecordType":"Text_t",
```

```
"Technology":"Software",
"Protocol":"",
"IsRemote":false
     },
     {
           "Name":"InputSpeech1",
          "Direction":"InputOutput",
"RecordType":"Speech_t",
"Technology":"Software",
"Protocol":"",
           "IsRemote":false
     },
     {
          "Name":"InputSpeech2",
"Direction":"InputOutput",
"RecordType":"Speech_t",
"Technology":"Software",
"Protocol":"",
           "IsRemote":false
     },
{
           "Name":"TranslatedText",
          "Name":"TranslatedText",
"Direction":"OutputInput",
"RecordType":"Text_t",
"Technology":"Software",
"Protocol":"",
"IsRemote":false
     },
     {
          "Name":"TranslatedSpeech",
"Direction":"OutputInput",
"RecordType":"Speech_t",
          "Technology":"Software",
"Protocol":"",
           "IsRemote":false
     }
],
"SubAIMs":[
     {
          "Name":"SpeechRecogniton",
"Identifier":{
                "ImplementerID":"/* String assigned by IIDRA */",
"Specification":{
"Standard":"MPAI-MMC",
                     "AIW":"MMC-UST",
"AIM":"SpeechRecogniton",
                     "Version":"1"
               }
          }
     },
{
           "Name":"Translation",
           "Identifier":{
                "ImplementerID":"/* String assigned by IIDRA */",
"Specification":{
"Standard":"MPAI-MMC",
                     "AIW": "Translation",
                     "Version":"1"
               }
          }
     },
     {
           "Name": "SpeechFeatureExtraction",
           "Identifier":{
                "ImplementerID":"/* String assigned by IIDRA */",
                "Specification":{
                     "Standard": "MPAI-MMC",
                     "AIW":"MMC-UST",
"AIM":"SpeechFeatureExtraction",
                     "Version":"1"
               }
          }
     },
```

```
{
           "Name":"SpeechSynthesis",
"Identifier":{
                "ImplementerID":"/* String assigned by IIDRA */",
"Specification":{
"Standard":"MPAI-MMC",
"AIW":"MMC-UST",
"AIM":"SpeechSynthesis",
"Version":"1"
                }
          }
     }
],
"Topology":[
           "Output":{
                "AIMName":""
                "PortName": "RequestedLanguage"
          },
"Input":{
                "AIMName":"Translation",
"PortName":"RequestedLanguage"
           }
    },
{
           "Output":{
                "AIMName":"",
"PortName":"InputText"
          },
"Input":{
                "AIMName":"Translation",
"PortName":"InputText "
           }
     },
      {
           "Output":{
"AIMName":""
                "PortName":"InputSpeech1"
          },
"Input":{
"AIMName":"SpeechRecognition",
"PortName":"InputSpeech1"
     },
{
           "Output":{
                "AIMName":"",
"PortName":"InputSpeech2"
          },
"Input":{
"^™Nar
                "AIMName":"SpeechFeatureExtraction",
"PortName":"InputSpeech2"
           }
     },
      {
           "Output":{
    "AIMName":"SpeechSynthesis",
    "PortName":"TranslatedSpeech"
          },
"Input":{
"AIMName":"",
"PortName":"TranslatedSpeech"
    },
{
           "Output":{
                "AIMName":"SpeechFeatureExtraction",
"PortName":"SpeechFeatures"
          },
"Input":{
"AIMName":"SpeechSynthesis",
"PortName":"SpeechFeatures"
     },
```

```
{
              "Output":{
                   "AIMName":"SpeechRecognition",
"PortName":"RecognizedText"
              },
"Input":{
    TMNa
                   "AIMName":"Translation",
"PortName":"RecognizedText"
              }
         },
         {
              "Output":{
                   "AIMName":"Translation",
"PortName":"TranslatedText"
             },
"Input":{
``<sup>MNa</sup>
                   "AIMName":"SpeechSynthesis",
"PortName":"TranslatedText"
              }
         },
{
              "Output":{
                   "AIMName":"Translation",
"PortName":"TranslatedText"
             },
"Input":{
    TMNar
                   "AIMName":"".
                   "PortName": "TranslatedText"
              }
         }
    ],
"Implementations":[
    ],
"ResourcePolicies":[
    ],
"Documentation":[
         {
              "Type":"tutorial",
"URI":"https://mpai.community/standards/mpai-mmc/"
         }
    ]
}
```

AIM Metadata can be found at:

SpeechRecognition: https://schemas.mpai.community/MMC/V2.0/CPS/SpeechRecognition.json
Translation: https://schemas.mpai.community/MMC/V2.0/UST/Translation.json
SpeechDescription: https://schemas.mpai.community/MMC/V2.0/PSE/SpeechDescription.json
SpeechSynthesis: https://schemas.mpai.community/PAF/V1.0/PSD/SpeechSynthesis.json

8 Metadata for MMC-BST

8.1 AIW Metadata

```
{
    "$schema":"https://json-schema.org/draft/2020-12/schema",
    "$id":"https://schemas.mpai.community/AIF/V1.0/AIW-AIM-metadata.schema.json",
    "title":" AIW/AIM metadata BST AIM v2 ",
    "Identifier":{
        "ImplementerID":"/* String assigned by IIDRA */",
        "Specification":{
            "Standard":"MPAI-MMC",
            "AIW":"MMC-BST",
            "AIM":"MMC-BST",
            "Version":"1"
        }
}
```

```
{
           "Name":"Speech_t",
"Type":"uint16[]"
     },
      {
           "Name":"InputSelection_t",
           "Type":"Speech_t | Text_t"
     },
     {
           "Name":"Text_t",
"Type":"{uint8[] | uint16[]}"
     },
      {
           "Name":"Language_t",
"Type":"uint8[]"
     }
],
"Ports":[
     {
           "Name":"InputSelection",
           "Direction":"InputOutput",
"RecordType":"InputSelection_t",
           "Technology":"Software",
"Protocol":"",
           "IsRemote":false
     },
{
           "Name": "RequestedLanguage",
          "Direction":"InputOutput",
"RecordType":"uint8[5] Language_t",
"Technology":"Software",
"Protocol":"",
"IsRemote":false
     },
{
           "Name":"InputText1",
           "Direction":"InputText1,
"RecordType":"Text_t",
"Technology":"Software",
"Protocol":"",
           "IsRemote":false
     },
{
          "Name":"InputText2",
"Direction":"InputOutput",
"RecordType":"Text_t",
"Technology":"Software",
"Protocol":"",
           "IsRemote":false
     },
{
          "Name":"InputSpeech1",
"Direction":"InputOutput",
"RecordType":"Speech_t",
"Technology":"Software",
"Protocol":"",
           "IsRemote":false
     },
      {
          "Name":"InputSpeech2",
"Direction":"InputOutput",
"RecordType":"Speech_t",
"Technology":"Software",
"Protocol":"",
           "IsRemote":false
     },
{
           "Name":"InputSpeech3",
           "Direction":"InputOutput",
"RecordType":"Speech_t",
```

```
"Technology":"Software",
"Protocol":"",
"IsRemote":false
     },
     {
          "Name":"InputSpeech4",
          "Direction":"InputOutput",
"RecordType":"Speech_t",
"Technology":"Software",
"Protocol":"",
          "IsRemote":false
     },
     {
          "Name":"TranslatedText1",
"Direction":"OutputInput",
"RecordType":"Text_t",
          "Technology":"Software",
"Protocol":"",
          "IsRemote":false
     },
     {
          "Name":"TranslatedText2"
          "Direction":"OutputInput",
"RecordType":"Text_t",
"Technology":"Software",
"Protocol":"",
          "IsRemote":false
     },
     {
          "Name":"TranslatedSpeech1",
          "Direction":"OutputInput",
"RecordType":"Speech_t",
          "Technology":"Software",
"Protocol":"",
          "IsRemote":false
     },
{
          "Name":"TranslatedSpeech2",
          "Direction":"OutputInput",
"RecordType":"Speech_t",
"Technology":"Software",
"Protocol":"",
          "IsRemote":false
     }
],
"SubAIMs":[
     {
          "Name":"SpeechRecogniton",
"Identifier":{
              "ImplementerID":"/* String assigned by IIDRA */",
              "Specification":{
"Standard":"MPAI-MMC",
"AIW":"MMC-BST",
                   "AIM":"SpeechRecogniton",
"Version":"1"
              }
         }
     },
     {
          "Name":"Translation",
          "Identifier":{
              "ImplementerID":"/* String assigned by IIDRA */",
              "Specification":{
"Standard":"MPAI-MMC",
                   "AIW": "MMC-BST",
"AIM": "Translation",
                   "Version":"1"
              }
         }
     },
{
          "Name":"SpeechFeatureExtraction",
          "Identifier":{
               "ImplementerID":"/* String assigned by IIDRA */",
```

```
"Specification":{
                    "Standard":"MPAI-MMC",
"AIW":"MMC-BST",
"AIM":"SpeechFeatureExtraction",
                     "Version":"1"
               }
          }
     },
{
          "Name": "SpeechSynthesis",
          "Identifier":{
"ImplementerID":"/* String assigned by IIDRA */",
               "Specification":{

"Standard":"MPAI-MMC",

"AIW":"MMC-BST",

"AIM":"SpeechSynthesis",

"Version":"1"
               }
          }
     }
],
"Topology":[
      {
           "Output":{
               "AIMName":""
               "PortName": "RequestedLanguage "
         },
"Input":{
"AIMName":"Translation",
"PortName":"RequestedLanguage"
     },
      {
          "Output":{
    "AIMName":"",
    "PortName":"InputText1"
          },
"Input":{
               "AIMName":"Translation",
"PortName":"InputText1 "
          }
     },
{
          "Output":{
               "AIMName":"",
"PortName":"InputText2"
         },
"Input":{
"AIMName":"Translation",
"PortName":"InputText2"
     },
{
          "Output":{
               "AIMName":"",
"PortName":"InputSpeech1"
          },
"Input":{
    "AIMName":"SpeechRecognition",
    "PortName":"InputSpeech1"
     },
      {
           "Output":{
               "AIMName":"",
               "PortName":"InputSpeech2"
          },
"Input":{
<sup>TMNai</sup>
               "AIMName":"SpeechRecognition",
"PortName":"InputSpeech2"
          }
     },
{
          "Output":{
```

```
"AIMName":"".
          "PortName": "InputSpeech3"
     },
"Input":{
"\TMNa
          "AIMName":"SpeechFeatureExtraction",
"PortName":"InputSpeech3"
     }
},
{
     "Output":{
           "AIMName":""
          "PortName":"InputSpeech4"
    },
"Input":{
          "AIMName":"SpeechFeatureExtraction",
"PortName":"InputSpeech4"
     }
},
{
      "Output":{
          "AIMName":"SpeechSynthesis",
"PortName":"TranslatedSpeech1"
     },
"Input":{
          "AIMName":"",
"PortName":"TranslatedSpeech1"
     }
},
{
      "Output":{
          "AIMName":"SpeechSynthesis",
"PortName":"TranslatedSpeech2"
    },
"Input":{
"AIMName":"",
"PortName":"TranslatedSpeech2"
},
{
      "Output":{
          "AIMName":"SpeechFeatureExtraction",
"PortName":"SpeechFeatures1"
     },
"Input":{
          "AIMName":"SpeechSynthesis",
"PortName":"SpeechFeatures1"
     }
},
{
     "Output":{
    "AIMName":"SpeechFeatureExtraction",
    "PortName":"SpeechFeatures2"
    },
"Input":{
"^TMNa
          "AIMName":"SpeechSynthesis",
"PortName":"SpeechFeatures2"
     }
},
{
     "Output":{
          "AIMName":"SpeechRecognition",
"PortName":"RecognizedText1"
    },
"Input":{
"AIMName":"Translation",
"PortName":"RecognizedText1"
},
{
      "Output":{
          "AIMName":"SpeechRecognition",
"PortName":"RecognizedText2"
     },
"Input":{
```

```
"AIMName": "Translation",
                  "PortName": "RecognizedText2"
             }
        },
         {
              "Output":{
                  "AIMName":"Translation",
"PortName":"TranslatedText1"
             },
"Input":{
                   "AIMName":""
                  "PortName":"TranslatedText1"
             }
        },
{
              "Output":{
                  "AIMName":"Translation",
"PortName":"TranslatedText2"
             },
"Input":{
<sup>TMNai</sup>
                  "AIMName":"",
"PortName":"TranslatedText2"
             }
        },
{
              "Output":{
                  "AIMName":"Translation",
"PortName":"TranslatedText3"
             },
"Input":{
"MNa
                  "AIMName":"SpeechSynthesis",
"PortName":"TranslatedText3"
             }
        },
         {
              "Output":{
                  "AIMName":"Translation",
"PortName":"TranslatedText4"
             },
"Input":{
``<sup>MNa</sup>
                  "AIMName":"SpeechSynthesis",
"PortName":"TranslatedText4"
             }
         }
    ],
"Implementations":[
    ],
"ResourcePolicies":[
    ],
"Documentation":[
         {
             "Type":"tutorial",
"URI":"https://mpai.community/standards/mpai-mmc/"
         }
    ]
}
```

AIM Metadata can be found at:

```
SpeechRecognition: https://schemas.mpai.community/MMC/V2.0/CPS/SpeechRecognition.json
Translation: https://schemas.mpai.community/MMC/V2.0/UST/Translation.json
SpeechDescription: https://schemas.mpai.community/MMC/V2.0/PSE/SpeechDescription.json
SpeechSynthesis: https://schemas.mpai.community/PAF/V1.0/PSD/SpeechSynthesis.json
```

9 Metadata for MMC-MST

9.1 AIW Metadata

```
{
    "$schema":"https://json-schema.org/draft/2020-12/schema",
    "$id":"https://schemas.mpai.community/AIF/V1/AIW-AIM-metadata.schema.json",
"title":" AIW/AIM metadata MST AIM v2 ",
    "Identifier":{
          "ImplementerID":"/* String assigned by IIDRA */",
         "Specification":{
"Standard":"MPAI-MMC",
              "AIW":"MMC-MST",
"AIM":"MMC-MST",
"Version":"1"
         }
    },
    "APIProfile":"Main",
    "Description":" This AIF is used to call the AIW of MST",
    "Types":[
         {
              "Name":"Speech_t",
"Type":"uint16[]"
         },
          {
              "Name":"InputSelection_t",
"Type":"Speech_t | Text_t"
         },
          {
              "Name":"Text_t",
              "Type":"{uint8[] | uint16[]}"
         },
          {
              "Name":"Language_t",
"Type":"uint8[]"
         }
    ],
"Ports":[
         {
              "Name":"InputSelection",
"Direction":"InputOutput",
"RecordType":"InputSelection_t",
              "Technology":"Software",
"Protocol":"",
              "IsRemote":false
         },
          {
              "Name":"RequestedLanguage",
"Direction":"InputOutput",
"RecordType":"uint8[5] Language_t",
"Technology":"Software",
"Protocol":"",
              "IsRemote":false
         },
          {
              "Name":"InputText",
"Direction":"InputOutput",
"RecordType":"Text_t",
              "Technology":"Software",
"Protocol":"",
              "IsRemote":false
         },
              "Name":"InputSpeech1",
              "Name":"InputSpeech1",
"Direction":"InputOutput",
"RecordType":"Speech_t",
"Technology":"Software",
"Protocol":"",
"IsRemote":false
         },
          {
               "Name":"InputSpeech2",
              "Direction":"InputOutput",
```

```
"RecordType":"Speech_t",
          "Technology":"Software",
"Protocol":"",
           "IsRemote":false
     },
     {
           "Name":"OutputText1",
          "Direction":"OutputText1,
"RecordType":"Text_t",
"Technology":"Software",
"Protocol":"",
           "IsRemote":false
     },
     {
           "Name":"OutputText2",
          "Direction":"OutputText2 ,
"RecordType":"Text_t",
"Technology":"Software",
"Protocol":"",
           "IsRemote":false
     },
     {
           "Name":"OutputTextN",
          "Direction":"OutputTextN,
"RecordType":"Text_t",
"Technology":"Software",
"Protocol":"",
           "IsRemote":false
     },
{
           "Name":"InterpretedSpeech1",
          "Direction":"OutputInput",
"RecordType":"Speech_t",
"Technology":"Software",
"Protocol":"",
           "IsRemote":false
     },
     {
          "Name":"InterpretedSpeech2",
"Direction":"OutputInput",
"RecordType":"Speech_t",
"Technology":"Software",
"Protocol":"",
"
           "IsRemote":false
     },
     {
           "Name":"InterpretedSpeechN",
          "Direction":"OutputInput",
"RecordType":"Speech_t",
"Technology":"Software",
"Protocol":"",
           "IsRemote":false
     }
],
"SubAIMs":[
     {
           "Name": "SpeechRecogniton",
           "Identifier":{
                "ImplementerID":"/* String assigned by IIDRA */",
"Specification":{
                      "Standard": "MPAI-MMC",
                     "AIW": "MMC-MST",
"AIM": "SpeechRecognition",
"Version": "1"
                }
          }
     },
     {
           "Name":"Translation",
           "Identifier":{
                "ImplementerID":"/* String assigned by IIDRA */",
"Specification":{
                     "Standard":"MPAI-MMC",
"AIW":"MMC-MST",
```

```
"AIM": "Translation",
                  "Version":"1"
             }
         }
    },
{
         "Name": "SpeechFeatureExtraction",
         "Identifier":{
              "ImplementerID":"/* String assigned by IIDRA */",
"Specification":{
                  "Standard":"MPAI-MMC",
"AIW":"MMC-MST",
"AIM":"SpeechFeatureExtraction",
"Version":"1"
             }
         }
    },
     {
         "Name":"SpeechSynthesis",
         "Identifier":{
              "ImplementerID":"/* String assigned by IIDRA */",
"Specification":{
                  "Standard":"MPAI-MMC",
"AIW":"MMC-MST",
"AIM":"SpeechSynthesis",
"Version":"1"
             }
         }
    }
],
"Topology":[
     {
         "Output":{
              "AIMName":""
              "PortName": "RequestedLanguage"
         },
"Input":{
             "AIMName":"Translation",
"PortName":"RequestedLanguage"
         }
    },
     {
         "Output":{
             "AIMName":"",
"PortName":"InputText"
         },
"Input":{
              "AIMName":"Translation",
"PortName":"InputText "
         }
     },
     {
         "Output":{
              "AIMName":"",
"PortName":"InputSpeech1"
         },
"Input":{
             "AIMName":"SpeechRecognition",
"PortName":"InputSpeech1"
         }
    },
{
         "Output":{
             "AIMName":"",
"PortName":"InputSpeech2"
         },
"Input":{
             "AIMName":"SpeechFeatureExtraction",
"PortName":"InputSpeech2"
         }
    },
     {
         "Output":{
              "AIMName":"SpeechSynthesis",
```

```
"PortName":"InterpretedSpeech1"
    },
"Input":{
"\\_MNa
          "AIMName":"",
          "PortName":"InterpretedSpeech1"
     }
},
{
     "Output":{
          "AIMName":"SpeechSynthesis",
"PortName":"InterpretedSpeech2"
    },
"Input":{
"↑™Nar
          "AIMName":"",
"PortName":"InterpretedSpeech2"
     }
},
{
     "Output":{
    "AIMName":"SpeechSynthesis",
    "PortName":"InterpretedSpeechN"
     },
"Input":{
"MNa
           "AIMName":"",
          "PortName":"InterpretedSpeechN"
     }
},
{
     "Output":{
          "AIMName":"SpeechFeatureExtraction",
"PortName":"SpeechFeatures"
    },
"Input":{
"AIMName":"SpeechSynthesis",
"PortName":"SpeechFeatures"
},
{
     "Output":{
          "AIMName":"SpeechRecognition",
"PortName":"RecognizedText"
    },
"Input":{
"AIMName":"Translation",
"PortName":"RecognizedText"
},
{
     "Output":{
          "AIMName":"Translation",
"PortName":"TranslatedText1"
     },
"Input":{
          "AIMName":"SpeechSynthesis",
"PortName":"TranslatedText1"
     }
},
{
     "Output":{
"AIMName":"Translation",
"PortName":"TranslatedText2"
    },
"Input":{
"''<sup>MNa</sup>
          "AIMName":"SpeechSynthesis",
"PortName":"TranslatedText2"
     }
},
{
     "Output":{
          "AIMName":"Translation",
"PortName":"TranslatedTextN"
     },
"Input":{
"MNa
           "AIMName":"SpeechSynthesis",
```

```
"PortName": "TranslatedTextN"
        }
    },
{
        "Output":{
            "AIMName":"Translation",
"PortName":"OutputText1"
        },
"Input":{
            "AIMName":""
            "PortName":"OutputText1"
        }
    },
    {
        "Output":{
            "AIMName": "Translation"
            "PortName":"OutputText2"
        },
"Input":{
    TMNar
            "AIMName":"",
"PortName":"OutputText2"
        }
    },
    {
        "Output":{
            "AIMName":"Translation",
"PortName":"OutputTextN"
        },
"Input":{
            "AIMName":""
            "PortName":"OutputTextN"
        }
    }
],
"Implementations":[
],
"ResourcePolicies":[
],
"Documentation":[
    {
        "Type":"tutorial",
"URI":"https://mpai.community/standards/mpai-mmc/"
    }
]
```

}

AIM Metadata can be found at:

```
SpeechRecognition: https://schemas.mpai.community/MMC/V2.0/CPS/SpeechRecognition.json
Translation: https://schemas.mpai.community/MMC/V2.0/UST/Translation.json
SpeechDescription: https://schemas.mpai.community/MMC/V2.0/PSE/SpeechDescription.json
SpeechSynthesis: https://schemas.mpai.community/PAF/V1.0/PSD/SpeechSynthesis.json
```

10 Metadata for MMC-PSE

10.1 Composite AIM Metadata

```
{
    "Identifier":{
        "InplementerID":"/* String assigned by IIDRA */",
        "Specification":{
            "Name":"MPAI-MMC",
            "AIW":"",
            "AIW":"PersonalStatusExtraction",
            "Version":"2"
      },
```

```
"Description":"This AIM implements Personal Status Extraction function.",
"Types":[
    {
         "Name":"InputTextSelection_t",
         "Type":"Text_t | TextDescriptors_t"
    },
    {
         "Name":"Text_t",
"Type":"uint8[] | uint16[]"
    },
    {
        "Name":"TextDescriptors_t",
"Type":"uint8[]"
    },
{
         "Name":"InputSpeechSelection_t",
         "Type":"Text_t | SpeechDescriptors_t"
    },
{
         "Name":"Speech_t",
"Type":"uint16[]"
    },
{
         "Name": "SpeechDescriptors_t",
         "Type":"uint8[]"
    },
    {
        "Name":"InputFaceSelection_t",
"Type":"FaceObject_t | FaceDescriptors_t"
    },
{
         "Name":"FaceObject_t",
         "Type":"uint24[]"
    },
    {
         "Name":"FaceDescriptors_t",
"Type":"uint8[]"
    },
    {
         "Name":"InputBodySelection_t",
         "Type":"BodyObject_t | GestureDescriptors_t"
    },
{
         "Name":"BodyObject_t",
         "Type":"uint[]
    },
    {
         "Name":"GestureDescriptors_t",
"Type":"uint8[]"
    },
{
         "Name":"PersonalStatus_t",
"Type":"uint8[]"
    }
],
"Ports":[
    {
        "Name":"InputTextSelection",
"Direction":"InputOutput",
"RecordType":"Selection_t",
"Technology":"Software",
"Protocol":"",
         "IsRemote":false
    },
{
         "Name":"TextObject",
        "Direction":"InputOutput",
"RecordType":"Text_t",
"Technology":"Software",
"Protocol":"",
         "IsRemote":false
    },
{
         "Name":"TextDescriptors",
```

```
"Direction":"InputOutput",
     "RecordType":"TextDescriptors_t",
"Technology":"Software",
"Protocol":"",
      "IsRemote":false
},
{
     "Name":"InputSpeechSelection",
"Direction":"InputOutput",
"RecordType":"Selection_t",
     "Technology": "Software",
"Protocol":"",
      "IsRemote":false
},
{
      "Name":"SpeechObject",
     "Name":"SpeechObject",
"Direction":"InputOutput",
"RecordType":"Speech_t",
"Technology":"Software",
"Protocol":"",
"IsRemote":false
},
{
      "Name": "SpeechDescriptors",
     "Direction": "InputOutput",
"RecordType": "SpeechDescriptors_t",
     "Technology": "Software",
"Protocol":"",
      "IsRemote":false
},
{
      "Name":"InputFaceSelection",
     "Direction":"InputOutput",
"RecordType":"Selection_t",
"Technology":"Software",
"Protocol":"",
      "IsRemote":false
},
{
      "Name":"FaceObject",
     "Direction":"InputOutput",
"RecordType":"FaceObject_t",
"Technology":"Software",
"Protocol":"",
      "IsRemote":false
},
{
     "Name":"FaceDescriptors",
"Direction":"InputOutput",
"RecordType":"FaceDescriptors_t",
"Technology":"Software",
"Protocol":"",
      "IsRemote":false
},
{
      "Name": "InputBodySelection",
     "Direction":"InputBodySelection
"Direction":"InputOutput",
"RecordType":"Selection_t",
"Technology":"Software",
"Protocol":"",
      "IsRemote":false
},
{
      "Name":"BodyObject",
     "Direction":"InputOutput",
"RecordType":"BodyObject_t",
"Technology":"Software",
"Protocol":"",
      "IsRemote":false
},
{
      "Name":"GestureDescriptors",
      "Direction": "InputOutput",
"RecordType": "BodyDescriptors_t",
```

```
"Technology":"Software",
"Protocol":"",
"IsRemote":false
    },
    {
        "Name":"PersonalStatus",
        "Direction":"OutputInput",
"RecordType":"PersonalStatus_t",
"Technology":"Software",
"Protocol":"",
        "IsRemote":false
    }
],
"SubAIMs":[
    {
        "Name": "TextDescription",
        "Identifier":{
            "ImplementerID":"/* String assigned by IIDRA */",
"Specification":{
                 "Standard":"MPAI-MMC",
                "AIW":"",
"AIM":"TextDescription",
                "Version":"2"
            }
        }
    },
    {
        "Name": "SpeechDescription",
        "Identifier":{
            "ImplementerID":"/* String assigned by IIDRA */",
"Specification":{
"Standard":"MPAI-MMC",
                "AIW":"",
"AIM":"SpeechDescription",
                "Version":"2"
            }
        }
    },
{
        "Name":"FaceDescription",
        "Identifier":{
            "ImplementerID":"/* String assigned by IIDRA */",
"Specification":{
"Standard":"MPAI-MMC",
                "AIW":""
                "AIM":"FaceDescription",
                "Version":"2"
            }
        }
    },
{
        "Name":"GestureDescription",
        "Identifier":{
            "ImplementerID":"/* String assigned by IIDRA */",
"Specification":{
                "Standard": "MPAI-MMC",
                "AIW":"",
"AIM":"GestureDescription",
                "Version":"2"
            }
        }
   <u>}</u>,
    {
        "Name":"PSTextInterpretatiom",
        "Identifier":{
            "ImplementerID":"/* String assigned by IIDRA */",
            "Specification":{
                "Standard": "MPAI-MMC",
                "AIW":"",
"AIM":"PSTextInterpretatiom",
                "Version":"2"
            }
        }
    },
```

```
{
        "Name":"PSSpeechInterpretatiom",
"Identifier":{
            "ImplementerID":"/* String assigned by IIDRA */",
            "Specification":{
                "Standard":"MPAI-MMC",
               "AIW":"",
"AIM":"PSSpeechInterpretatiom",
"Version":"2"
           }
        }
    },
    {
        "Name":"PSFaceInterpretatiom",
        "Identifier":{
           "ImplementerID":"/* String assigned by IIDRA */",
"Specification":{
"Standard":"MPAI-MMC",
               "AIW":"",
"AIM":"PSFaceInterpretatiom",
                "Version":"2"
           }
        }
    },
{
        "Name": "PSGestureInterpretatiom",
        "Identifier":{
            "ImplementerID":"/* String assigned by IIDRA */",
"Specification":{
                "Standard": "MPAI-MMC",
               "AIW":"",
"AIM":"PSGestureInterpretatiom",
                "Version":"2"
           }
       }
    },
{
        "Name": "PersonalStatusCombination",
        "Identifier":{
            "ImplementerID":"/* String assigned by IIDRA */",
"Specification":{
                "Standard": "MPAI-MMC",
               "AIW":"",
"AIM":"PersonalStatusCombination",
                "Version":"2"
           }
        }
    }
],
"Topology":[
{
    "Output":{
        "AIMName":"".
        "PortName":"InputTextSelection"
    },
"Input":{
        "AIMName":"TextDescription",
"PortName":"InputTextSelection"
    }
},
{
    "Output":{
        "AIMName":"",
"PortName":"TextObject"
   },
"Input":{
"``MNa
        "AIMName":"TextDescription",
"PortName":"TextObject"
    }
},
{
    "Output":{
        "AIMName":""
        "PortName":"InputSpeechSelection"
```

```
},
"Input":{
    "AIMName":"SpeechDescription",
    "PortName":"InputSpeechSelection"
},
{
      "Output":{
"AIMName":"",
"PortName":"SpeechObject"
     },
"Input":{
           "AIMName":"SpeechDescription",
"PortName":"SpeechObject"
      }
},
{
      "Output":{
           "AIMName":"",
"PortName":"InputFaceSelection"
     },
"Input":{
"AIMName":"FaceDescription",
"PortName":"InputFaceSelection"
},
{
     "Output":{
"AIMName":"",
"PortName":"FaceObject"
     },
"Input":{
    TMNar
           "AIMName":"FaceDescription",
"PortName":"FaceObject"
      }
},
{
      "Output":{
           "AIMName":"",
"PortName":"InputBodySelection"
     },
"Input":{
"AIMName":"BodyDescription",
"PortName":"InputBodySelection"
},
{
     "Output":{
"AIMName":"",
"PortName":"BodyObject"
     },
"Input":{
"AIMName":"BodyDescription",
"PortName":"BodyObject"
},
{
      "Output":{
    "AIMName":"TextDescription",
    "PortName":"TextDescriptors"
     },
"Input":{
           "AIMName":"PSTextInterpretation",
"PortName":"TextDescriptors"
      }
},
{
      "Output":{
"AIMName":"",
"PortName":" TextDescriptors"
     },
"Input":{
"``™Na
           "AIMName":"PSTextInterpretation",
"PortName":"TextDescriptors"
```

```
}
},
{
      "Output":{
           "AIMName":"SpeechDescription",
"PortName":"SpeechDescriptors"
     },
"Input":{
    "AIMName":"PSSpeechInterpretation",
    "PortName":"SpeechDescriptors"
},
{
      "Output":{
           "AIMName":"",
"PortName":"SpeechDescriptors"
     },
"Input":{
"``™Na
           "AIMName":"PSSpeechInterpretation",
"PortName":"SpeechDescriptors"
     }
},
{
      "Output":{
           "AIMName":"FaceDescription",
"PortName":"FaceDescriptors"
     },
"Input":{
           "AIMName":"PSFaceInterpretation",
"PortName":"FaceDescriptors"
     }
},
{
     "Output":{
"AIMName":"",
"PortName":"FaceDescriptors"
     },
"Input":{
™Nar
           "AIMName":"PSFaceInterpretation",
"PortName":"FaceDescriptors"
     }
},
{
      "Output":{
           "AIMName":"GestureDescription",
"PortName":"GestureDescriptors"
     },
"Input":{
    "AIMName":"PSSpeechInterpretation",
    "PortName":"GestureDescriptors"
},
{
      "Output":{
           "AIMName":"",
"PortName":"GestureDescriptors"
     },
"Input":{
<sup>TMNa</sup>
           "AIMName":"PSGestureInterpretation",
"PortName":"GestureDescriptors"
     }
},
{
      "Output":{
           "AIMName":"PSTextInterpretation",
"PortName":"PSText"
     },
"Input":{
<sup>TMNai</sup>
           "AIMName":"PersonalStatusCombination",
"PortName":"PSText"
     }
},
{
      "Output":{
```

```
"AIMName": "PSTSpeechInterpretation",
               "PortName": "PSSpeech"
           },
"Input":{
               "AIMName":"PersonalStatusCombination",
"PortName":"PSSpeech "
           }
       },
        {
           "Output":{
               "AIMName":"PSFaceInterpretation",
"PortName":"PSFace"
           },
"Input":{
               "AIMName":"PersonalStatusCombination",
"PortName":"PSFace"
           }
       },
{
           "Output":{
               "AIMName":"PSGestureInterpretation",
"PortName":"PSGesture"
           },
"Input":{
               "AIMName":"PersonalStatusCombination",
"PortName":"PSGesture"
           }
       },
       {
           "Output":{
                "AIMName": "PersonalStatusCombination",
               "PortName": "PersonalStatus"
           },
"Input":{
                "AIMName":""
               "PortName": "PersonalStatus"
           }
       }
       ],
"Implementations":[
       ],
"Documentation":[
           {
               "Type":"Tutorial",
               "URI": "https://mpai.community/standards/mpai-mmc/"
           }
       ]
   }
}
```

Basic AIM Metadata can be found at:

```
TextDescription: https://schemas.mpai.community/MMC/V2.0/PSE/TextDescription.json
SpeechDescription: https://schemas.mpai.community/MMC/V2.0/PSE/SpeechDescription.json
FaceDescription: https://schemas.mpai.community/MMC/V2.0/PSE/FaceDescription.json
BodyDescription: https://schemas.mpai.community/MMC/V2.0/PSE/PSTextInterpretation.json
PSTextInterpretation: https://schemas.mpai.community/MMC/V2.0/PSE/PSTextInterpretation.json
PSSpeechInterpretation: https://schemas.mpai.community/MMC/V2.0/PSE/PSSpeechInterpretation.json
PSFaceInterpretation: https://schemas.mpai.community/MMC/V2.0/PSE/PSSpeechInterpretation.json
PSGestureInterpretation: https://schemas.mpai.community/MMC/V2.0/PSE/PSGestureInterpretation.json
PSPersonalStatusCombination: https://schemas.mpai.community/MMC/V2.0/PSE/PSGestureInterpretation.json
tion.json
```